

#### Some impacts of advanced fuel cycle options on waste management and long term disposal safety

Bernd Grambow

#### ► To cite this version:

Bernd Grambow. Some impacts of advanced fuel cycle options on waste management and long term disposal safety. Merits and Viability of Different Nuclear Fuel Cycles and Technology Options and the Waste Aspects of Advanced Nuclear Reactors, Jun 2021, New York, United States. in2p3-03404764

#### HAL Id: in2p3-03404764 https://in2p3.hal.science/in2p3-03404764v1

Submitted on 26 Oct 2021

**HAL** is a multi-disciplinary open access archive for the deposit and dissemination of scientific research documents, whether they are published or not. The documents may come from teaching and research institutions in France or abroad, or from public or private research centers. L'archive ouverte pluridisciplinaire **HAL**, est destinée au dépôt et à la diffusion de documents scientifiques de niveau recherche, publiés ou non, émanant des établissements d'enseignement et de recherche français ou étrangers, des laboratoires publics ou privés.



## Some impacts of advanced fuel cycle options on waste management and long term disposal safety

#### B. Grambow

SUBATECH (IMT Atlantique, CNRS-IN2P3, University of Nantes)

4 rue Alfred Kastler, 44307 Nantes, France, grambow@subatech.in2p3.fr

June 7, 2021

Presentation to the National Academies of Sciences, Engineering, and Medicine

Study of the "Merits and Viability of Different Nuclear Fuel Cycles and

Technology Options and the Waste Aspects of Advanced Nuclear Reactors"

# Potential positive effects of advanced fuel cycle options on the waste disposal

- Reduction in the radionuclide inventory in the final waste caused by recovery and re-use of fissile isotopes or even by change of burnup
- Reduction in the radiotoxicity of the waste
- Reduction in the volume of waste
- Reduction in the thermal power of the waste
- Increase in the durability of the waste form (HTR)

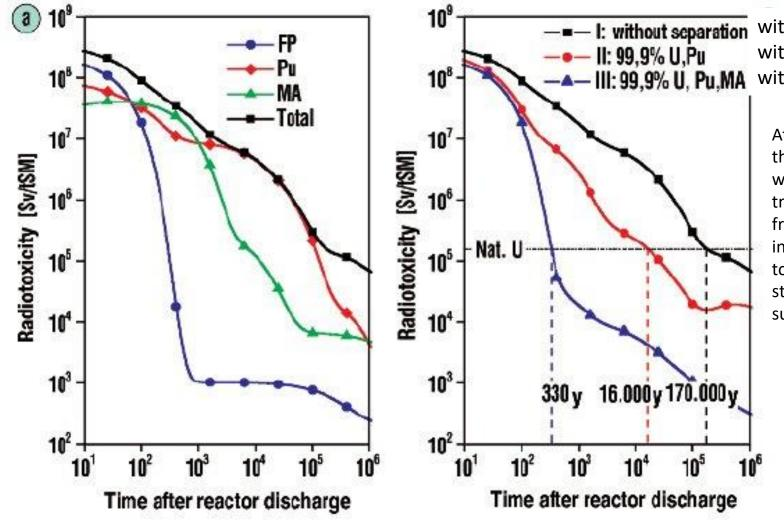
## Safety indicators for radioactive waste I

- Radiotoxicity inventory
- Radiotoxicity isolation
- Mobile fraction of radionuclide inventory
- Maximum end-point dose
- Comparison of released concentrations to natural ones: U, Ra...

## Safety indicators II

- Radiotoxicity
  - Independent on barrier function and exposure scenario
  - No quantification of risk (potential dose)
  - In consequence : valid as indicator only for overall inventory: Sum of toxicity of waste and of inventories remaining in surface installations, meaningless only for waste
- Radiotoxicity isolation of many RN until decay
  - Geochemical and hydraulic barrier functions
- Mobile fraction of radiotoxicity
  - Migration to the accessible environment
  - Dose by coupling to exposure scenario

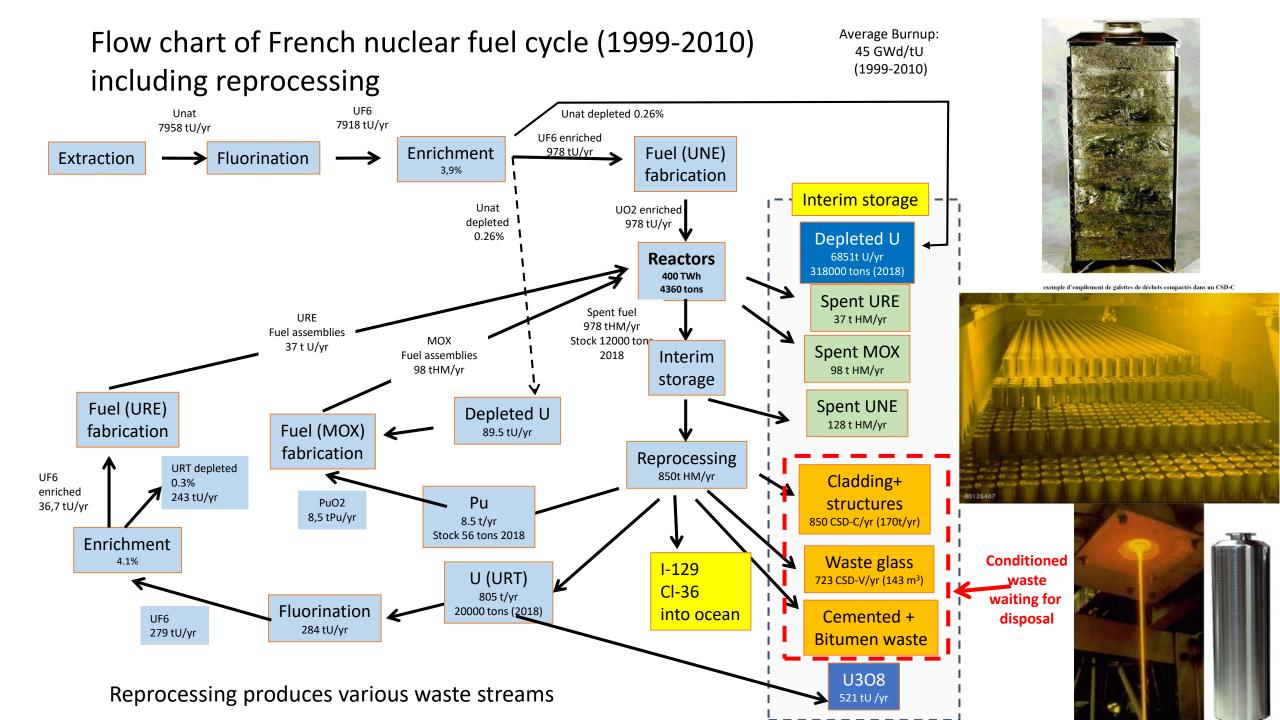
### Radiotoxicity evolution of 1 ton PWR fuel



Limits of ingestion in Europe: 10<sup>-3</sup> Sv/yr

without reprocessing with reprocessing with transmutation Attention: this is only the toxicity of the waste. In case of transmutation a larger fraction of toxicity inventories compared to the current cycle stays with facilities at surface

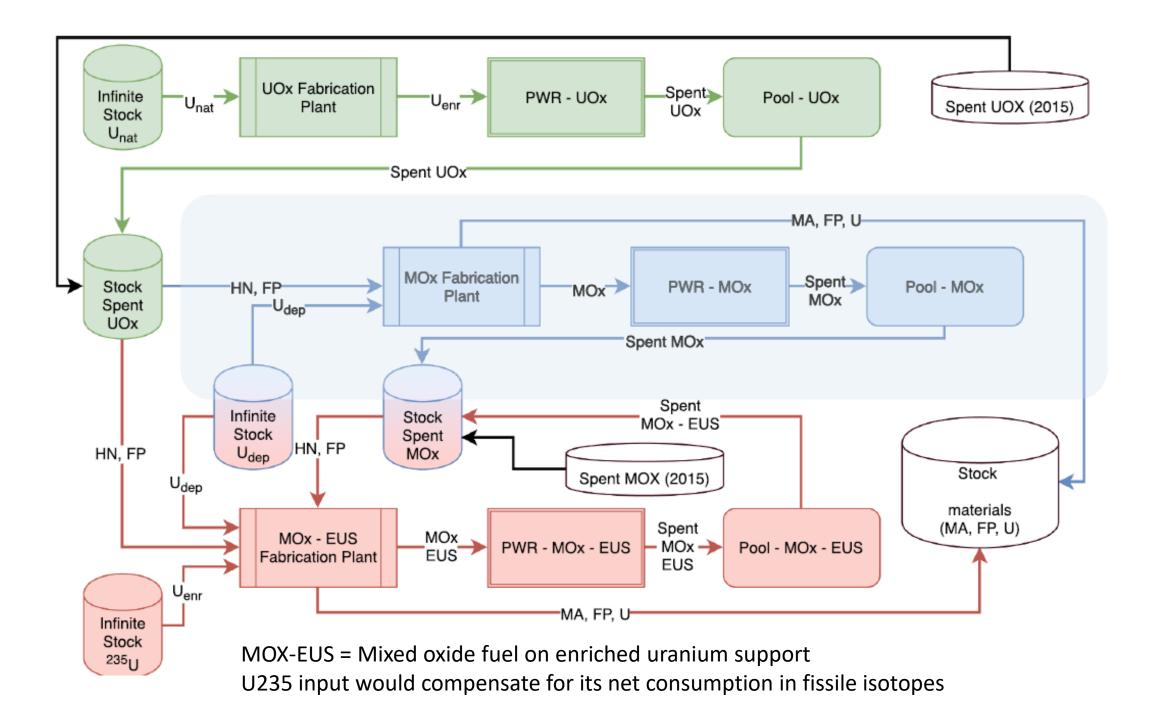
> Hartwig Freiesleben (2013) The European Physical Journal Conferences 54:01006-DOI:0.1051/epjconf/20 135401006,



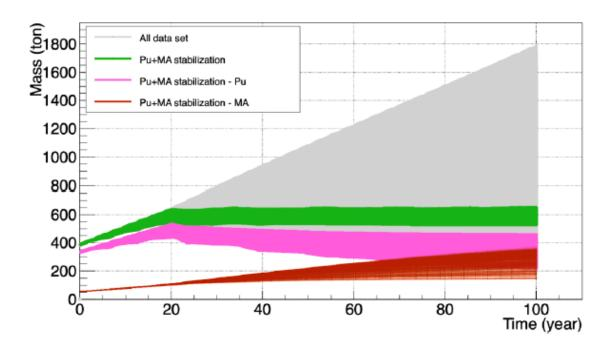
## Assessment of plutonium inventory management in the French nuclear fleet with the fuel cycle simulator CLASS

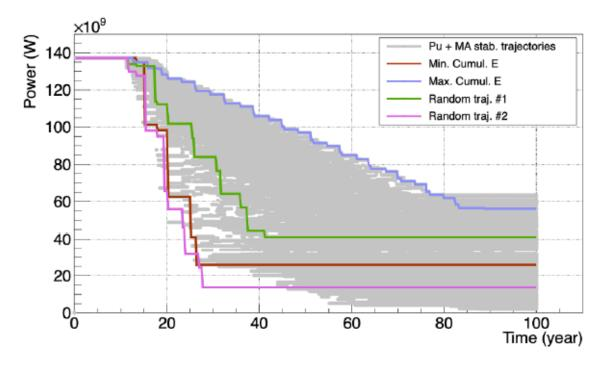
(recent article by Courtin, Thiollière et al., SUBATECH) https://doi.org/10.1016/j.nucengdes.2020.111042

- Current French policy:
  - Pu is a resource that is used to operate PWR and that may be used later to load SFR.
  - In 2015, 22 PWRs 900 are loaded with around 30% of MOX fuel
  - Ultimate waste would be Minor Actinides (MA) and Fission Products (FP)
- However, the ASTRID French SFR project to demonstrate the feasibility of the Pu multi-recycling in a fast spectrum was abandoned by CEA.
  - SFR will not become economically viable in the next decades
  - Need to avoid pile-up of MOX fuel, containing low grade Pu that cannot be transformed in new MOX
- Alternatives for Pu management: Pu multi-recycling in PWR
  - Pu can be stabilized within 30% of PWR using multi-reprocessed plutonium in MOX (8-13% Pu) on enriched uranium (1-4%) fuel, the rest being composed of PWR loaded with UOX.
  - Transuranic (Pu+MA) stabilization involves Pu incineration. Around 50% of PWR using multireprocessed Pu is required and the nuclear power has to decrease.



#### Stabilization of Pu and MA inventories





**Fig. 14.** Total transuranic mass evolution in the fleet (gray lines). The green lines represent the sum of plutonium and minor actinides masses for trajectories obtained by stabilization criteria. Purple lines are plutonium mass evolution and red lines are minor actinides mass evolution after the application of the same criteria.

Fig. 15. Thermal power evolution for the FiFo data set obtained from the application of plutonium stabilization criteria. Gray lines represent the whole data set. The red line (resp. blue line) is the trajectory that involves the smallest (resp. highest) value of  $\Delta E_{th}$ . Two random examples (green and pink lines) have been added.

 $P_0 = 137.13$ GWth (total installed thermal power 188.11GWth, load factor of 0.729) Fuel fabrication 2 years, Pu separation 100%. Reactor  $k_{threshold}$  1.037 with 4 fuel loadings. The MOX fraction, the BU and the MOX spent fuel cooling time are respectively 10%, 45 GWd/t and 8 years.

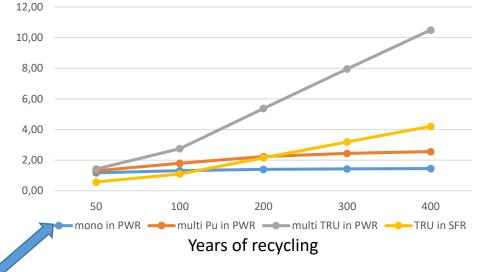
### Challenge of fuel cycle options: toxicity reduction

Example: French reactor fleet

	influenced							
reactors	by burnup	PWR	(400 TWh) SFR					
	by surrap	mono						
fuel cycle concept	open cycle	reprocessing		multi reprocessing				
		MOX	only of Pu	of all TRU	of all TRU			
	permane	permanent inventory (tons) in surface installations (reactors, processing)						
Pu	35	150	220	300	800			
Np	2,4	6	5,3	13	4			
Am	1	4	14	34	32	9-9		
Cm	0,5	2	7,2	47	8	00		
		mass of TRU in final waste (kg/yr)						
Pu	10500	7000	17	23	57	۷°5		
Np	740	760	660	1	0,3	EAI		
Am	290	740	1800	2,6	2,5	S CI		
Cm	150	370	900	3,6	0,6	Ē		
	1 4 14 34 32   0,5 2 7,2 47 8   mass of TRU in final waste (kg/yr)   10500 7000 17 23 57   740 760 660 1 0,3   290 740 1800 2,6 2,5   150 370 900 3,6 0,6   gain in reducing waste radiotoxicity compared to open cycle   1 1,2 3 390 210   1 1,5 3 350 150 150							
1000 yr	1	1,2	3	390	210	nrce		
10000 yr	1	1,5	3	350	150	so		
		total inventory (tons) after 100 yr						
Pu	1085	850	221,7	302,3	805,7			
Np	76,4	82	71,3	13,1	4,03			
Am	30	78	194	34,26	32,25			
Cm	15,5	39	97,2	47,36	8,06			
	gain reducing	total radiotoxic	ity accumulated	over 200 yr compai	red to open cycle			
1000 yr	1	1,05	1,79	3,07	1,54			
10000 yr	1	1,31	1,79	2,75	1,10			
	indiv. c	indiv. dose mSv/yr for 63 GWe installed (conversion UNSCAER 2016),						
surface installations	8,19E-02	1,20E-01	1,29E-01	1,29E-01	1,29E-01			
deterministic		0.1 -1 Myr France (Andra Dossier 2005) / Switzerland (P. Zuidima)						
disposal (maximum dos	e) 1E-5	1E-9 to 1E-5 similar to mono reprocessing						

#### Radiotoxicity

Factor of reduction of remaining total radiotoxicity (surface installations and cumulated waste) after 10000 yr as a function of fuel recycling option and recycling time compared to open cycle=1



#### Radiological risk

Likely a negative (but weak) overall impact as the number of surface installations increases and the contribution of disposal risk to overall risk remains negligible:

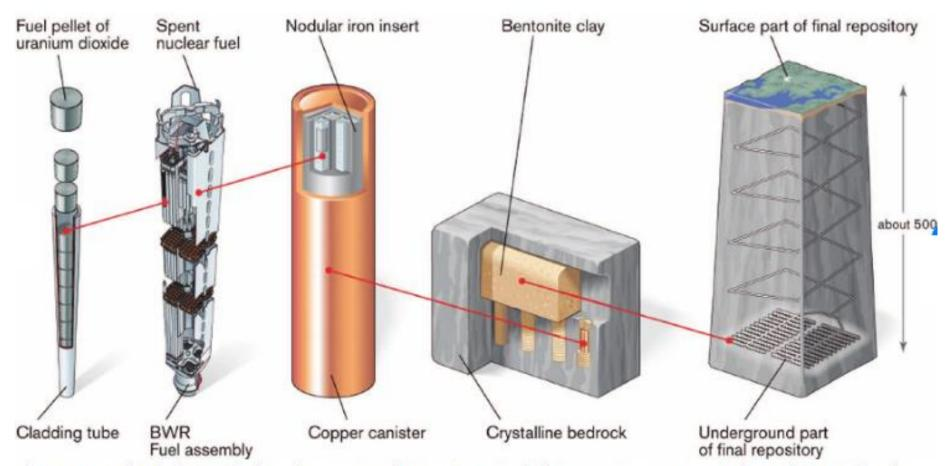
Geological disposal is a radioprotection measure: it reduces overall radiological risk

## Reflections on multi-reprocessing

- 1) The multi-reprocessing will allow stabilizing the inventories of Pu in the surface installations (reactors + reprocessing...) at a rather high level (about 10 times more of TRU in the cycle than today) and one can produce a HLW, containing no Pu and only MA+FP (in reality the separation is not 100% but 99.8% for Pu)
- 2) However, the total toxicity of the sum of the accumulated waste and the permanent inventories in the reactors and other fuel cycle installations decrease over 100 yr at maximum by a factor of 3.
- 3) This is very little, considering that the radiological risk of exposure is not proportional to this small reduction and may actually increase due to the increased number of surface installations.
- 4) In France the orientation is to integrate the fuel cycle in the increase of more renewable energies. This will reduce the flux of nuclear fuels and increase the need to operate the fuel cycle very flexible. This need of flexibility must be integrated into multi-reprocessing schemes.

## Alternative for example: the Swedish concept KBS 3 for direct disposal of spent nuclear fuel without reprocessing

IFrom: P. Selline et al. clays and Clay Minerals 61(6):477-498 · March 2014



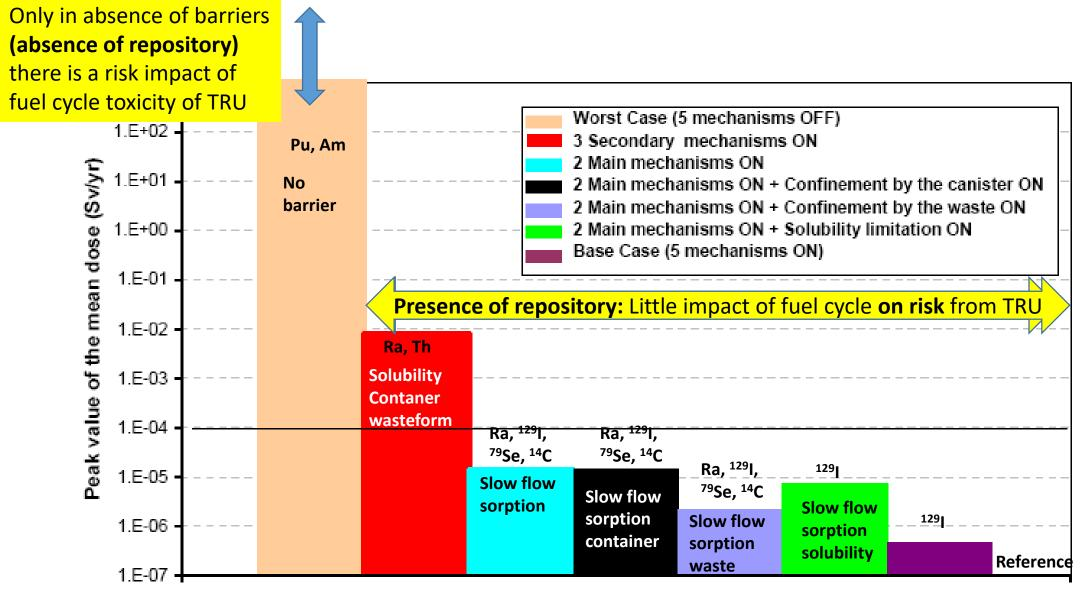
The KBS-3 method. The method involves encapsulating the spent fuel in copper canisters which are then emplaced, surrounded by a buffer of bentonite clay, in deposition holes in a tunnel system at a depth of 400 Å 700 m in the bedrock (SKB, 2011, reproduced with permission). BWR: boiling water reactor.

## Impact of radionuclide inventories on disposal risk

- In the absence of human intrusion that directly might expose waste to humans, the long-term risk of the disposal system is not governed by the inventory of the most toxic nuclides but a complex interplay of toxicity and mobility
  - In planned European repositories in reducing clay formations the long-term risk is dominated by the inventory of most mobile nuclides like <sup>129</sup>I, <sup>79</sup>Se and <sup>36</sup>Cl not by immobile Pu, governing toxicity.
    - Change of Pu inventory has no effect on disposal risk
    - Reprocessing and vitrification have a strong effect on risk as only 1% of the inventories of Cl36 and I129 are vitrified, the rest being released to the ocean, reducing risk by isotope dillution
  - In repositories in granite (Sweden, Finland) under reducing conditions, peak dose is governed by more mobile Ra226 rather than by low mobile Pu.
  - Dose estimates for the oxidizing repository in Yucca Mountain show dominant contributions to risk from Pu caused by higher mobility of Pu. But Pu release is governed by solubility constraints and sorption, so inventory reduction will have little or no effect on disposal risk

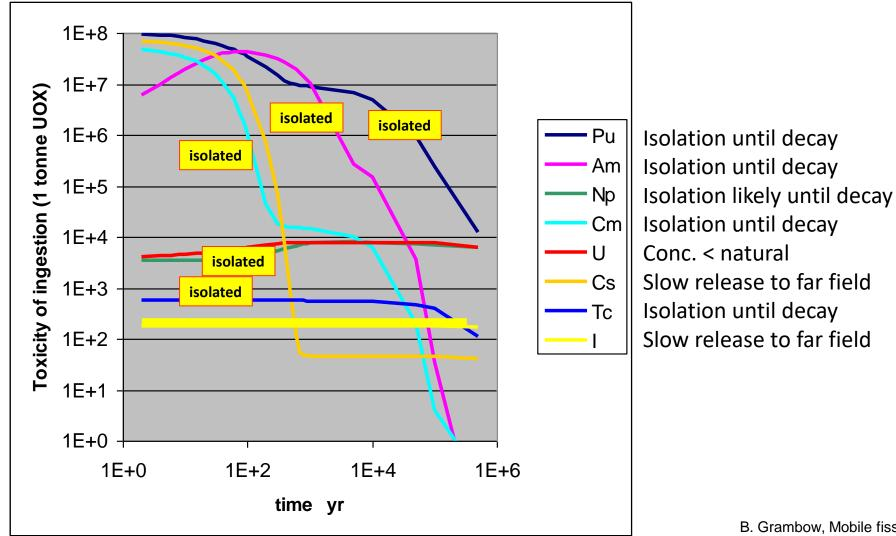
- Geological disposal as radioprotection measure assured by multiple natural and engineered barriers
- Sensitivity of analysis on the impact of the barriers in the near field
- example Granite:
- (Alonso et al. NFPRO ID No 5.1.5 2006)
  - Assess barrier functions by eliminating them:
    - Confinement by container
    - Confinement by waste matrix
    - Solubility limitation
    - Sorption on bentonite
    - Restricted water flow in rock zones disturbed by engineering works

## Role of combining geological and engineered barriers in reducing the exposure risk at given radiotoxicity inventory: example granite



Source of data: NF-PRO ID N 5.1.5 Alonso et al. 2006

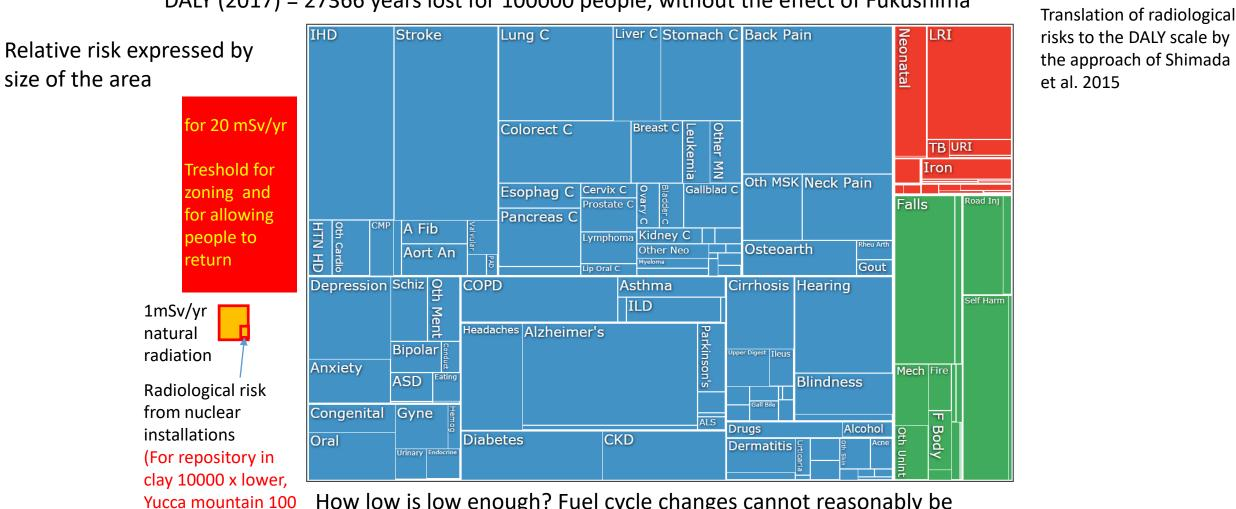
Near field isolation of radiotoxicity A key safety indicator: reducing conditions



B. Grambow, Mobile fission and activation products in nuclear waste disposal, Journal of Contaminant Hydrology, (2008) 102, 180-185 Radiological risks in perspective of all risks and causes of DALY (disability adjusted loss of life years): Japan 2017, all ages and sexes

x lower)



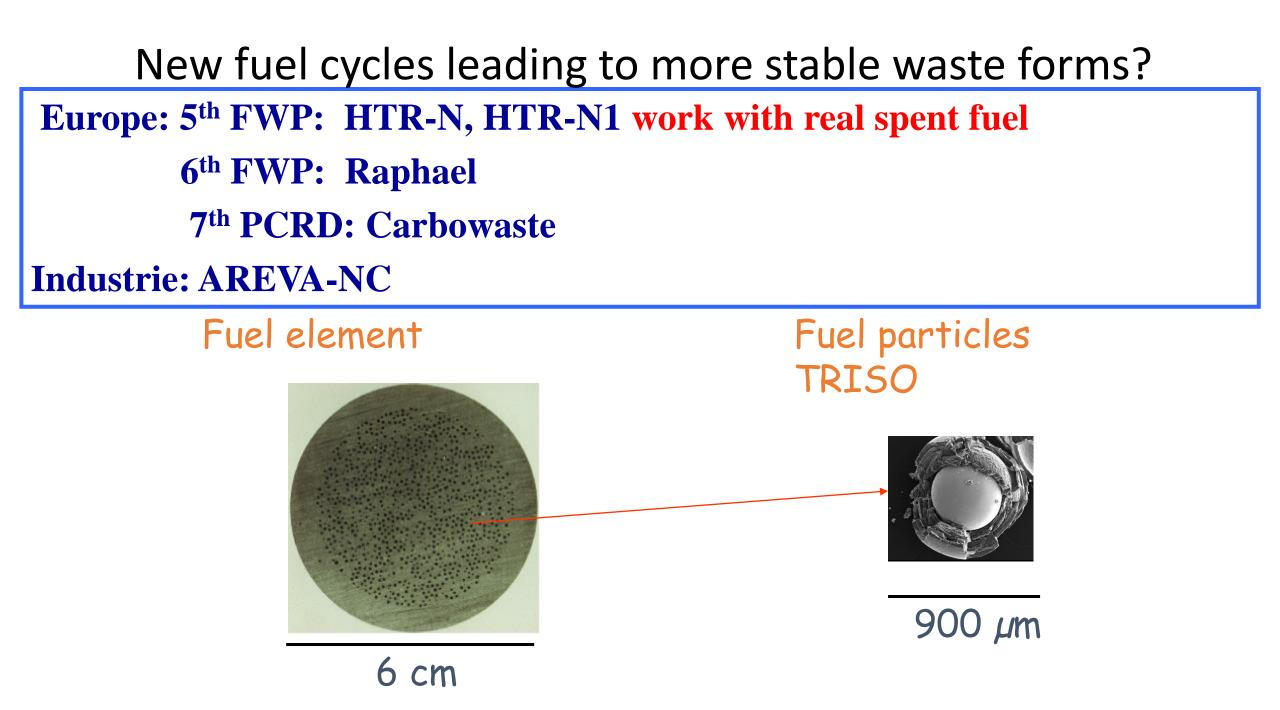


DALY (2017) = 27366 years lost for 100000 people, without the effect of Fukushima

O How low is low enough? Fuel cycle changes cannot reasonably be justified by gains in repository safety

# Only limited risk/impact reduction for inadvertent human intrusion IHI by fuel cycle changes


- IHI is sometimes used as selling argument for proposing fuel cycle changes, but....
- ICRP(2013)
  - While drilling into the facility, could lead to direct exposure of the intruder and nearby populations:
    - Best protection by reducing the possibility of such events, by location repository at great depth.
    - The employment of probabilities to future human behavior is unappropriated
    - ICRP relevant dose and risk constraints shall not be applied
- To the best of my knowledge, no safety organization worldwide has proposed transmutation of minor actinides to reduce the risk/consequences of IHI



## Despite stability of SiC chemical separation for


### reprocessing is possible

- Graphite intercalated compound (GIC) stage n, where H<sub>2</sub>SO<sub>4</sub> is intercalated between each graphene using HNO<sub>3</sub>/H<sub>2</sub>SO<sub>4</sub> mixtures
- Reaction in microwave /sono chemistry works as well
- Exfoliation (via degazation at 1000°C) leads to further increase of specific surface area (final product 3 m<sup>2</sup>/g)
- Improvement of process using H<sub>2</sub>O<sub>2</sub>/H<sub>2</sub>SO<sub>4</sub> : volume increase by factor 600, S= 30 m<sup>2</sup>/g
- The volume expansion leads to release of fuel particles

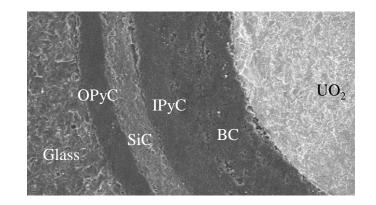


Embedding of coated particles in sintered glass

Sintered glass with OPyC



Sintered glass with pretreated particles

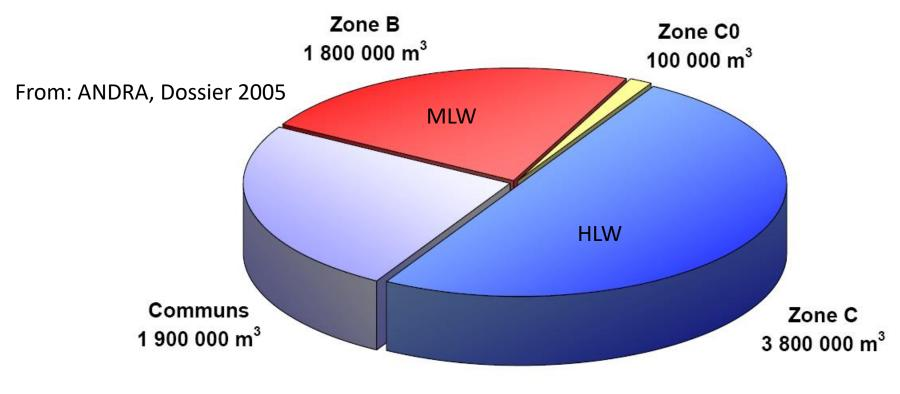


- Absence of OPyC oxidation
- Good OPyC/glass contact
- Good SiC glass contact for pretreated particles
- Glass can be replaced by molten SiC

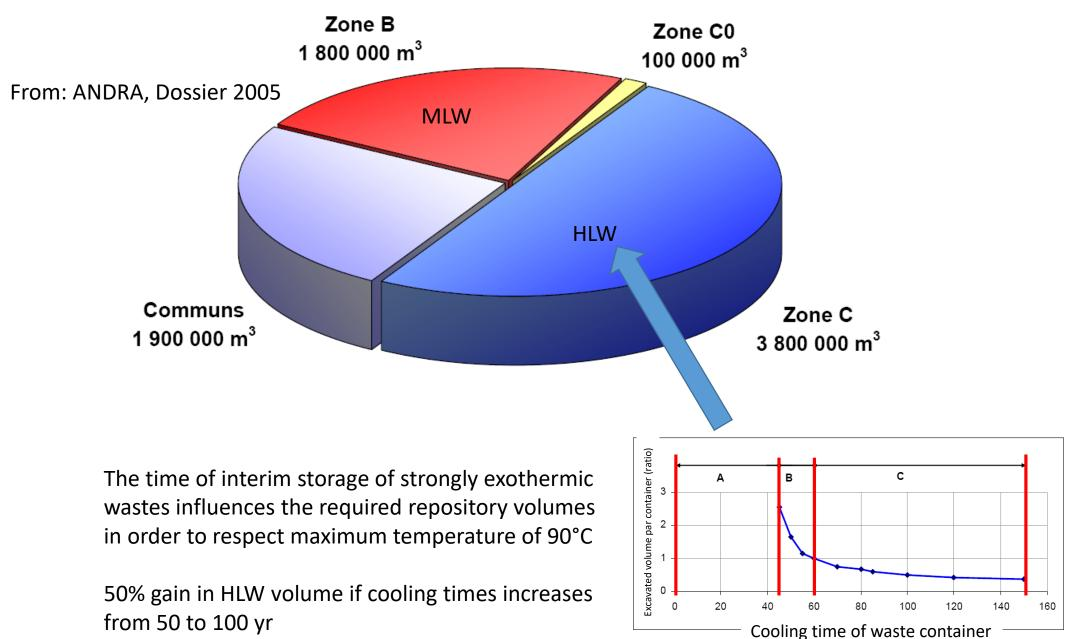
## Stability of (V)HTR waste

- Compared to direct disposal of HTR pebbles, large gain in repository volume by separating + confining coated particles
- Feasibility and effectiveness of confinement demonstrated for embedding particles in SiC and in glass
- High stability of fuel elements and confined coated particles expected for repository :
  - Early container failure:
    - scenario less relevant for conditioned particles then for "normal" spent fuel
  - The case of container failure after  $10^3$  to  $10^4$  yr
    - In graphite with SiC 6<sup>E</sup>4 to > 1 Myr life for UO<sub>2</sub> particles,  $10^4$  yr for UCO particles
    - The Instant release fraction may be blocked from release

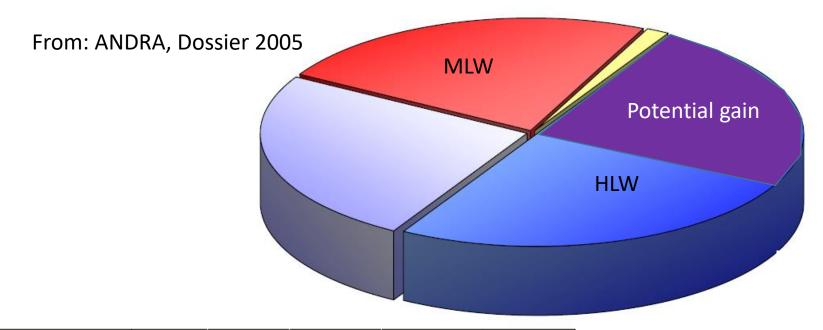
The disposal volumes foreseen in geological formations depend less on the waste volume and more on heat generation. Example France.



The disposal volumes foreseen in geological formations depend less on the waste volume and more on heat generation. Effect of cooling time



The disposal volumes foreseen in geological formations depend less on the waste volume and more on heat generation. Effect of fuel cycle.



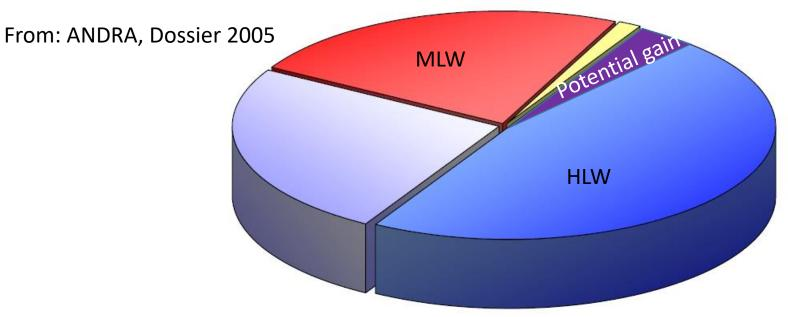
If alternative fuel cycles involve reprocessing, the space requirement is likely to be rather similar

- As reprocessing involves large volumes of secondary wastes, the zone MLW may actually increase
- For a cooling time of 60 yr the maximum gain in repository volume dedicated to HLW is 53%, in total repository volume 25%

reactors	PWR (400 TWh)			SFR		
		mono				
fuel cycle concept	open cycle	reprocessing	multi reprocessing			
		MOX	only of Pu	ofallTRU	ofallTRU	
	permanent inventory (tons) in surface installations (reactors, processing)					
Pu	35	150	220	300	800	
Np	2,4	6	5,3	13	4	
Am	1	4	14	34	32	
Cm	0,5	2	7,2	47	8	
	mass of TRU in final waste (kg/yr)					
Pu	10500	7000	17	23	57	
Np	740	760	660	1	0,3	
Am	290	740	1800	2,6	2,5	
Cm	150	370	900	3,6	0,6	

(calculation of heat production and associated repository volume reduction in comparison to an open cycle with an average burnup of 47,5 GWd/tHM)

The disposal volumes foreseen in geological formations depend less on the waste volume and more on heat generation. Considering as well end of life inventories remaining in reactors:



47,36

8,06

reactors		PWR (400 TWh)					
		mono					
fuel cycle concept	open cycle	reprocessing	multi reprocessing				
		MOX	only of Pu	ofallTRU	of all TRU		
	permanent inventory (tons) in surface installations (reactors, processing)						
Pu	35	150	220	300	800		
Np	2,4	6	5,3	13	4		
Am	1	4	14	34	32		
Cm .	0,5	2	7,2	47	8		
		total inventory (tons) after 100 yr					
Pu	1085	850	221,7	302,3	805,7		
Np	76,4	82	71.2	13,1	4,03		
Am	30	/8	194	34,26	32,25		

39

97,2

15,5

Cm

(calculation of heat production and associated repository volume reduction in comparison to an open cycle with an average burnup of 47,5 GWd/tHM)

- Looking at total inventory (waste+ installations) after 100 yr:
  - For a cooling time of 200 yr the maximum gain in HLW volume is 13%, in total repository volume it is 7%

## Conclusions

- Actual fuel cycle options including (or not) reprocessing, reduce resource consumption or increase energy output, but they likely offer no clear benefit for waste management and long term disposal risks
- Radiological risks stemming from waste in disposal locations is governed by mobility or radionuclides and not by toxicity inventory
  - Extremely low radiological risks in disposal locations actually reduce overall risk, which is already low but is governed by surface installations
- Repository barriers are more important than fuel cycle
  - Key factors for long term safety are reducing repository conditions, container and waste form stability, groundwater mobility, solubility and sorption of radionuclides. None of these factors can be changed significantly by changing the fuel cycle
- Reduction of heat production in advanced fuel cycle lead only to limited reduction of repository volumes, longer cooling times are more efficient (see also talk of P. Swift).
  - Fuel cycles involving reprocessing need to consider the large repository volumes associated to secondary MLW wastes.
- Potential gains in waste form stability can be achieved without changing the fuel cycle