

## Clusterization in the shape isomers of the 56Ni nucleus

J. Darai, J. Cseh, N. V. Antonenko, Guy Royer, A. Algora, P. O. Hess, R. V. Jolos, W. Scheid

## ► To cite this version:

J. Darai, J. Cseh, N. V. Antonenko, Guy Royer, A. Algora, et al.. Clusterization in the shape isomers of the 56Ni nucleus. Physical Review C, 2011, 84, pp.024302. 10.1103/PhysRevC.84.024302. in 2p3-00637974

# HAL Id: in2p3-00637974 https://in2p3.hal.science/in2p3-00637974v1

Submitted on 3 Nov 2011

HAL is a multi-disciplinary open access archive for the deposit and dissemination of scientific research documents, whether they are published or not. The documents may come from teaching and research institutions in France or abroad, or from public or private research centers. L'archive ouverte pluridisciplinaire **HAL**, est destinée au dépôt et à la diffusion de documents scientifiques de niveau recherche, publiés ou non, émanant des établissements d'enseignement et de recherche français ou étrangers, des laboratoires publics ou privés.

### Clusterization in the shape isomers of the <sup>56</sup>Ni nucleus

J. Darai<sup>1</sup>, J. Cseh<sup>2</sup>, N.V. Antonenko<sup>3</sup>, G. Royer<sup>4</sup>, A. Algora<sup>5</sup>, P.O. Hess<sup>6</sup> R.V. Jolos<sup>3</sup>, W. Scheid<sup>7</sup>

- <sup>1</sup> Institute of Experimental Physics, University of Debrecen, Debrecen, Pf. 105, Hungary-4010
- <sup>2</sup> Institute of Nuclear Research, Hungarian Academy of Sciences, Debrecen, Pf. 51, Hungary-4001
  - <sup>3</sup> Bogoliubov Laboratory, Joint Institute for Nuclear Research, 141980 Dubna, Russia,
  - $^4\ Subatech,\ IN2P3-CNRS-Universit\'e-Ecole\ des\ Mines,\ F-44307\ Nantes\ Cedex\ 3,\ France$ 
    - IFIC, CSIC-Universidad de Valencia, A. C. 22085, E 46071, Valencia, Spain
       Instituto de Ciencias Nucleares, UNAM, A. P. 70-543, 04510 Mexico D. F.
  - <sup>7</sup> Institut für Theoretische Physik der Justus-Liebig-Universität D-35392 Giessen, Germany (Dated: June 9, 2011)

The interrelation of the quadrupole deformation and clusterization is investigated in the example of the  $^{56}$ Ni nucleus. The shape isomers, including superdeformed and hyperdeformed states, are obtained as stability regions of the quasidynamical U(3) symmetry based on a Nilsson-calculation. Their possible binary clusterizations are investigated by considering both the consequences of the Pauli-exclusion principle and the energetic preference.

#### PACS numbers: 21.60.Fw, 21.60.Gx, 27.40.+z

#### I. INTRODUCTION

Clusterization is an important phenomenon both in light and in heavy nuclei. The two basic natural laws governing the clusterization (just like the composition of nuclei from nucleons) are the energy-minimum principle, and the Pauli exclusion principle. In a fully microscopic description of clusterization both aspects are taken into account. This treatment is, however, rather limited, it is applicable mainly to light nuclei, due to the large calculational difficulties.

Many interesting aspects of the clusterization, like e.g. the appearance of exotic cluster configurations, show up only in heavy nuclei. Phenomenological approaches are applied both to light and to heavy nuclei, on an equal footing, but these models do not really contain the effects of the antisymmetrization, or it is not under control, what aspects of the exclusion principle are incorporated.

In this paper we apply a method, which involves both the energetic preference and the exclusion principle [1, 2]. We investigate the possible binary clusterizations of the shape isomers of the  $^{56}$ Ni nucleus. The recent experimental discoveries of the superdeformed bands in the N=Z nuclei give special importance to this kind of questions. Molecular resonances in light heavy-ion reactions can also populate some shape isomers, and here we pay special attention to clusterizations observed experimentally (e.g.  $^{28}$ Si+ $^{28}$ Si and  $^{32}$ S+ $^{24}$ Mg).

In the next section we review briefly the shape isomers of the  $^{56}{\rm Ni}$  nucleus known in the literature, both from the experimental and from the theoretical side. Then we present our own results concerning the elongated states, being especially important from the viewpoint of clusterization. This includes superdeformed and hyperdeformed shapes as well as triaxial states related to molecular resonances.

Both in the determination of the shape isomers,

and in the investigation of their possible clusterizations symmetry-considerations play an important role. In particular, the quasi-dynamical (or effective) U(3) symmetry is used [3]. It is a generalization of the concept of the real U(3) symmetry, known to be approximatelly valid in light nuclei [4]. The quasi-dynamical symmetry is more general in the following sense. The Hamiltonian breaks the symmetry in such a way that the U(3) quantum numbers are not valid for its eigenvectors either (contrary to the case of the real U(3) dynamical symmetry). In other words neither the operator is symmetric (i.e. it is not a U(3) scalar), nor its eigenvectors (i.e. they do not transform according to a single irreducible representation) [5]. Yet, the symmetry is present is some sense.

An asymptotic Nilsson-state serves as an intrinsic state for the quasi-dynamical SU(3) representation. Thus the effective quantum numbers are determined by the Nilsson-states in the regime of large deformation [6]. When the deformation is not large enough, then we can expand the Nilsson-states in the asymptotic basis, and calculate the effective quantum numbers based on this expansion [7].

The SU(3) quantum numbers uniquely determine the quadrupole shape of the nucleus [8], thus we obtain the shape isomers from them. In particular, a self-consistency calculation is performed with respect to the quadrupole shape of nucleus. It is based on the application of the quasi-dynamical U(3) quantum numbers [9], and in those cases when a detailed comparison can be made with the more traditional energy-minimum calculations, the results are very similar [9–11].

Once the shape isomers have been found, the next question is how they are related to cluster configurations. To find their connection we use the Harvey prescription and the U(3) selection rule [11]. They can incorporate the effects of the exclusion principle, only in an approximate way, of course. But it is a well-defined way, and its

validity can be checked by making a comparison with the results of the fully microscopic description, where they are available. In geometrical terms the U(3) selection rule expresses the similarity of the quadrupole-deformation of the cluster configuration and the shell-model (or collective model) state.

Energetic preference represents a complementary viewpoint for the selection of clusterization. We incorporate it in three different ways: i) by applying simple binding-energy arguments [12], ii) via the application of the extended collective model [13] and iii) by performing double-folding calculations, according to the dinuclear system model [14, 15].

#### II. SHAPE ISOMERS

#### A. Previous studies

Two deformed bands were observed in [16], with even (2-12) and odd (9-17) angular momenta, respectively, from a heavy-ion fusion experiment of  ${}^{28}\text{Si}({}^{36}\text{Ar},2\alpha)$ , using the Gammasphere combined with charged particle and neutron ancilliary detectors. The band with even angular momenta could be described by both a p-fshell-model calculation, having a dominant 4p-4h character, and by mean-field (cranked Hartree-Fock, Hartree-Fock-Bogolyubov) calculations [16]. In these descriptions the band of odd angular momenta states have different structure. It is remarkable that the energies of the states (from both bands) follow, to some approximation, that of a rotation sequence. The calculated moments of inertia of the two bands have also extremely similar values. These bands were considered later on [17] as examples of superdeformed bands.

The molecular resonances of the <sup>28</sup>Si+<sup>28</sup>Si and other heavy-ion systems exhibit another important section of the experimental investigations since the first observation in [18]. The correlation between the intermediate width resonances in the <sup>28</sup>Si+<sup>28</sup>Si and <sup>40</sup>Ca+<sup>16</sup>O reactions have been realized in [19]. Recent data and a review of the previous experiments are presented in [20].

Ternary cluster decay was reported in [21] from an  ${}^{32}\mathrm{S}{}^{+24}\mathrm{Mg}$  experiment, in which the incident energy was chosen to correspond to a broad resonance in the  ${}^{28}\mathrm{Si}{}^{+28}\mathrm{Si}$  channel. The quasi-bound state is thought to correspond to the hyperdeformed shape isomer of  ${}^{56}\mathrm{Ni}$ .

Nilsson-model calculations have been performed in [22] in order to obtain the potential energies of doubly even p-f shell nuclei, and in [23] for a general discussion of superdeformation.

The stability of the equator-to-equator configuration of two oblate  $^{28}$ Si has been shown by calculations of molecular models [24, 25], and associated to the  $^{28}$ Si+ $^{28}$ Si resonances.

In [26] alpha-cluster model calculations showed a superdeformed, a triaxial and a hyperdeformed state of  $^{56}$ Ni, corresponding to  $4\hbar\omega$ ,  $16\hbar\omega$ , and  $32\hbar\omega$  shell-

model excitations, respectively. They were associated to  ${}^{40}\text{Ca} + {}^{16}\text{O}$ ,  ${}^{28}\text{Si}(0) + {}^{28}\text{Si}(0)$  equator-to-equator, and  ${}^{28}\text{Si}(p) + {}^{28}\text{Si}(p)$  cluster configurations (o and p refer to oblate and prolate, respectively).

Mean-field calculations showed the appearance of alpha-nucleus-like cluster structure in the hyperdeformed state in [27].

#### B. Present investigations

We investigate the stability of the nuclear deformation in terms of U(3) symmetries, as mentioned in the Introduction. The effective or quasi-dynamical U(3) symmetry, may survive even for heavy nuclei, in spite of the strong symmetry-breaking interactions [3]. Then the energy eigenstates are:

$$\psi_{\alpha KJM} = \sum_{\xi \lambda \mu} C_{\alpha \xi \lambda \mu K} \phi_{\xi \lambda \mu KJM}, \tag{1}$$

where  $\phi_{\xi\lambda\mu KJM}$  is a basis vector for an SU(3) irreducible representation (irrep), and  $\xi$  stands for all the quantum numbers not belonging to the SU(3) group [6]. The  $C_{\alpha\xi\lambda\mu K}$  coefficients of the linear combination are independent of JM, i.e. within a band the contribution of different SU(3) basis states is the same. When calculating the matrix elements of the SU(3) generators between these states the result may approximate the matrix elements of an exact representation. In such a case we speak about an approximate embedded representation, and related to it, about an approximate quasi-dynamical or effective SU(3) symmetry.

The concept of effective symmetry is applicable also to light nuclei, and when the simple leading representation approximation is valid, the real and effective U(3) quantum numbers usually coincide [7].

In [6] a method was developed for the determination of the effective U(3) quantum numbers of the heavy nuclei, based on the occupation of the asymptotic Nilsson orbits. The procedure, which was originally invented for the large prolate deformation, was extended in [7] for the oblate shape and small deformations as well, based on the expansion of single-particle orbitals in terms of asymptotic Nilsson-states.

Therefore, the quasi-dynamical U(3) quantum numbers are obtained from Nilsson-calculations [6, 7], and a sort of self-consistency calculation can be performed to obtain the possible shape isomers of a given nucleus. It consists in the continuous variation of the quadrupole deformation  $(\beta_{in})$ , as an input for the Nilsson-model, and determination of the effective U(3) quantum numbers or, from them, the corresponding  $\beta_{out}$  quadrupole deformation. This method for the determination of the shape isomers is an alternative of the usual energy-minimum calculation. For lighter nuclei, like <sup>24</sup>Mg and <sup>28</sup>Si, where more detailed comparison could be made, the results of this kind of calculation are in very good agreement with that of the traditional method [9–11].

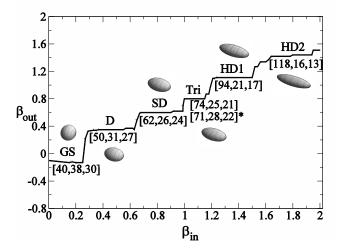


FIG. 1: Quadrupole deformation of the <sup>56</sup>Ni nucleus from the Nilsson-model with the effective U(3) quantum numbers and schematic illustrations of the shape at the plateaus. For the explanation of  $\beta_{in}$  and  $\beta_{out}$  see the text.

The result for the stable elongated shapes of the <sup>56</sup>Ni nucleus, which is relevant for clusterization is shown in Figure 1. It is also listed in Table I, together with some similar states from other considerations. In this figure it is not the minima, rather the horizontal plateaus, which correspond to the stable shapes. (They are insensitive to the small changes of the input parameter. Furthermore, these deformations fulfill the self-consistency argument between the input and output deformation-parameters to some approximation.)

As it is seen from the figure, the triaxial ground-state (for which the experimental deformation is  $\beta_2 = 0.173$ ) is followed by a prolate-like deformed state of  $0\hbar\omega$  excitation. The next region of stability corresponds to the superdeformed shape. This state represents 4 nucleon excitation, being very much in line with [16, 26]. Then appears an even more deformed state with triaxial shape, and two pronounced hyperdeformed shapes close to each other.

Figure 1, and Table I show the result of the calculation with  $\gamma_{in} = 0^o$  (apart from a single exception for the triaxial state, where in addition a  $\gamma_{in} = 16^{o}$  result is also presented, marked by \*). The calculations were performed with several other  $\gamma_{in}$  values as well. For small  $\beta$ -values  $(cca \le 1.0)$  the results are in complete coincidence up to cca  $\gamma_{in} = 30^{\circ}$ , showing the stability of the (symmetry and the) shape. For the triaxial state we show the result also with  $\gamma_{in} = 16^{\circ}$ . It is a little different from that of  $\gamma_{in} = 0^{\circ}$ . For the hyperdeformed states also slight differences can be observed for the different  $\gamma$  values. In these cases we take the values which fulfill the self-consistency requirement between  $\gamma_{in}$ , and  $\gamma_{out}$  to a better approximation. For the triaxial state it is the  $\gamma_{in} = 16^{\circ}$  value, while for the hyperdeformed ones the  $\gamma_{in} = 0^{\circ}$  value turn out to be the best approximation.

It is remarkable that a superdeformed, a triaxial and

TABLE I: Shape isomers in the  $^{56}$ Ni nucleus.  $\gamma$  is given in degrees. (e) stands for effective, (c) for cylindrical, (h) for simple harmonic oscillator configuration; (al) means alpha-cluster calculation, and (eq) indicates equator-to-equator (completely parallel) configuration of two oblate  $^{28}$ Si clusters. The last column shows the ratio of the major axes.

State	U(3)	$\beta_2$	$\gamma$	$\hbar\omega$	Ratio
ground(e)	[40,38,30]	0.15	49.1	0	1.3:1.1:1
ground(c)	[40,40,28]	0.20	60	0	1.2:1.2:1
ground(h)	[40,36,32]	0.12	30	0	1.1:1.1:1
deformed(e)	[50,31,27]	0.35	9.4	0	1.4:1.1:1
deformed(c)	[52,28,28]	0.40	0	0	1.4:1:1
deformed(h)	[52, 32, 24]	0.42	16.1	0	1.5:1.2:1
superdeformed(e)	[62,26,24]	0.6	2.7	4	1.7:1.0:1
superdeformed(c,al)	[64,24,24]	0.65	0	4	1.8:1:1
triaxial(e)	[74,25,21]	0.80	3.9	12	2.1:1.1:1
$triaxial(e^*)$	[71,28,22]	0.72	6.4	13	2.0:1.1:1
triaxial(h)	[72,28,20]	0.76	8.2	12	2.1:1.2:1
triaxial(al)	[80,32,12]	0.93	16.6	16	2.7:1.5:1
triaxial(eq)	[92, 32, 8]	1.11	16.1	24	3.3:1.7:1
hyperdeformed(e1)	[94,21,17]	1.11	2.6	24	2.7:1.1:1
hyperdeformed(c)	[108,16,16]	1.31	0	32	3.1:1:1
hyperdeformed(e2)	[118,16,14]	1.42	1.0	40	3.5:1.0:1

a hyperdeformed state appear both in the alpha-clustermodel calculation [26], and in our (Nilsson-model-based) quasi-dynamical symmetry consideration. The superdeformed states seem to correspond to each other exactly, both of them being a  $4\hbar\omega$  excitation. Then we observe a largely deformed triaxial state with  $12\hbar\omega$ , which is not completely identical, but similar to that of the alphacluster model (with  $16\hbar\omega$ ). This latter state is considered to be a candidate for the <sup>28</sup>Si+<sup>28</sup>Si molecular resonances, in which the two oblate <sup>28</sup>Si are thought to have an equator-to-equator position. For comparison we have also indicated the state which corresponds exactly to this configuration. (The one from alpha-cluster study or from the present result contains the <sup>28</sup>Si clusters in a slightly bent position, as will be discussed in the next section.) The alpha-cluster-model gives also a hyperdeformed state, and our calculation have two candidates for that. Based on their possible cluster-structure the lowerlying one seems to be very similar to that of the work [26].

#### III. CLUSTERIZATION

#### A. Microscopic structure considerations

For a binary cluster configuration the U(3) selection rule reads:

$$[n_1, n_2, n_3] = [n_1^{(1)}, n_2^{(1)}, n_3^{(1)}] \otimes [n_1^{(2)}, n_2^{(2)}, n_3^{(2)}] \otimes [n^{(R)}, 0, 0]$$
(2)

where  $[n_1, n_2, n_3]$  is the set of U(3) quantum numbers of the parent nucleus, the superscript (i) stands for the ith cluster, and (R) indicates relative motion.

Characterizing the nuclei (clusters) by their U(3) symmetry means that they are supposed to be in their ground intrinsic states, but collective excitations (belonging to the same irreducible representation) are incorporated. The only exception we take is the case of the  $^{28}$ Si nucleus, being exactly at the middle of the sd shell, which has a coexisting prolate and oblate shape in the lowenergy region. In this case we take into account both shapes.

To the extent the leading U(3) approximation is valid in light nuclei this rule can be applied for the selection of the Pauli-allowed subspace of the cluster model.

It should be mentioned that the U(3) selection rule, which deals with the space-symmetry of the states, is always accompanied by a similar  $U^{ST}(4)$  [28] selection rule for the spin-isospin degrees of freedom.

Applying the U(3) quantum numbers of the free nucleus for the description of the corresponding cluster means that the quadrupole shape of the cluster is taken into account, without any simlifying assumption. It can be spherical, prolate, oblate or triaxial. No constraint is applied for their relative orientation either. The quadrupole consistency of the (mostly) prolate (or oblate) shape isomer of the  $^{56}$ Ni nucleus and the seemingly different cluster configuration is due to the effect of the antisymmetrization, which can easily wash out the difference between the contradictory (naive) geometrical pictures.

In addition to the U(3) selection rule, there is another simple recipe, which is also based on the microscopic picture, yet it is easy to apply systematically. This is Harvey's prescription [29]. Both of them apply the harmonic oscillator basis, thus there is a considerable similarity between them. However, they are not identical, rather, they are complementary to each other in a sense. Therefore, they should be applied in a combined way [11].

When the real U(3) symmetry is not valid anymore, then the effective U(3) can still provide us with effective (or average) U(3) quantum numbers, and based on that a selection rule can be formulated. Due to the average nature of these quantum numbers, however, the effect of the selection rule is different from that of the real U(3) selection rule. It gives information on the matching, or mismatching of the average nucleon distributions in the cluster configuration and in the shell-model-state. Therefore, it acts like a self-consistency check of the quadrupole deformation and the clusterization.

The fact that for light nuclei the quasi-dynamical and real U(3) coincide [7] gives a straightforward way for the extension of the simple selection rule consideration.

When a cluster configuration is forbidden, we can characterize its forbiddenness quantitatively in the following way [30]. The distance between a U(3) reaction channel and the irrep of the parent nucleus is defined as:  $min(\sqrt{(\Delta n_1)^2 + (\Delta n_2)^2 + (\Delta n_3)^2})$ , where  $\Delta n_i =$ 

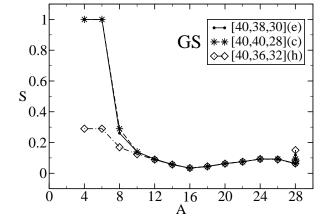


FIG. 2: Reciprocal forbiddenness as a function of the massnumber of the lighter cluster for the ground-state of the  $^{56}$ Ni nucleus. The lines are just to guide the eye.

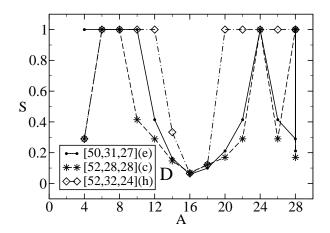


FIG. 3: The same as Figure 2, but for the deformed state. The multiple appearance at A=28 is due to the prolate and oblate states of the  $^{28}$ Si cluster.

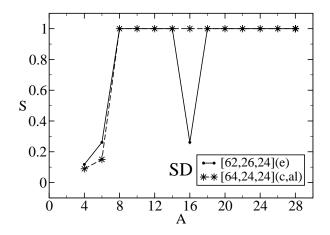


FIG. 4: The same as Figure 2 and 3, but for the superdeformed state.

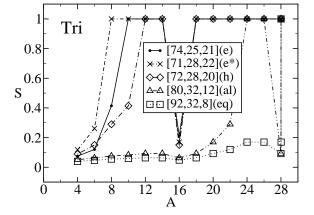


FIG. 5: The same as Figure 2, 3, and 4, but for the largely deformed triaxial state.

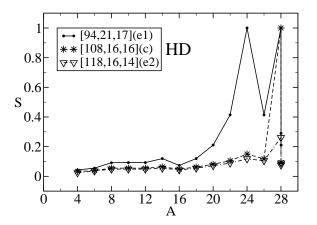


FIG. 6: The same as Figure 2, 3, 4, and 5, but for the hyper-deformed state.

 $|n_i - n_{i,k}^c|$ . Here  $n_i$  refers to the U(3) representation of the parent nucleus, while  $n_{i,k}^c$  stands for the U(3) representation of channel c, obtained from the right-hand-side of Eq.(2), with the k index distinguishing the different product-representations. Based on this quantity we determine, for reasons of convenience, the reciprocal forbiddenness S in such a way, that  $0 \le S \le 1$ :

$$S = \frac{1}{1 + \min(\sqrt{(\Delta n_1)^2 + (\Delta n_2)^2 + (\Delta n_3)^2})}.$$
 (3)

Then  $S \approx 0$ , and  $S \approx 1$  correspond to completely forbidden and allowed clusterizations, respectively.

Figures 2-6 show the reciprocal forbiddennes for the sates of Table I, while Figure 7 illustrates those binary alpha-like cluster configurations of the shape isomers, in which the main axis of the clusters are parallel and perpendicular to the molecular axis.

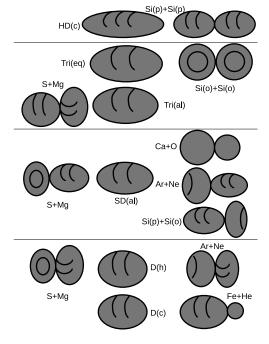


FIG. 7: Shape isomers of the  $^{56}$ Ni nucleus from Nilsson-model calculations, and their amalgamation from two clusters. The central part shows the shell-model results for the deformed (at the bottom), superdeformed, triaxial, and hyperdeformed (at the top) states. The left column corresponds to the  $^{24}$ Mg+ $^{32}$ S clusterization. The right side illustrates the  $^{52}$ Fe+ $^4$ He,  $^{20}$ Ne+ $^{36}$ Ar,  $^{28}$ Si(p)+ $^{28}$ Si(o),  $^{20}$ Ne+ $^{36}$ Ar,  $^{40}$ Ca+ $^{16}$ O,  $^{28}$ Si(o)+ $^{28}$ Si(o),  $^{28}$ Si(p)+ $^{28}$ Si(p) configurations (from the bottom), respectively.

#### B. Energetic preference

#### 1. Binding energies

The criterium of maximal stability [12], requires the largest value of the summed differences of the measured binding energies and the corresponding liquid drop values:

$$D(1,2) = [B(1) - B_L(1)] + [B(2) - B_L(2)], \quad (4)$$

where B(i) is the experimental binding energy of the *i*th cluster [31], while  $B_L(i)$  stands for the liquid drop value.

In the generalised version of the method, as we apply it here, a further condition is also taken into account, which is called dipole constraint [12]. It is based on the observation that electric dipole transitions are very weak, therefore, the decomposition  $A_T \rightarrow A_1 + A_2$  (here T stands for total) is expected to be close to satisfying the constraint:

$$\frac{Z_1}{A_1} \approx \frac{Z_T}{A_T} \approx \frac{Z_2}{A_2}. (5)$$

The alpha-like clusterizations turn out to be more stable than the others. Their numerical values are given in Tables IV and V.

#### 2. Extended liquid drop model

Within a generalized liquid drop model the  $^{56}$ Ni nucleus is thought to evolve in a quasi-molecular shape valley, as illustrated by Fig. 8. Its stability is governed by angular momentum (L) dependent potential barriers, which have been determined in Refs. [21, 32, 33]. In this model, the energy of a deformed nucleus is obtained as

$$E = E_V + E_S + E_C + E_{Rot} + E_{Prox}. (6)$$

For one-body shapes the volume and surface energies are (in MeV):

$$E_V = -15.494(1 - 1.8\iota^2)A,\tag{7}$$

$$E_S = 17.9439(1 - 2.6\iota^2)A^{2/3}(S/4\pi R_0^2), \tag{8}$$

where  $\iota$  is the relative neutron excess:  $\iota = (N-Z)/A$ . The Coulomb energy is:

$$E_C = 0.6e^2 (Z^2/R_0) \times 0.5 \int (V(\theta)/V_0) (R(\theta)/R_0)^3 \sin \theta d\theta.$$
(0)

Here S is the surface of the one-body deformed nucleus, and  $R_0$  is the radius of the spherical nucleus.  $V(\theta)$  is the electrostatic potential at the surface and  $V_0$  is the surface potential of the sphere.

For two-body shapes the volume and surface energies are the sum of the contributions of each fragment, while the Coulomb energy has contribution from the one-body and two-body terms.

The rotational energy is determined within the rigid-body ansatz :

$$E_{Rot} = \frac{\hbar^2 L(L+1)}{2I},$$
 (10)

where  $I_{\perp}$  is the moment of inertia for the rotational axis [13]. The surface energy results from the effects of the surface tension forces in a half space. When there are nucleons in a neck or there is a gap between separated fragments an additional proximity energy must be added in order to take into account the effects of the nuclear forces between the close surfaces. This term is essential to describe smooth transition from the one-body to two-body shape, as well as to obtain reasonable fusion and  $\alpha$  decay barriers. It can be calculated as:

$$E_{Prox}(r) = 2\gamma \int_{h_{min}}^{h_{max}} \Phi\left[D(r,h)/b\right] 2\pi h dh, \qquad (11)$$

where h is the distance varying from the neck radius or zero to the height of the neck border. D is the distance between the surfaces, and b=0.99 fm is the surface width.  $\Phi$  is the proximity function. The surface parameter  $\gamma$  is the geometric mean between the surface parameters of the two nuclei or fragments [13].




FIG. 8: Quasi-molecular shape sequence within the extended liquid drop model from the fusion point of view.

The specific feature of the selected deformation channel is that the neck between the fragments is very deep and, consequently, the surfaces are very close to each other. Therefore, the proximity forces between the nucleons at the surfaces play a main role. In this generalized liquid drop model the integration of the proximity function is effectively done in the neck, and the proximity energy depends explicitly on the shape sequence. As a consequence, the top of the L-dependent deformation barrier corresponds always to two separated spheres maintained in an unstable equilibrium by the balance between the repulsive Coulomb forces and the attractive nuclear proximity forces. With increasing angular momenta the minimum in the deformation barrier moves from the spherical shape to super and hyperdeformed (but always to one-body) shapes.

The characteristic quantities of these minima and of the saddle-points are as follows: the distance between the centres of mass of the two halves of the system, the energy relative to the ground state energy at L = 0, the perpendicular moment of inertia, the  $\beta$  deformation parameter and the electric quadrupole moment. They are given in Tables II and III for symmetric and asymmetric binary configurations, respectively. The minimum evolves towards more deformed shapes with increasing angular momenta. For a given angular momentum, the energy of this minimum varies only slightly with the mass-asymmetry of the clusters, while the moment of inertia decreases strongly. The behavior of the potential barrier for the symmetric system is illustrated in Fig. 9, where the shell effects, treated by Strutinsky's method and the two-center shell model, have been added. These effects do not change strongly the macroscopic picture at high angular momenta. For the details and applications of the two-center shell model we refer to the works [34-36].

#### 3. Double folding calculations

A more microscopic calculation of the energetic preference can be carried out within the Dinuclear System Model (DNS). According to this description the clus-

TABLE II: Characteristics of the *L*-dependent energy minimum and maximum in the  $^{28}\text{Si}+^{28}\text{Si}$  quasi-molecular deformation valley from the generalized liquid drop model. R (in fm) is the distance between the two halves of the nuclear system. E (in MeV) is the energy relative to the ground state energy at L=0. I (in  $\hbar^2 MeV^{-1}$ ) is the perpendicular moment of inertia,  $\beta$  is the deformation parameter and Q (in e-barn) is the electric quadrupole moment.

$L(\hbar)$	$R_{min}$	$E_{min}$	$I_{min}$	$\beta_{min}$	$Q_{min}$	$R_{max}$	$E_{max}$	$I_{max}$	$\beta_{max}$	$Q_{max}$
25	4.8	30.2	14.2	0.62	2.9	8.7	49.2	32.3	1.15	10.7
30	5.3	39.5	15.9	0.75	3.8	8.6	53.6	31.4	1.14	10.4
40	6.2	59.6	19.3	0.91	5.3	8.6	65.3	29.4	1.12	9.6
45	6.5	70.4	20.6	0.94	5.9	8.0	72.8	28	1.10	8.9

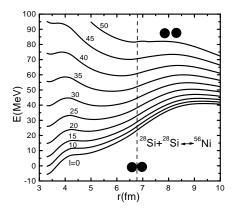


FIG. 9: Potential barrier for the symmetric fusion or fission from the extended liquid drop model.

terization process involves the motions in charge  $\eta_Z =$  $(Z_1 - Z_2)/(Z_1 + Z_2)$  and mass  $\eta = (A_1 - A_2)/(A_1 + A_2)$ asymmetry coordinates, where  $Z_1$   $(A_1)$  and  $Z_2$   $(A_2)$  are the charge (mass) numbers of the heavy and light nuclei of the dinuclear system [14, 37] formed by two touching nuclei or clusters, and in the relative separation coordinate R between the centers of mass of clusters. The charge (mass) asymmetry  $\eta_Z(\eta)$  is the relevant collective variable describing the partition of nucleons between the nuclei forming the DNS. The wave function in  $\eta_Z$  can be thought as a superposition of the mononucleus configuration with  $|\eta_Z|=1$  and different cluster-type configurations. The relative contribution of each cluster component to the total wave function is ruled by the potential  $U(\eta_Z)$  which is the DNS potential energy for  $|\eta_Z| < 1$ [38-41]

$$U(\eta_Z) = V(R = R_m, \eta_Z) + B_1(\eta_Z) + B_2(\eta_Z) - B.$$
 (12)

The internuclear distance is  $R_m = R_t + 0.5 fm$  corresponds to the minimum of the nucleus-nucleus potential V. Here  $R_t$  is the touching distance between the clusters which depends on their relative orientation. The quantities  $B_1$  and  $B_2$ , which are negative, are the binding energies of the clusters forming the DNS at a given  $\eta$ , and B is the binding energy of the parent nucleus. The experimental ground state masses and quadrupole

TABLE III: Same as Table II but for asymmetric configurations.

Reaction	$L(\hbar)$	$R_{min}$	$E_{min}$	$I_{min}$	$R_{max}$	$E_{max}$	$I_{max}$
$^{4}\text{He} + ^{52}\text{Fe}$	30	5.0	39.0	12.7	7.5	47.6	14.1
$^{4}\text{He}+^{52}\text{Fe}$	40	5.2	66.5	13.0	6.9	73.5	13.2
$^4$ He $+^{52}$ Fe	45	5.3	83.0	13.1	6.1	91.0	12.3
<sup>8</sup> Be+ <sup>48</sup> Cr	30	4.4	42.5	12.1	7.9	54.9	18.0
$^{8}\mathrm{Be}+^{48}\mathrm{Cr}$	40	5.6	69.9	14.4	7.3	75.4	16.5
$^{8}\mathrm{Be}+^{48}\mathrm{Cr}$	45	5.8	84.7	14.5	6.4	89.8	14.7
$^{12}C + ^{44}Ti$	30	4.3	42.8	12.1	8.2	55.8	22.2
$^{12}C+^{44}Ti$	40	5.8	67.3	15.7	7.6	72.5	20.4
$^{12}C+^{44}Ti$	45	6.0	80.8	16.1	6.6	84.0	17.1
$^{16}O + ^{40}Ca$	30	5.3	42.0	15.1	8.4	54.9	26.0
$^{16}O + ^{40}Ca$	40	5.9	64.0	17.1	8.0	69.1	24.0
$^{16}O + ^{40}Ca$	45	6.2	76.3	17.8	7.6	78.3	22.4
$^{20}$ Ne+ $^{36}$ Ar	30	5.1	42.9	14.8	8.5	58.3	28.8
$^{20}$ Ne $+^{36}$ Ar	40	5.9	64.7	17.6	8.1	71.0	26.9
$^{20}{ m Ne} + ^{36}{ m Ar}$	45	6.2	76.5	18.8	7.8	79.3	25.5
$^{24}Mg + ^{32}S$	30	5.2	41.3	15.3	8.6	56.4	30.8
$^{24}Mg + ^{32}S$	40	6.0	62.2	18.7	8.2	68.3	28.8
$^{24}Mg + ^{32}S$	45	6.3	73.3	19.8	7.9	76.0	27.2

deformation parameters [31, 42] are used in the present calculations. Since the values in Eq. (12) are given with respect to B,  $U(|\eta_Z|=1)=0$ .

For zero angular momentum the nucleus-nucleus potential [41]

$$V(R, \eta_Z) = V_C(R, \eta_Z) + V_N(R, \eta_Z)$$
(13)

consists of the Coulomb  $V_C$  and nuclear interaction  $V_N$  potentials. The nuclear part  $V_N(R)$  of the nucleus-nucleus potential is taken in the double-folding form:

$$V_N(R, \eta_Z) = \int \rho_1(\mathbf{r_1}) \rho_2(\mathbf{R} - \mathbf{r_2}) F(\mathbf{r_1} - \mathbf{r_2}) d\mathbf{r_1} d\mathbf{r_2}.$$

The well-known two-parameter Woods-Saxon function for nuclear densities

$$\rho_{1,2}(\mathbf{r}) = \frac{\rho_{00}}{1 + \exp(|\mathbf{r} - \mathbf{R}_{1,2}|/a_{0_{1,2}})},$$

is used, where  $\mathbf{R_{1,2}}$  is the radius vector of the nuclear surface in the direction of  $\mathbf{r}$ . Here,  $\rho_{00}{=}0.17~\mathrm{fm^{-3}}$  is a saturation nucleon density of nucleus,  $r_{0_{1,2}}{=}1.15~\mathrm{fm}$  (apart

from alpha particle, where  $r_0=1.0$  fm) are nuclear radius parameters, and  $a_{0_{1,2}}$  denotes the diffuseness depending on the mass number of the nucleus, as in Ref [38]. We use in calculations  $a_0=0.48,\,0.52,\,$  and 0.55 fm for alpha particle, Be, and nuclei with  $Z\geq 6$ , respectively. The simplified Skyrme-type nucleon-nucleon forces

$$F(\mathbf{r_1} - \mathbf{r_2}) = C_0 \left( F_{in} \frac{\rho_0(\mathbf{r_1})}{\rho_{00}} + F_{ex} \left( 1 - \frac{\rho_0(\mathbf{r_1})}{\rho_{00}} \right) \right) \delta(\mathbf{r_1} - \mathbf{r_2}),$$

$$F_{in,ex} = \zeta_{in,ex} + \zeta'_{in,ex} \frac{A_1 - 2Z_1}{A_1} \frac{A_2 - 2Z_2}{A_2},$$

depend on the density of nuclei because  $\rho_0(\mathbf{r_1}) = \rho_1(\mathbf{r_1}) + \rho_2(\mathbf{R} - \mathbf{r_2})$ . We used the following constants  $\zeta_{in} = 0.09$ ,  $\zeta_{ex} = -2.59$ ,  $\zeta'_{in} = 0.42$ ,  $\zeta'_{ex} = 0.54$ ,  $C_0 = 300 \text{ MeV} \cdot \text{fm}^3$  from Ref. [43] where they were tested for nuclear structure purposes. The Coulomb potential for two deformed nuclei  $V_C$  is calculated as in Ref. [41].

The DNS potential energy as a function of  $\eta_Z$  ( $\eta$ ) has minima corresponding to some clusterizations of the system

The energetic preference in the dinuclear system model was calculated in two ways (tables IV and V). The difference between them lies in the geometrical configuration. First a simple pole-to-pole (pp) configuration was supposed for each clusterization (as it is usual in this kind of calculations), then a more complicated geometrical arrangement was considered, which corresponds approximatelly to the result of the microscopic consideration (m). (In the DNS considerations the clusters are supposed to have an axial symmetry.)

The energetic calculation of the DNS model is performed for a binary cluster configuration, which has a geometrical picture, different from those of the shape isomers of the <sup>56</sup>Ni. The quadrupole shapes (of the deformed state and the cluster configuration) are, however, consistent with each other, as discussed beforehand, in relation with the microscopic selection rule. Furthermore, in the DNS the neck is formed due to the overlap of the tails of the nucleon densities of the two nuclei. Therefore, the nuclear shape is rather smooth [44].

#### IV. DISCUSSION

In this section we discuss the results of the microscopic structure calculations together with those of the energypreferences by different methods.

The connection between the shape isomers, found in the Nilsson-model, and the possible cluster configurations is established via the selection rule. The relation between these microscopically found cluster configurations and the energy-considerations are as follows. The binding energy-consideration depends only on the fragmentation, it is not applicable to the different geometrical arrangements of the clusters. The states from the generalized liquid drop model can be associated to some of the shape TABLE IV: Energetic preferences of alpha-cluster-like configurations in  $^{56}$ Ni. Here D(1,2) stands for the binding-energy-difference, thus the larger value corresponds to more probable appearance. U means potential energy, calculated from the dinuclear system model, therefore, smaller values correspond to more stable cluster configurations. pp indicates the pole-to-pole configuration, typical in DNS calculations with axial symmetry, while m stands for the orientation corresponding to the microscopic consideration. (It is usually more compact than the pp configuration.) All values are in MeV. See Table I for the notation of the states.

	D(1,2)	U(pp)	U(m)
$^{4}$ He + $^{52}$ Fe	10.88	-0.17	0.1  GS(e)
			-0.1  GS(c)
			-0.1 D(e)
			-0.1 D(c)
$^{8}$ Be + $^{48}$ Cr	3.61	9.8	6.4 D(e)
			6.7 D(c)
			6.7 D(h)
			$9.7  \mathrm{SD(e)}$
			$10.0  \mathrm{SD(al)}$
			$6.4 \operatorname{Tri}(e^*)$
$^{12}C + ^{44}Ti$	2.11	11.8	9.5 D(h)
			14.5  SD(e)
			14.5  SD(al)
			10.9 Tri(e)
			$13.5 \operatorname{Tri}(e^*)$
			14.3 Tri(h)
$^{16}O + ^{40}Ca$	2.57	17.0	16.4  SD(al)
$^{20}$ Ne + $^{36}$ Ar	-1.11	20.4	$19.0  \mathrm{D(h)}$
			$20.0  \mathrm{SD(e)}$
			21.2  SD(al)
			22.6 Tri(e)
			21.5 Tri(e*)
0.4			22.0 Tri(h)
$^{24}Mg + ^{32}S$	0.65	19.2	16.3 D(e)
			21.0 D(c)
			18.3 D(h)
			21.0 SD(e)
			19.8 SD(al)
			20.4 Tri(e)
			18.4 HD(e1)
			20.6 Tri(e*)
			18.6 Tri(h)
			17.9 Tri(al)

isomers (from the Nilsson-model, and cluster configurations from the selection rule), but the relation is not very well-defined, as we will show below. The double-folding calculation on the other hand can be performed directly for the cluster configurations, which are obtained microscopically, although they are usually different from the simple pole-to-pole configurations.

The alpha-like cluster configurations (N=Z=2n) are more deeply bound, than the others. It is also remarkable that from different energy-calculations <sup>4</sup>He is the most favoured, much ahead of <sup>8</sup>Be, which is followed by the group of <sup>12</sup>C, <sup>28</sup>Si, and <sup>16</sup>O. The sequence of these

TABLE V: Energetic preferences of alpha-cluster-like configurations in  $^{56}$ Ni. Continuation of the previous table, with the same notations.

10(1.2)	[ (nn)	
D(1,2)	U(pp)	U(m)
3.37	16.0	16.4 D(c)
		14.5 D(h)
		17.5  SD(e)
		$18.1  \mathrm{SD(al)}$
		16.6 Tri(e)
		$16.1 \operatorname{Tri}(e^*)$
		16.1 Tri(h)
		$17.0~\mathrm{HD}(\mathrm{e}1)$
		16.0  HD(c)
3.37	13.3	15.3 D(e)
		$17.4  \mathrm{D(c)}$
		15.7 D(h)
		14.7  SD(e)
		$15.7  \mathrm{SD(al)}$
		18.0 Tri(e)
		$16.0 \operatorname{Tri}(e^*)$
		17.0 Tri(h)
		14.8 Tri(al)
		$16.0 \operatorname{Tri}(eq)$
3.37	16.1	15.0 D(h)
		17.4  SD(e)
		$16.1  \mathrm{SD(al)}$
		18.5 Tri(e)
		16.0 Tri(e*)
		16.8 Tri(h)
		15.1 Tri(al)
	3.37	3.37 13.3

three ones are different: from the binding energy ( $^{28}$ Si >  $^{12}$ C >  $^{16}$ O) and from the DNS ( $^{12}$ C >  $^{28}$ Si >  $^{16}$ O), but with not much difference in between. The  $^{24}$ Mg and  $^{20}$ Ne turn out to be the least-preferred alpha-like clusters.

When we try to find the correspondence between the liquid drop model configurations and the shape isomers, found in Nilsson-calculations, then the best guiding is provided by the deformation ( $\beta$ ) parameter. In this way it seems that for the symmetric clusterization a connection can be established. Comparing Table I and Table II, one gets the impression that the Si+Si quasimolecular state corresponds approximatelly to the SD, triaxial and/or HD states. This seems to be very much in line with the general understanding of the phenomenon, based on other studies, and our general physical intuition.

As for the correspondence between the asymmetric molecular states and the shape isomers, the situation seems to be less easy. In this case the (perpendicular) moment of inertia can help in the comparison.

The approximate values of the moment of inertia for the states indicated in Table I are as follows. GS: 11-12, D: 13, SD: 15, Tri: 17-18, HD: 23+. (There is a small change depending on if one uses effective quantum numbers, or simple shell-model configurations, etc.)

The first observation, one can make here, is that the symmetric Si+Si configuration again seems to correspond

TABLE VI: Corresponding cluster configurations and shape isomers from the extended liquid drop model and microscopic selection rules. The () parenthesis indicate less certain connection, as follows. In the collective model the uncertainty indicates that only low L; or  $I_{max}$  allows the clusterization, but  $I_{min}$  does not. In case of the microscopic considerations it means that some candidates allow the configuration, but not the majority of them.

Clusters	Gen. Liq. D.	Microscopic
Fe+He	GS+(D)	GS+D
Cr+Be	(GS)+D+(SD)	D+SD+(Tri)
Ti+C	(GS)+(D)+SD+(Tri)	(D)+SD+(Tri)
Ca+O	SD+(Tri)+(HD)	SD
Ar+Ne	(SD)+Tri+(HD)	(D)+SD+Tri
S+Mg	(SD)+Tri+(HD)	D+SD+Tri+HD
Si+Si	(SD)+Tri+(HD)	$\mathrm{D}{+}\mathrm{SD}{+}\mathrm{Tri}{+}\mathrm{HD}$

to the SD, triaxial and HD shape isomers. This case serves as a self-consistency check, because here also the quadrupole deformation is available, and the two results are in line with each other.

For the asymmetric configurations the comparison, based on the moment of inertia, looks like that.

In addition to some disagreements, also remarkable similarities can be detected, inspite of the fact that the two methods are rather different. In short the comparison between the two sets of results could be summarised as follows. For a configuration of open-shell clusters the microscopic viewpoint with exclusion principle, groundstate-like deformations, and with arbitrary orientations but without intrinsic excitations on the one side; and the collective model energetics with spherical colliding nuclei, cylindrically symmetric reaction picture, and with neck-formation on the other side, give somewhat similar results. For the <sup>40</sup>Ca+<sup>16</sup>O system, which consists of two closed-shell clusters both methods indicate the correspondence to the SD isomer, but for the other states the conclusions are not unicvocal. The collective model allows also more deformed states, like Tri ad HD, while the microscopic method does not. This is obviously a consequence of the fact that the neck-formation involves internal cluster excitations, which are not included in our microscopic approach. If we include them, then Tri and HD states can also have a <sup>40</sup>Ca+<sup>16</sup>O clusterization.

As for the cluster configurations of the selection rule and the dinuclear system model are concerned, they are in a one-to-one correspondence with each other. Based on their joined conclusions the following can be said on the possible clusterizations of the shape isomers.

In the ground-state the <sup>52</sup>Fe+<sup>4</sup>He clusterization is the only alpha-like cluster configuration which is allowed (as far as both clusters are in their ground intrinsic state), and this one is, of course, favourable from the viewpoint of the energetics.

In the deformed state in addition to the <sup>4</sup>He, also the <sup>8</sup>Be, the <sup>28</sup>Si and the <sup>24</sup>Mg clusters can show up, with this

energetic preference. (A similar simple harmonic oscillator shell model state would allow <sup>12</sup>C and <sup>20</sup>Ne, as well.) Two oblate silicon can definitely build up this state, but the simplified harmonic oscillator configuration is available for prolate ones, too. Their relative orientation are neither parallel, nor rectangular.

In the superdeformed state the <sup>52</sup>Fe+<sup>4</sup>He clusterization is not allowed, if the clusters are in their ground intrinsic states. (With properly excited <sup>52</sup>Fe cluster it becomes allowed, of course.) The reason is very simple and understandable on the geometrical basis. The ground-state-like <sup>52</sup>Fe is so thick that it does not fit to the narrower superdeformed <sup>56</sup>Ni state. In fact, it is not the alpha-cluster, which is forbidden, rather the <sup>52</sup>Fe(GS) cluster. All other alpha-like clusters are allowed (except for <sup>40</sup>Ca+<sup>16</sup>O, which, however, becomes also allowed for a somewhat simplified cylindrical configuration). Energetically the <sup>8</sup>Be is somewhat preferred, <sup>12</sup>C and <sup>28</sup>Si are fairly similar. This state can be built up both from prolate and from oblate silicons. Their orientation with respect to each other and the molecular axis, is not trivial again.

The largely deformed triaxial state can be built up from two  $^{28}{\rm Si}$  clusters. Oblate-oblate, oblate-prolate and prolate-prolate configurations are allowed in the states with effective U(3) symmetries, the first two in the alphacluster state, while the exactly parallel equator-equator configuration does not match with any prolate  $^{28}{\rm Si}$  cluster.  $^{24}{\rm Mg}+^{32}{\rm S}$  clusterization is also allowed (except for the simple "equator"-state), as well as  $^8{\rm Be},~^{12}{\rm C},~^{20}{\rm Ne}$  clusters in the "effective"-state. Their energetic preference is:  $^8{\rm Be},~^{12}{\rm C},~^{28}{\rm Si},~^{24}{\rm Mg},~^{20}{\rm Ne}.$ 

In the 1st "effective", and in the alpha-cluster hyperdeformed states the pole-to-pole prolate  $^{28}\mathrm{Si}+^{28}\mathrm{Si}$  configuration is allowed. The previous one contains the  $^{24}\mathrm{Mg}+^{32}\mathrm{S}$  configuration, as well. From the energetic point of view their preference is comparable, the  $^{28}\mathrm{Si}+^{28}\mathrm{Si}$  is slightly deeper bound.

The second hyperdeformed candidate from our Nilsson-calculation is not relevant from the viewpoint of clusterization, since no binary configuration can build it up with ground intrinsic-state clusters. Therefore, it is not possible to populate it as a resonance in a reaction, whith ground-state target and ground-state bombarding nuclei.

#### V. SUMMARY AND CONCLUSIONS

In this paper we have considered the elongated shape isomers of the  $^{56}{\rm Ni}$  nucleus and their possible binary clusterizations. Both in finding the stable shapes and in determining their relations to cluster configurations symmetry considerations were applied extensively.

We have determined the shape isomers from the quasi-dynamical U(3) symmetry, obtained from Nilsson-calculations. It was found that in addition to the triaxial ground state a prolate shape appears with small defor-

mation, as  $0\hbar\omega$  excitation. In the region of larger deformation we have found a superdeformed state, a triaxial state, and a hyperdeformed state, in close similarity with the results of alpha-cluster-studies [26]. The superdeformed state turned out to be dominantly a  $4\hbar\omega$  configuration, in complete agreement with shell-model and mean-field calculations, as well, which explained the experimentally observed SD band [16].

In searching for the possible binary clusterizations of the shape isomers we have taken into account both natural laws which govern the building up of a nucleus from smaller constituents. The exclusion principle was taken into account by applying a selection rule (in combination with Harvey's prescription), based on the microscopic configuration associated to the quasi-dynamical U(3) symmetry. In this way the Pauli-principle is incorporated only in an approximate way, of course. But it is done in a well-defined procedure, which can be checked in simple systems by comparing with exact results. This approximation can be illustrated in simple geometrical terms, in spite of its abstract algebraic content: it measures, how similar the quadrupole deformations are in the cluster configuration and in the shell-model (or collective model) state.

The clusters were considered to have a deformation, like the corresponding free nuclei (spherical, prolate, oblate or triaxial), and no constraints were applied for their relative orientation.

We have found that the ground state of <sup>56</sup>Ni prefers asymmetric cluster configurations, from among the alpha-like clusterization only <sup>4</sup>He+<sup>52</sup>Fe is allowed. The deformed, superdeformed and largely deformed triaxial states match with several clusterizations. Structure considerations suggest that the correlated <sup>28</sup>Si+<sup>28</sup>Si and <sup>40</sup>Ca+<sup>16</sup>O resonances correspond to the superdeformed state of <sup>56</sup>Ni, but not to the hyperdeformed one. In the latter case the <sup>40</sup>Ca+<sup>16</sup>O configuration has a strong structural forbiddenness [1]. The <sup>24</sup>Mg+<sup>32</sup>S cluster configuration on the other hand, which is determined by the entrance channel of the ternary fission experiment matches both with the SD and HD states, and with the largely deformed triaxial state in between.

The triaxial state is of special interest, because it is thought to be related to the molecular resonances of two ground-state-like (oblate)  $^{28}\mathrm{Si}$  clusters in their equator-to-equator configuration. This configuration is allowed in the triaxial state from all cited studies. If the equator-to-equator configuration is not exactly parallel, then other alpha-like binary clusterizations, like e.g.  $^{24}\mathrm{Mg} + ^{32}\mathrm{S},$  are also possible.

The hyperdeformed state both from the alpha-cluster and from our Nilsson-calculation prefers a binary configuration of prolate  $^{28}$ Si clusters with a pole-to-pole configuration. The state from our quasi-dynamical considerations allows  $^{24}$ Mg+ $^{32}$ S as well (again close to the position in which the longest major axes of both nuclei are parallel with the molecular axis). The HD state from alpha-cluster studies does not contain this configuration.

It is an interesting finding that different states can be built up from the same two clusters, like e.g. two oblate (ground-state-like)  $^{28}{\rm Si}$  can result in the  $0\hbar\omega$  prolate deformed sates, the superdeformed state with  $4\hbar\omega$  excitation, as well as the largely-deformed triaxial state with many particle-hole excitation. The difference in these cases is the relative orientation of the two deformed clusters. This observation is a consequence of the fact that the Pauli-principle was taken into account, and no simplifying assumptions were made on the shapes and relative orientations of the clusters.

The energetic preference of the cluster configurations were obtained from binding-energy arguments [12], from the generalized liquid drop model [13], and from calculations based on the Dinuclear System Model [14]. The latter ones were performed both for the pole-to-pole configurations and for the ones derived from the microscopic considerations. The <sup>4</sup>He+core configuration turned out to be the most preferred one, followed by the <sup>8</sup>Be+core one. Then a group of the <sup>12</sup>C, <sup>28</sup>Si, and <sup>16</sup>O clusters come, with close-lying values, but in different order from different calculations. The <sup>24</sup>Mg and <sup>20</sup>Ne turned out to be the least-preferred alpha-like clusters.

The methods we applied here seem to be applicable

in heavier nuclei, too. Symmetry considerations can be helpful in studying both the shape isomers of nuclei, and their clusterizations. As for this latter problem is concerned we think that the preferred cluster configurations are those ones which are favoured by the energetics, and which are Pauli-allowed. From the viewpoint of the application to heavier systems we consider it as a promising sign, that the results of the present method [45] are very similar to the ones from ab initio calculations for the case of the <sup>40</sup>Ca nucleus [46], where the fully microscopic treatment was also applied.

#### Acknowledgment

This work was supported by the OTKA (Grant No K72357), TÁMOP (4.2.1./B-09/1/KONV-2010-0007/IK/IT), Spanish FPA2008-06419-C02-01 project, DGAPA, CONACyT, A. von Humboldt-Foundation, MTA-JINR collaboration (project no 2009/001), and NKTH (Hungarian-Spanish collaboration project no. ES-26/2008).

- [1] J. Cseh, A. Algora, J. Darai, P. O. Hess, Phys. Rev. C 70, 034311 (2004).
- [2] A. Algora, J. Cseh, J. Darai, P. O. Hess, Phys. Lett. B 639, 451 (2006).
- P. Rochford, D. J. Rowe, Phys. Lett. B 210, 5 (1988);
   D. J. Rowe, P. Rochford, J. Repka, J. Math. Phys. 29, 572 (1988).
- [4] J. P. Elliott, Proc. Roy. Soc. A **245**, 128 and 562 (1958).
- [5] J. Cseh, Proc. IV Int. Symp. on Quantum Theory and Symmetries (Varna) (Sofia: Heron Press) p. 918 (2006).
- [6] M. Jarrio, J. L. Wood, and D. J. Rowe, Nucl. Phys. A 528, 409 (1991).
- [7] P. O. Hess, A. Algora, M. Hunyadi, J. Cseh, Eur. Phys. J. A 15, 449 (2002).
- [8] D. J. Rowe, Rep. Prog. Phys. 48, 1419 (1985).
- [9] J. Cseh, J. Darai, W. Sciani, Y. Otani, A. Lepine-Szily, E.A. Benjamim, L.C. Chamon, R. Lichtenthaler, Phys. Rev. C 80, 034320 (2009).
- [10] J. Cseh, J. Darai, A. Algora, H. Yepez-Martinez, P. O. Hess, Rev. Mex. Fis. S. 54 (3) 30 (2008).
- [11] J. Cseh, J. Darai, AIP Conf. Proc. 1098: Fusion08 225 (2008), and references therein.
- [12] B. Buck, A. C. Merchant, S. M. Perez, Few-Body Systems 29, 53 (2000);
  B. Buck, A. C. Merchant, M. J. Horner, and S. M. Perez, Phys. Rev. C61 024314 (2000).
- [13] G. Royer, B. Remaud, Nucl. Phys. A 444 477 (1985).
- [14] V.V. Volkov, Phys. Rep. 44, 93 (1978); Deep inelastic nuclei reactions (Energoizdat, Moscow, 1982).
- [15] T. M. Schneidman et al., Phys. Lett. B 526, 322 (2002).
- [16] D. Rudolph et al., Phys. Rev. Lett. 82 3763 (1999).
- [17] E. Ideguchi et al., Phys. Rev. Lett. 87 222501 (2001);
   C.J. Chiara et al., Phys. Rev. C67 041303 (2003).

- [18] R.R. Betts, S.B. DiCenzo, J.F. Petersen, Phys. Rev. Lett. 43 253 (1979).
- [19] B.K. Dichter, P.D. Parker, S.J. Sanders, R.R. Betts, S. Saini, Phys. Rev. C 35 1304 (1987).
- [20] C. Beck et al., Phys. Rev. C 63 014607 (2000).
- [21] W. von Oertzen et al., Eur. Phys. Jour. A36 279 (2008).
- [22] S.E. Larsson, G. Leander, I. Ragnarsson, N.G. Alenius, Nucl. Phys. A49 77 (1976).
- [23] T. Bengtsson, M.E. Faber, G. Leander, P. Möller, M. Ploszajczak, I. Ragnarsson, S. Aberg, Phys. Scr. 24 200 (1981).
- [24] R. Maas, W. Scheid, J. Phys. G18 707 (1992).
- [25] E. Uegaki, Y. Abe, Phys. Lett. C340 143 (1994).
- [26] J. Zhang, A. C. Merchant, W. D. M. Rae, Phys. Rev. C49 562 (1994).
- [27] R.K. Gupta, S.K. Patra, P.D. Stevenson, C. Beck, W. Greiner, J. Phys. G35 075106 (2008).
- [28] E.P. Wigner Phys. Rev. **51**, 106 (1937).
- [29] M.Harvey, Proc. 2nd Int. Conf. on Clustering Phenomena in Nuclei, (College Park) USDERA report ORO-4856-26 p. 549 (1975).
- [30] A. Algora and J. Cseh, J. Phys. G: Nucl. Part. Phys.22 L39 (1996).
- [31] G. Audi, A.H. Wapstra, and C. Thibault, Nucl. Phys. A 729, 337 (2003).
- [32] G. Royer, J. Phys. G **21** 249 (1995).
- [33] G. Royer, C. Bonilla, and R. A. Gherghescu, Phys. Rev. C 67 034315 (2003).
- [34] D. Scharnweber, W. Greiner, U. Mosel, Nucl. Phys. A 164 257 (1971).
- [35] R. A. Gherghescu, Phys. Rev. C 67 014309 (2003).
- [36] R. A. Gherghescu, W. Greiner, G. Münzenberg, Phys. Rev. C 68 054314 (2003).

- [37] W. Greiner, J.Y. Park, and W. Scheid, *Nuclear Molecules* (World Scientific, Singapore, 1995).
- [38] T.M. Shneidman, G.G. Adamian, N.V. Antonenko, R.V. Jolos, and W. Scheid, Phys. Lett. B 526, 322 (2002); Phys. Rev. C 67, 014313 (2003).
- [39] G.G. Adamian, N.V. Antonenko, R.V. Jolos, Yu.V. Palchikov, and W. Scheid, Phys. Rev. C 67, 054303 (2003); ibid 69, 054310 (2004).
- $[40]\,$  G.G. Adamian et~al., Acta Phys. Pol. B  $\mathbf{34},$  2147 (2003).
- [41] G.G. Adamian, N.V. Antonenko, S.P. Ivanova, R.V. Jolos, O.I. Melnikova, Int. J. Mod. Phys. E 5, 191 (1996).
- [42] S. Raman, C.W. Nester, and P. Tikkanen, At. Data and Nucl. Data Tables **78**, 1 (2001).
- [43] A.B. Migdal, Theory of finite fermi systems and properties of atomic nuclei (Nauka, Moscow, 1982).
- [44] A.S. Zubov et al., Phys. Rev. C 81 024607 (2010).
- [45] J. Cseh, J. Darai, N.V. Antonenko, A. Algora, P.O. Hess, R.V. Jolos, W. Scheid, Rev. Mex. Fis. S. 52 (4) 11 (2006).
- [46] Y. Kanada-Enyo, M. Kimura, H. Horiuchi, AIP Conf. Proc. 644 188 (2003).