

Search for anomalous weak dipole moments of the τ lepton

A. Heister, S. Schael, R. Barate, I. de Bonis, D. Decamp, C. Goy, J P. Lees, E. Merle, M N. Minard, B. Pietrzyk, et al.

▶ To cite this version:

A. Heister, S. Schael, R. Barate, I. de Bonis, D. Decamp, et al.. Search for anomalous weak dipole moments of the τ lepton. European Physical Journal C: Particles and Fields, 2003, 30, pp.291-304. in 2p3-00021505

HAL~Id:~in 2p 3-00021505 https://in 2p 3.hal.science/in 2p 3-00021505v 1

Submitted on 17 Nov 2003

HAL is a multi-disciplinary open access archive for the deposit and dissemination of scientific research documents, whether they are published or not. The documents may come from teaching and research institutions in France or abroad, or from public or private research centers.

L'archive ouverte pluridisciplinaire **HAL**, est destinée au dépôt et à la diffusion de documents scientifiques de niveau recherche, publiés ou non, émanant des établissements d'enseignement et de recherche français ou étrangers, des laboratoires publics ou privés.

EUROPEAN ORGANIZATION FOR NUCLEAR RESEARCH (CERN)

CERN-EP/2002 - 068 September 23, 2002

Search for anomalous weak dipole moments of the τ lepton

The ALEPH Collaboration ¹

Abstract

The anomalous weak dipole moments of the τ lepton are measured in a data sample collected by ALEPH from 1990 to 1995 corresponding to an integrated luminosity of 155 pb⁻¹. Tau leptons produced in the reaction $e^+e^- \to \tau^+\tau^-$ at energies close to the Z mass are studied using their semileptonic decays to π , ρ , $a_1 \to \pi 2\pi^0$ or $a_1 \to 3\pi$. The real and imaginary components of both the anomalous weak magnetic dipole moment and the CP-violating anomalous weak electric dipole moment, Re μ_{τ} , Im μ_{τ} , Re d_{τ} and Im d_{τ} , are measured simultaneously by means of a likelihood fit built from the full differential cross section. No evidence of new physics is found. The following bounds are obtained (95% CL): $|\text{Re}\,\mu_{\tau}| < 1.14 \times 10^{-3}$, $|\text{Im}\,\mu_{\tau}| < 2.65 \times 10^{-3}$, $|\text{Re}\,d_{\tau}| < 0.91 \times 10^{-3}$, and $|\text{Im}\,d_{\tau}| < 2.01 \times 10^{-3}$.

To be submitted to The European Physical Journal C

¹See next pages for the list of authors.

The ALEPH Collaboration

- A. Heister, S. Schael
 - Physikalisches Institut das RWTH-Aachen, D-52056 Aachen, Germany
- R. Barate, I. De Bonis, D. Decamp, C. Goy, J.-P. Lees, E. Merle, M.-N. Minard, B. Pietrzyk Laboratoire de Physique des Particules (LAPP), IN²P³-CNRS, F-74019 Annecy-le-Vieux Cedex, France
- S. Bravo, M.P. Casado, M. Chmeissani, J.M. Crespo, E. Fernandez, M. Fernandez-Bosman, Ll. Garrido, ¹⁵ M. Martinez, A. Pacheco, H. Ruiz
 - Institut de Física d'Altes Energies, Universitat Autònoma de Barcelona, E-08193 Bellaterra (Barcelona), Spain⁷
- A. Colaleo, D. Creanza, M. de Palma, G. Iaselli, G. Maggi, M. Maggi, S. Nuzzo, A. Ranieri, G. Raso, ²³ F. Ruggieri, G. Selvaggi, L. Silvestris, P. Tempesta, A. Tricomi, G. Zito

 Dipartimento di Fisica, INFN Sezione di Bari, I-70126 Bari, Italy
- X. Huang, J. Lin, Q. Ouyang, T. Wang, Y. Xie, R. Xu, S. Xue, J. Zhang, L. Zhang, W. Zhao Institute of High Energy Physics, Academia Sinica, Beijing, The People's Republic of China⁸
- D. Abbaneo, P. Azzurri, O. Buchmüller, ²⁵ M. Cattaneo, F. Cerutti, B. Clerbaux, ²⁸ H. Drevermann, R.W. Forty, M. Frank, F. Gianotti, J.B. Hansen, J. Harvey, D.E. Hutchcroft, P. Janot, B. Jost, M. Kado, ²⁷ P. Mato, A. Moutoussi, F. Ranjard, L. Rolandi, D. Schlatter, O. Schneider, ² G. Sguazzoni, W. Tejessy, F. Teubert, A. Valassi, I. Videau, J. Ward
 - European Laboratory for Particle Physics (CERN), CH-1211 Geneva 23, Switzerland
- F. Badaud, A. Falvard, ²² P. Gay, P. Henrard, J. Jousset, B. Michel, S. Monteil, J-C. Montret, D. Pallin, P. Perret Laboratoire de Physique Corpusculaire, Université Blaise Pascal, IN²P³-CNRS, Clermont-Ferrand, F-63177 Aubière, France
- J.D. Hansen, J.R. Hansen, P.H. Hansen, B.S. Nilsson $\label{eq:Niels} \textit{Niels Bohr Institute}, \ DK\text{-}2100 \ Copenhagen, \ Denmark^9$
- A. Kyriakis, C. Markou, E. Simopoulou, A. Vayaki, K. Zachariadou Nuclear Research Center Demokritos (NRCD), GR-15310 Attiki, Greece
- A. Blondel, ¹² G. Bonneaud, J.-C. Brient, A. Rougé, M. Rumpf, M. Swynghedauw, M. Verderi, H. Videau
 - Laboratoire Leprince-Ringuet, Ecole Polytechnique, IN²P³-CNRS, F-91128 Palaiseau Cedex, France
- V. Ciulli, E. Focardi, G. Parrini
 - Dipartimento di Fisica, Università di Firenze, INFN Sezione di Firenze, I-50125 Firenze, Italy
- A. Antonelli, M. Antonelli, G. Bencivenni, F. Bossi, G. Capon, V. Chiarella, P. Laurelli, G. Mannocchi, G.P. Murtas, L. Passalacqua, M. Pepe-Altarelli⁴
 - Laboratori Nazionali dell'INFN (LNF-INFN), I-00044 Frascati, Italy
- J.G. Lynch, P. Negus, V. O'Shea, C. Raine,⁶ A.S. Thompson
 Department of Physics and Astronomy, University of Glasgow, Glasgow G12 8QQ, United Kingdom¹⁰
- S. Wasserbaech
 - Department of Physics, Haverford College, Haverford, PA 19041-1392, U.S.A.
- R. Cavanaugh,²¹ C. Geweniger, P. Hanke, V. Hepp, E.E. Kluge, A. Putzer, H. Stenzel, K. Tittel, M. Wunsch¹⁹

Kirchhoff-Institut für Physik, Universität Heidelberg, D-69120 Heidelberg, Germany¹⁶

R. Beuselinck, D.M. Binnie, W. Cameron, P.J. Dornan, M. Girone, N. Marinelli, J.K. Sedgbeer, J.C. Thompson¹⁴

Department of Physics, Imperial College, London SW7 2BZ, United Kingdom¹⁰

V.M. Ghete, P. Girtler, E. Kneringer, D. Kuhn, G. Rudolph Institut für Experimentalphysik, Universität Innsbruck, A-6020 Innsbruck, Austria¹⁸

E. Bouhova-Thacker, C.K. Bowdery, A.J. Finch, F. Foster, G. Hughes, R.W.L. Jones, M.R. Pearson, N.A. Robertson

Department of Physics, University of Lancaster, Lancaster LA1 4YB, United Kingdom¹⁰

- K. Jakobs, K. Kleinknecht, B. Renk, H.-G. Sander, H. Wachsmuth, C. Zeitnitz Institut für Physik, Universität Mainz, D-55099 Mainz, Germany¹⁶
- A. Bonissent, P. Coyle, O. Leroy, P. Payre, D. Rousseau, M. Talby

 Centre de Physique des Particules, Université de la Méditerranée, IN²P³-CNRS, F-13288 Marseille,
 France
- F. Ragusa

Dipartimento di Fisica, Università di Milano e INFN Sezione di Milano, I-20133 Milano, Italy

A. David, H. Dietl, G. Ganis, ²⁶ K. Hüttmann, G. Lütjens, W. Männer, H.-G. Moser, R. Settles, W. Wiedenmann, G. Wolf

Max-Planck-Institut für Physik, Werner-Heisenberg-Institut, D-80805 München, Germany¹⁶

J. Boucrot, O. Callot, M. Davier, L. Duflot, J.-F. Grivaz, Ph. Heusse, A. Jacholkowska, ²⁴ J. Lefrançois, J.-J. Veillet, C. Yuan

 $Laboratoire \ de \ l'Accélérateur \ Linéaire, \ Universit\'e \ de \ Paris-Sud, \ IN^2P^3-CNRS, \ F-91898 \ Orsay \ Cedex, \\ France$

- G. Bagliesi, T. Boccali, L. Foà, A. Giammanco, A. Giassi, F. Ligabue, A. Messineo, F. Palla, G. Sanguinetti, A. Sciabà, R. Tenchini, A. Venturi, P.G. Verdini

 Dipartimento di Fisica dell'Università, INFN Sezione di Pisa, e Scuola Normale Superiore, I-56010

 Pisa, Italy
- G.A. Blair, G. Cowan, M.G. Green, T. Medcalf, A. Misiejuk, J.A. Strong, P. Teixeira-Dias,
 Department of Physics, Royal Holloway & Bedford New College, University of London, Egham, Surrey
 TW20 OEX, United Kingdom¹⁰
- R.W. Clifft, T.R. Edgecock, P.R. Norton, I.R. Tomalin

 Particle Physics Dept., Rutherford Appleton Laboratory, Chilton, Didcot, Oxon OX11 OQX, United Kingdom¹⁰
- B. Bloch-Devaux, P. Colas, E. Lançon, M.-C. Lemaire, E. Locci, P. Perez, J. Rander, J.-P. Schuller, B. Vallage CEA, DAPNIA/Service de Physique des Particules, CE-Saclay, F-91191 Gif-sur-Yvette Cedex, France¹⁷
- N. Konstantinidis, A.M. Litke, G. Taylor

 Institute for Particle Physics, University of California at Santa Cruz, Santa Cruz, CA 95064, USA¹³
- C.N. Booth, S. Cartwright, F. Combley, M. Lehto, L.F. Thompson

 Department of Physics, University of Sheffield, Sheffield S3 7RH, United Kingdom 10
- A. Böhrer, S. Brandt, C. Grupen, A. Ngac, G. Prange, Fachbereich Physik, Universität Siegen, D-57068 Siegen, Germany¹⁶
- G. Giannini
 Dipartimento di Fisica, Università di Trieste e INFN Sezione di Trieste, I-34127 Trieste, Italy
- J. Rothberg

Experimental Elementary Particle Physics, University of Washington, Seattle, WA 98195 U.S.A.

S.R. Armstrong, K. Berkelman, K. Cranmer, D.P.S. Ferguson, Y. Gao, ²⁰ S. González, O.J. Hayes, H. Hu, S. Jin, J. Kile, P.A. McNamara III, J. Nielsen, Y.B. Pan, J.H. von Wimmersperg-Toeller, W. Wiedenmann, J. Wu, Sau Lan Wu, X. Wu, G. Zobernig

Department of Physics, University of Wisconsin, Madison, WI 53706, USA¹¹

G. Dissertori

Institute for Particle Physics, ETH Hönggerberg, 8093 Zürich, Switzerland.

¹Also at CERN, 1211 Geneva 23, Switzerland.

²Now at Université de Lausanne, 1015 Lausanne, Switzerland.

³Also at Dipartimento di Fisica di Catania and INFN Sezione di Catania, 95129 Catania, Italy.

⁴Now at CERN, 1211 Geneva 23, Switzerland.

⁵Also Istituto di Cosmo-Geofisica del C.N.R., Torino, Italy.

⁶Deceased.

⁷Supported by CICYT, Spain.

⁸Supported by the National Science Foundation of China.

⁹Supported by the Danish Natural Science Research Council.

¹⁰Supported by the UK Particle Physics and Astronomy Research Council.

¹¹Supported by the US Department of Energy, grant DE-FG0295-ER40896.

¹²Now at Departement de Physique Corpusculaire, Université de Genève, 1211 Genève 4, Switzerland.

¹³Supported by the US Department of Energy, grant DE-FG03-92ER40689.

¹⁴Supported by the Leverhulme Trust.

¹⁵Permanent address: Universitat de Barcelona, 08208 Barcelona, Spain.

¹⁶Supported by Bundesministerium für Bildung und Forschung, Germany.

¹⁷Supported by the Direction des Sciences de la Matière, C.E.A.

¹⁸Supported by the Austrian Ministry for Science and Transport.

¹⁹Now at SAP AG, 69185 Walldorf, Germany.

²⁰Also at Department of Physics, Tsinghua University, Beijing, The People's Republic of China.

²¹Now at University of Florida, Department of Physics, Gainesville, Florida 32611-8440, USA

²²Now at Groupe d'Astroparticules de Montpellier, Université de Montpellier II, 34095, Montpellier, France

²³Also at Dipartimento di Fisica e Tecnologie Relative, Università di Palermo, Palermo, Italy.

²⁴Also at Groupe d'Astroparticules de Montpellier, Université de Montpellier II, 34095, Montpellier, France.

²⁵Now at SLAC, Stanford, CA 94309, U.S.A.

²⁶Now at INFN Sezione di Roma II, Dipartimento di Fisica, Universitá di Roma Tor Vergata, 00133 Roma, Italy.

²⁷Now at Fermilab, PO Box 500, MS 352, Batavia, IL 60510, USA.

²⁸Now at Institut Inter-universitaire des Hautes Energies (IIHE), CP 230, Université Libre de Bruxelles, 1050 Bruxelles, Belgique.

1 Introduction

The anomalous weak dipole moments of the τ lepton are the tensorial couplings of the $Z\tau^+\tau^-$ vertex. They are zero to first order in the Standard Model (SM). Two types of anomalous weak dipole moments can be distinguished: the magnetic term μ_{τ} and the CP-violating electric term d_{τ} . Here, both the real and the imaginary components of each anomalous weak dipole moment are explored, i.e. Re μ_{τ} , Im μ_{τ} , Re d_{τ} and Im d_{τ} . Radiative corrections in the SM provide nonzero predictions for μ_{τ} and d_{τ} [1, 2] which are below the present experimental sensitivity. This opens the possibility to look for deviations from the SM.

There have been many searches for the CP-violating anomalous weak electric dipole moment of the τ since the beginning of LEP [3-5]. In addition, limits on the anomalous weak magnetic dipole moment were obtained more recently [5].

In this analysis, the previous ALEPH result on Re d_{τ} [3] is updated, and Re μ_{τ} , Im μ_{τ} and Im d_{τ} are determined for the first time in ALEPH. The data sample was collected with the ALEPH detector from 1990 to 1995 at energies around the Z resonance and corresponds to an integrated luminosity of 155 pb⁻¹. Tau leptons are generated in the reaction $e^+e^- \to \tau^+\tau^-$ at LEP. The method to extract the anomalous weak dipole moments is based on a maximum likelihood fit to the data taking into account all τ spin terms explicitly, including correlations. This is the first time that the complete differential cross section for the production and decay of the τ leptons is considered to estimate the τ anomalous weak dipole moments. The most important semileptonic decays are used: π , ρ , $a_1 \to \pi 2\pi^0$ and $a_1 \to 3\pi$. The τ spin information is recovered using optimal polarimeters which are different for each decay. The selection and particle identification make use of tools already developed in previous analyses [6-9].

The text is organized as follows. The theoretical framework is introduced in Section 2. The most important ALEPH subdetectors for this analysis are covered in Section 3. The data analysis procedure is explained in Section 4, emphasizing the new features of the analysis. The more relevant systematic uncertainties are then discussed in Section 5. The results and conclusions are presented in Section 6.

2 Theoretical framework

2.1 Production cross section

The currents assumed for photon and Z exchange in $e^+e^- \to \tau^+\tau^-$ production are

$$\Gamma_f^{\mu(\gamma)} = iQ_f e \gamma^{\mu}, \quad \text{with } f = e, \tau ,$$

$$\Gamma_e^{\mu(Z)} = ie \left[v_e \gamma^{\mu} - a_e \gamma^{\mu} \gamma_5 \right] ,$$

$$\Gamma_\tau^{\mu(Z)} = ie \left[v_\tau \gamma^{\mu} - a_\tau \gamma^{\mu} \gamma_5 + i \frac{\mu_\tau}{2m_\tau} \sigma^{\mu\nu} q_\nu + \frac{d_\tau}{2m_\tau} \gamma_5 \sigma^{\mu\nu} q_\nu \right] ,$$
(1)

where Q_f e is the fermion charge; a_e , a_τ , v_e and v_τ are the axial vector and vector couplings of the SM; μ_τ and d_τ are the anomalous weak magnetic and anomalous weak electric dipole moments

of the τ . In the previous expression both anomalous weak dipole moments are dimensionless quantities. However, the anomalous weak electric dipole moment is often quoted in the literature in units of e cm, by defining the contribution of this dipole moment to the current as $id_{\tau}\gamma_{5}\sigma^{\mu\nu}q_{\nu}$. These different notations are related by the conversion factor $e/2m_{\tau}=5.552\times 10^{-15}e$ cm.

Using the currents in Eq. 1, the differential cross section can be expressed as [10]

$$\frac{d\sigma}{d\cos\theta_{\tau}}(\vec{s}_{1},\vec{s}_{2}) = R_{00} + \sum_{\mu=1,3} R_{\mu 0} s_{1}^{\mu} + \sum_{\nu=1,3} R_{0\nu} s_{2}^{\nu} + \sum_{\mu,\nu=1,3} R_{\mu\nu} s_{1}^{\mu} s_{2}^{\nu}. \tag{2}$$

The $R_{\mu\nu}$ terms are functions of the fermion couplings and of the τ production angle θ_{τ} ; \vec{s}_1 and \vec{s}_2 are unit vectors chosen as the quantisation axes for the spin measurement of the τ^+ and the τ^- , respectively, in their corresponding rest frames.

The following reference frame has been chosen: the z axis is in the outgoing τ^+ direction and the incoming e^+ is in the yz plane. The x component is therefore normal to the production plane. The y component is called transverse.

Several $R_{\mu\nu}$ terms have been already measured by ALEPH. Defining $(R_{\mu\nu})_{\pm} \equiv (R_{\mu\nu} \pm R_{\nu\mu})$, these terms are the following:

- $R_{00} = d\sigma / d \cos \theta_{\tau}$ [11],
- $(R_{03})_+/R_{00} = P_{\tau}(\cos\theta_{\tau})$ is the longitudinal polarisation of the τ [9],
- $R_{22}/R_{00} = -R_{11}/R_{00}$ are the transverse-transverse and normal-normal spin correlations [12],
- $(R_{21})_+/R_{00}$ are the transverse-normal spin correlations [12].

The $R_{\mu\nu}$ terms most sensitive to Re μ_{τ} , Im μ_{τ} , Re d_{τ} and Im d_{τ} are presented below. These terms are obtained from Ref. [10] after some algebra. The SM contributions are separated from the anomalous (anm) contributions.

Re μ_{τ} :

$$(R_{02})_{+}\Big|_{SM} \propto \frac{2}{\gamma_{\tau}} \sin \theta_{\tau} |v_{\tau}|^{2} Re(v_{e} a_{e}^{*}) + \frac{1}{\gamma_{\tau}} \sin \theta_{\tau} \cos \theta_{\tau} (|a_{e}|^{2} + |v_{e}|^{2}) Re(v_{\tau} a_{\tau}^{*})$$

$$(R_{02})_{+}\Big|_{anm} \propto \gamma_{\tau} \sin \theta_{\tau} \cos \theta_{\tau} (|a_{e}|^{2} + |v_{e}|^{2}) Re(a_{\tau} \mu_{\tau}^{*})$$

$$+ \frac{2(\gamma_{\tau}^{2} + 1)}{\gamma_{\tau}} \sin \theta_{\tau} Re(v_{e} a_{e}^{*}) Re(v_{\tau} \mu_{\tau}^{*}) + 2\gamma_{\tau} \sin \theta_{\tau} Re(v_{e} a_{e}^{*}) |\mu_{\tau}|^{2}$$
(3)

$$(R_{32})_{+}\Big|_{SM} \propto \frac{2}{\gamma_{\tau}} \sin \theta_{\tau} \, Re(v_{e}a_{e}^{*}) Re(v_{\tau}a_{\tau}^{*}) + \frac{1}{\gamma_{\tau}} \sin \theta_{\tau} \, \cos \theta_{\tau} \, (|a_{e}|^{2} + |v_{e}|^{2}) |v_{\tau}|^{2}$$

$$(R_{32})_{+}\Big|_{anm} \propto \frac{\gamma_{\tau}^{2} + 1}{\gamma_{\tau}} \sin \theta_{\tau} \, \cos \theta_{\tau} \, (|a_{e}|^{2} + |v_{e}|^{2}) Re(v_{\tau}\mu_{\tau}^{*})$$

$$+ 2\gamma_{\tau} \sin \theta_{\tau} \, Re(v_{e}a_{e}^{*}) Re(a_{\tau}\mu_{\tau}^{*}) + \gamma_{\tau} \sin \theta_{\tau} \, \cos \theta_{\tau} \, (|a_{e}|^{2} + |v_{e}|^{2}) |\mu_{\tau}|^{2}$$

$$(4)$$

 $\operatorname{Im} \mu_{\tau}$:

$$(R_{31})_{+}\Big|_{SM} \propto \frac{1}{\gamma_{\tau}} \sin \theta_{\tau} \cos \theta_{\tau} (|a_{e}|^{2} + |v_{e}|^{2}) Im(v_{\tau}^{*} a_{\tau})$$

$$(R_{31})_{+}\Big|_{anm} \propto \gamma_{\tau} \sin \theta_{\tau} \cos \theta_{\tau} (|a_{e}|^{2} + |v_{e}|^{2}) Im(a_{\tau} \mu_{\tau}^{*})$$

$$+ \frac{2(\gamma_{\tau}^{2} - 1)}{\gamma_{\tau}} \sin \theta_{\tau} Re(v_{e} a_{e}^{*}) Im(v_{\tau} \mu_{\tau}^{*})$$
(5)

$$(R_{01})_{+}\Big|_{SM} \propto \frac{2}{\gamma_{\tau}} \sin \theta_{\tau} Re(v_{e}a_{e}^{*}) Im(v_{\tau}^{*}a_{\tau})$$

$$(R_{01})_{+}\Big|_{anm} \propto \frac{\gamma_{\tau}^{2} - 1}{\gamma_{\tau}} \sin \theta_{\tau} \cos \theta_{\tau} (|a_{e}|^{2} + |v_{e}|^{2}) Im(v_{\tau}\mu_{\tau}^{*})$$

$$+ 2\gamma_{\tau} \sin \theta_{\tau} Re(v_{e}a_{e}^{*}) Im(a_{\tau}\mu_{\tau}^{*})$$
(6)

Re d_{τ} :

$$(R_{01})_{-}\Big|_{\text{SM}} \propto 0$$

$$(R_{01})_{-}\Big|_{\text{anm}} \propto -\gamma_{\tau} \sin \theta_{\tau} \cos \theta_{\tau} \left(|a_{e}|^{2} + |v_{e}|^{2}\right) Re(a_{\tau}d_{\tau}^{*})$$

$$-2\gamma_{\tau} \sin \theta_{\tau} Re(v_{e}a_{e}^{*}) \left[Re(v_{\tau}d_{\tau}^{*}) + Re(\mu_{\tau}d_{\tau}^{*})\right]$$

$$(7)$$

$$(R_{31})_{-}\Big|_{SM} \propto 0$$

$$(R_{31})_{-}\Big|_{anm} \propto -\gamma_{\tau} \sin \theta_{\tau} \cos \theta_{\tau} (|a_{e}|^{2} + |v_{e}|^{2}) \left[Re(v_{\tau}d_{\tau}^{*}) + Re(\mu_{\tau}d_{\tau}^{*}) \right] - 2\gamma_{\tau} \sin \theta_{\tau} Re(v_{e}a_{e}^{*}) Re(a_{\tau}d_{\tau}^{*})$$
(8)

 $\operatorname{Im} d_{\tau}$:

$$\begin{aligned}
(R_{32})_{-}\big|_{\text{SM}} &\propto 0 \\
(R_{32})_{-}\big|_{\text{anm}} &\propto \gamma_{\tau} \sin \theta_{\tau} \cos \theta_{\tau} \left(|a_{e}|^{2} + |v_{e}|^{2}\right) Im(a_{\tau}d_{\tau}^{*}) \\
&+ 2\gamma_{\tau} \sin \theta_{\tau} Re(v_{e}a_{e}^{*}) \left[Im(v_{\tau}d_{\tau}^{*}) + Im(\mu_{\tau}d_{\tau}^{*})\right]
\end{aligned} \tag{9}$$

$$\begin{aligned}
(R_{02})_{-}\big|_{\text{SM}} &\propto 0 \\
(R_{02})_{-}\big|_{\text{anm}} &\propto \gamma_{\tau} \sin \theta_{\tau} \cos \theta_{\tau} \left(|a_{e}|^{2} + |v_{e}|^{2}\right) \left[Im(v_{\tau}d_{\tau}^{*}) + Im(\mu_{\tau}d_{\tau}^{*})\right] \\
&+ 2\gamma_{\tau} \sin \theta_{\tau} Re(v_{e}a_{e}^{*})Im(a_{\tau}d_{\tau}^{*})
\end{aligned} (10)$$

Taking into account that $a_l \gg v_l$, the terms can be ordered in sensitivity, and the most sensitive term for each anomalous weak dipole moment is presented first. The quantity γ_{τ} is computed as

 $\sqrt{s}/2m_{\tau}$. The photon exchange terms are omitted from these expressions for simplicity, although they are taken into account in the final results.

The anomalous weak dipole moments are extracted including all $R_{\mu\nu}$ terms in a maximum likelihood fit. In this analysis $(R_{31})_+$, the most sensitive term to Im μ_{τ} , is used for the first time as proposed in Ref. [13]. The terms $(R_{02})_+$, $(R_{01})_-$ and $(R_{32})_-$ were previously used in other measurements of the anomalous weak dipole moments.

2.2 Tau decay

For each τ decay mode, the differential partial width of a polarised τ is written as

$$d\Gamma(\vec{s}) = W(1 + \vec{h} \cdot \vec{s}) dX, \qquad (11)$$

using the expressions for W and \vec{h} from the TAUOLA Monte Carlo program [14]; W is the differential partial width of an unpolarised τ , and the \vec{h} vector is the polarimeter of the particular decay mode considered. Both W and \vec{h} depend on the four-momenta of the final state particles in the τ rest frame, and they are different for each decay topology. The simplest expressions are those of the τ decay into π . In this case, \vec{h}_{π} is proportional to the π momentum in the τ rest frame and W_{π} is a constant. In the above equation, X is a set of independent variables describing the full decay configuration. The number of elements of the set depends on the number of particles in the final state. The set X_{π} denotes the set of variables expressing the π direction in the τ rest frame.

In this analysis, the expressions for W and \vec{h} allow the spin information for all the τ decays to be recovered optimally.

2.3 The full differential cross section

Once the production cross section and the partial decays are introduced, the full differential cross section of $e^+e^- \to \tau^+\tau^- \to x_1^+x_2^-\bar{\nu}_\tau\nu_\tau$ is built following Refs. [15, 16], namely

$$\frac{d\sigma}{d\cos\theta_{\tau}dX_{1}dX_{2}} = 4\frac{W_{1}}{\Gamma_{\tau}}\frac{W_{2}}{\Gamma_{\tau}}\left[R_{00} + \sum_{\mu=1,3}R_{\mu0}h_{1}^{\mu} + \sum_{\nu=1,3}R_{0\nu}h_{2}^{\nu} + \sum_{\mu,\nu=1,3}R_{\mu\nu}h_{1}^{\mu}h_{2}^{\nu}\right]. \tag{12}$$

In this equation Γ_{τ} is the total τ width, X_1 and X_2 are the sets of independent variables, and \vec{h}_1 and \vec{h}_2 are the polarimeters for the decay of the τ^+ and the τ^- , respectively.

With the definitions $\bar{R}_{\mu\nu} = R_{\mu\nu}/R_{00}$, $H^{\mu} = Wh^{\mu}/\Gamma_{\tau}$ ($\mu, \nu = 0, ..., 3$), and $h^{0} = 1$, the likelihood of an event with the final state topology ij is written as

$$L_{ij}(\mu_{\tau}, d_{\tau} | \theta_{\tau}, W_{1}, \cos \theta_{h_{1}}, \phi_{h_{1}}, W_{2}, \cos \theta_{h_{2}}, \phi_{h_{2}}) = \sum_{\mu, \nu = 0, \dots, 3} \bar{R}_{\mu\nu}(\mu_{\tau}, d_{\tau}, \theta_{\tau}) H_{i}^{\mu}(W_{1}, \cos \theta_{h_{1}}, \phi_{h_{1}}) H_{j}^{\nu}(W_{2}, \cos \theta_{h_{2}}, \phi_{h_{2}}) .$$

$$(13)$$

The indices (i, j) refer to the decay mode of each τ , with $i, j = \pi, \rho, \pi 2\pi^0, 3\pi$, and the quantities $(W_1, \cos \theta_{h_1}, \phi_{h_1})$ and $(W_2, \cos \theta_{h_2}, \phi_{h_2})$ are the observables related to the decay of the τ^+ and

the τ^- , respectively. The angles $(\theta_{h_1}, \phi_{h_1}, \theta_{h_2}, \phi_{h_2})$ are the polar and azimuthal angles of the polarimeters of each τ , in the reference frame introduced in Section 2.1. The above likelihood is also a function of the centre-of-mass energy. The distributions of the hemisphere observables W and $\cos \theta_h$ are presented in Figs. 1 and 2.

This likelihood fulfills the normalisation condition

$$\sum_{ij} \int L_{ij}(\mu_{\tau}, d_{\tau}|\theta_{\tau}, W_1, \cos\theta_{h_1}, \phi_{h_1}, W_2, \cos\theta_{h_2}, \phi_{h_2}) dX_1 dX_2 = 1.$$
 (14)

This is the integral over all possible decay parameters and all possible decay topologies ij for a given $e^+e^- \to \tau^+\tau^-$ event. The normalisation is such that the likelihood depends only upon the net spin polarisation of the produced τ pairs, and not upon $R_{00} = d\sigma/d\cos\theta_{\tau}$.

3 Apparatus

The ALEPH detector is described in detail in [17] and its performance in [18].

Charged particles are measured with a high resolution silicon vertex detector (VDET), a cylindrical drift chamber (ITC), and a large time projection chamber (TPC). The momentum resolution in the axial magnetic field of 1.5 T provided by a superconducting solenoid is $\Delta p/p^2 = 0.6 \times 10^{-3} (\text{GeV}/c)^{-1}$ for high momentum tracks. The impact parameter resolutions for high momentum tracks with hits in all three subdetectors are $\sigma_{r\phi} = 23 \,\mu\text{m}$ and $\sigma_z = 28 \,\mu\text{m}$.

The tracking devices are surrounded by the electromagnetic calorimeter (ECAL), which is a highly segmented lead/proportional-wire-chamber calorimeter. The calorimeter is read out via cathode pads arranged in projective towers covering $0.9^{\circ} \times 0.9^{\circ}$ in solid angle and summing the deposited energy in three sections of depth. A second readout is provided by the signals from the anode wires. The energy resolution is $\sigma/E = 0.009 + 0.18/\sqrt{E(\text{GeV})}$.

The ECAL is inside the solenoid, which is followed by the hadron calorimeter (HCAL). Hadronic showers are sampled by 23 planes of streamer tubes giving a digital hit pattern and an analog signal on pads, which are also arranged in projective towers. This calorimeter is used in this analysis to discriminate between pions and muons. Outside the HCAL there are two layers of muon chambers providing additional information for μ identification.

4 Data analysis

4.1 Selection and decay classification

Events from $Z \to \tau^+\tau^-$ are retained using a global selection in which each event is divided into two hemispheres along the thrust axis. The selection is that used in the ALEPH measurement of $P_{\tau}(\cos \theta_{\tau})$ with the τ direction method [9]. Additional information can be found in [8] and references therein.

The charged particle identification is based on a likelihood method which assigns a set of probabilities to each particle. A detailed description of the method can be found in Refs. [6, 7].

The probability set for each particle is obtained from (i) the specific ionisation dE/dx in the TPC, (ii) the longitudinal and transverse shower profiles in ECAL near the extrapolated track and (iii) the energy and average shower width in HCAL, together with the number out of the last ten of HCAL planes that fired and the number of hits in the muon chambers.

The photon and π^0 reconstruction is performed with a likelihood method which first distinguishes between genuine and fake photons produced by hadronic interactions in ECAL or by electromagnetic shower fluctuations [8]. All photon pairs in each hemisphere are then assigned a probability of being generated by a π^0 . High energy π^0 with overlapping showers are reconstructed through an analysis of the spatial energy deposition in the ECAL towers. All the remaining single photons are considered and those with a high probability of being a genuine photon are selected as π^0 candidates. Finally, photon conversions are identified following the procedure described in [8]. They are added to the list of good photons and are included in the π^0 reconstruction.

The τ decay classification depends on the number of charged tracks and their identification, and on the number of reconstructed π^0 . It follows the classification for the measurement of $P_{\tau}(\cos \theta_{\tau})$ with the τ direction method, described in [9] and the references therein.

The τ selection efficiencies and the background fractions for the data, presented in Table 1, are estimated from the Monte Carlo simulation. Only statistical errors are quoted. In this data sample the only relevant contamination arises from $\tau^+\tau^-$ events with misidentified decay modes (τ background).

Table 1: Selection efficiencies and τ background for the different decay channels, obtained from the Monte Carlo simulation and presented with statistical errors only. For this table all identified events are retained.

	E.G.; (M)	D 1 1 (04)
τ decay	Efficiency (%)	τ Background (%)
π - π	57.57 ± 0.39	24.18 ± 0.39
π - $\pi\pi^0$	58.39 ± 0.19	21.44 ± 0.18
π - $\pi 2\pi^0$	50.36 ± 0.31	34.09 ± 0.34
π - 3π	54.29 ± 0.31	16.42 ± 0.28
$\pi\pi^0$ - $\pi\pi^0$	59.76 ± 0.19	19.47 ± 0.17
$\pi\pi^0$ - $\pi2\pi^0$	52.12 ± 0.22	31.92 ± 0.23
$\pi\pi^0$ - 3π	54.66 ± 0.21	13.96 ± 0.19
$\pi 2\pi^0$ - $\pi 2\pi^0$	45.84 ± 0.50	42.73 ± 0.56
$\pi 2\pi^0$ - 3π	46.98 ± 0.35	27.69 ± 0.39
3π - 3π	50.98 ± 0.48	8.57 ± 0.36

4.2 Tau direction of flight

The reconstruction of the τ flight direction is mandatory in this analysis to access the event observables, which are functions of the four-momenta of the final state particles in the τ rest frame. This can be achieved in the semileptonic decays, for which the τ direction lies on a cone around the total hadron momentum. For events with both taus decaying semileptonically the τ

direction lies along one of the intersection lines of the two reconstructed cones in the case that the taus are produced back-to-back, with equal energies given by $\sqrt{s}/2$, and $m_{\nu_{\tau}} = m_{\bar{\nu}_{\tau}} = 0$. However, the two cones may not intersect due to detector effects or radiation. If the cones intersect, the event is considered twice using either solution. If the cones do not intersect, the particle momenta are fluctuated within their measurement errors and the event is accepted if the cones intersect in a minimum number of trials; the average direction is then used [9].

The effect of using both τ directions has been studied with a Monte Carlo sample having approximately the same size as the data. Table 2 presents the statistical errors obtained in this analysis and using the correct τ direction from the information at the generator level. Not distinguishing between the two τ directions induces some degradation in the overall sensitivity for the four anomalous weak dipole moments.

Table 2: Statistical errors obtained from a Monte Carlo sample approximately equal in size to the data sample, using this analysis and selecting the correct τ direction from the information at the generator level.

	This analysis	Correct τ dir.
$\sigma_{{\rm Re}\mu_{ au}}[10^{-3}]$	0.43	0.34
$\sigma_{{\rm Im}\mu_{ au}}[10^{-3}]$	0.76	0.58
$\sigma_{{\rm Re}d_{\tau}}[10^{-3}]$	0.39	0.36
$\sigma_{{\rm Im}d_{\tau}}[10^{-3}]$	0.65	0.55

4.3 Candidates and efficiency matrix

The final selection for this analysis requires the τ direction to be successfully reconstructed, as described in Section 4.2, and the event observables $(W_1, \cos \theta_{h_1}, \phi_{h_1}, W_2, \cos \theta_{h_2}, \phi_{h_2})$ to lie in their domains of validity. These requirements decrease the number of candidates by 21%, the main reason being the inability to reconstruct the τ direction for some events.

The final number of candidates in each decay topology is given in Table 3. The efficiency matrix ϵ_{ij} for $i, j = \pi$, ρ , $\pi 2\pi^0$, 3π is calculated as a function of the generated polar angle $\cos \theta_h^{(0)}$ separately in the barrel and endcaps; the dependence of ϵ_{ij} on $\phi_h^{(0)}$ and $W^{(0)}$ is quite uniform and has been integrated out. Figure 3 shows the efficiencies for the barrel. The diagonal elements of this figure represent the identification of each decay mode, while the off-diagonal elements represent its misidentification.

4.4 Detector effects

The correct approach to introduce the detector effects in the likelihood formula would be via a smearing function T_{ij} depending on 12 variables: the set of event observables and the corresponding generated values. The indices i and j indicate the generated and the reconstructed channel, respectively. With the notation used here, $T_{ij} = T_{ij}(W_1, \cos\theta_{h_1}, \phi_{h_1}, W_2, \cos\theta_{h_2}, \phi_{h_2}, W_1^{(0)}, \cos\theta_{h_1}^{(0)}, \phi_{h_1}^{(0)}, W_2^{(0)}, \cos\theta_{h_2}^{(0)}, \phi_{h_2}^{(0)})$. Because this function cannot be easily calculated, the detector effects are parametrised by the factorised smearing

Table 3: Number of final candidates in each decay topology and total number of events used in the analysis.

Class	Events	Class	Events
π - π	1901	$\pi\pi^0$ - $\pi2\pi^0$	6395
π - $\pi\pi^0$	7844	$\pi\pi^0$ - $\pi3\pi$	5242
π - $\pi 2\pi^0$	2673	$\pi 2\pi^0$ - $\pi 2\pi^0$	1125
π - 3π	2040	$\pi 2\pi^0$ - 3π	1950
$\pi\pi^0$ - $\pi\pi^0$	8624	3π - 3π	712

Total number of events: 38506

functions $D_{ij}(x, x^{(0)})$ $(x = W, \cos \theta_h, \phi_h \text{ and } i, j = \pi, \rho, \pi 2\pi^0, 3\pi)$. For $x = W, \cos \theta_h$, correlations are neglected, while for $x = \cos \theta_h$, ϕ_h , the correlations are taken into account.

The functions $D_{ij}(x, x^{(0)})$ give the probability that for generated i and reconstructed j the smearing introduced by the detector is $(x - x^{(0)})$ for a certain generated $x^{(0)}$ with reconstructed x. From the definition it follows that

$$\int D_{ij}(x, x^{(0)}) dx = 1.$$
 (15)

These functions are obtained with the SM Monte Carlo simulation by binning the $(x, x^{(0)})$ plane. The binning has been chosen small enough to correctly convolve detector effects with the generated distribution.

In the likelihood expression, Eq. 13, the detector effects are included by replacing the functions H_i^{μ} by

$$\tilde{H}_{j}^{\mu}(W, \cos\theta_{h}, \phi_{h}) = \sum_{i} \int H_{i}^{\mu}(W^{(0)}, \cos\theta_{h}^{(0)}, \phi_{h}^{(0)}) D_{ij}(W, W^{(0)})
\times D_{ij}(\cos\theta_{h}, \cos\theta_{h}^{(0)}) D_{ij}(\phi_{h}, \phi_{h}^{(0)}, \cos\theta_{h}) \epsilon_{ij}(\cos\theta_{h}^{(0)}) dW^{(0)} d\cos\theta_{h}^{(0)} d\phi_{h}^{(0)} .$$
(16)

The sum runs over all modes i which have been reconstructed as one of the modes j used in the analysis, whereby all possible τ decay modes are included in i. The τ branching fractions are taken into account implicitly in Eq. 16 because the full differential cross section (Eq. 12) contains the probability of generating a $\tau^+\tau^-$ pair decaying into specific decay modes with certain final state topologies.

In terms of the effective functions \tilde{H}_i^{μ} the likelihood for each event reads

$$L_{ij} = \sum_{\mu,\nu=0,\dots,3} \bar{R}_{\mu\nu}(\mu_{\tau}, d_{\tau}|\theta_{\tau}) \tilde{H}_{i}^{\mu}(W_{1}, \cos\theta_{h_{1}}, \phi_{h_{1}}) \tilde{H}_{j}^{\nu}(W_{2}, \cos\theta_{h_{2}}, \phi_{h_{2}}) . \tag{17}$$

4.5 Calibration curves

There are two sources for possible bias in the fitting procedure: (i) the detector effects are handled by the factorised smearing functions D_{ij} above which take correlations into account only partially, and (ii) radiative corrections are not included in the likelihood. It is thus necessary to evaluate the adequacy of the fitting process. This is done with the SCOT Monte Carlo program [19], interfaced with TAUOLA for the τ decays and with the full detector simulation. The program SCOT describes $e^+e^- \to \tau^+\tau^-$ production at an energy around the Z peak at tree level. It includes the anomalous weak dipole moments and all τ spin effects. The initial state radiation is included by adding a simple radiator function [20].

The checks are performed by generating various Monte Carlo samples with different values of the anomalous weak dipole moments. The couplings a_e , v_e , a_τ , v_τ are set to their SM values. The anomalous weak dipole moments $\operatorname{Re} \mu_\tau$, $\operatorname{Im} \mu_\tau$, $\operatorname{Re} d_\tau$, $\operatorname{Im} d_\tau$ are varied one by one in an adequate region around zero. The dependence of the reconstructed values on the generated parameters is taken as linear. Significant deviations of the slopes from unity are found for certain decay topologies, and the offset for $\operatorname{Re} \mu_\tau$ is not consistent with zero for certain channels. These effects have been studied and are mostly related to not using the correct τ direction and to background effects. In this analysis, this calibration for each anomalous weak dipole moment and decay topology is taken into account to obtain the corresponding individual measurements. The slopes, offsets and χ^2 of the linear fits are presented in Table 4.

The offsets and slopes were derived with a Monte Carlo program which includes only a first order radiator for the initial state bremsstrahlung. The offsets have then been verified with the KORALZ Monte Carlo program [21] interfaced with the full detector simulation. KORALZ describes $e^+e^- \to \tau^+\tau^-$ production at an energy around the Z peak and with initial state bremsstrahlung corrections up to $O(\alpha^2)$, final state $O(\alpha)$ bremsstrahlung and $O(\alpha)$ electroweak corrections. However, this program contains only longitudinal spin effects (i.e., the production terms used are R_{00} , R_{03} and R_{33}) and the anomalous weak dipole moments are set to zero. To check the effect of this approximation, a maximum likelihood fit was built to include the complete R_{00} , R_{03} and R_{33} terms and the anomalous parts of the other $R_{\mu\nu}$ terms. The values obtained for the four anomalous weak dipole moments for each decay topology are consistent with the corresponding offsets computed with SCOT and the first order radiator. Table 5 shows the global differences between the offsets of the central values of the four anomalous weak dipole moments when using either KORALZ or SCOT. The final results of this analysis are obtained by correcting the individual measurements according to the KORALZ offsets and the SCOT slopes and by including the statistical error of the correction in the systematic uncertainty. The statistical error of the SCOT offsets is also included in the systematic uncertainty as these offsets have contributions from all $R_{\mu\nu}$ terms.

5 Systematic uncertainties

The systematic uncertainty is calculated for each anomalous weak dipole moment and final state decay topology. The estimates are shown in Tables 6 to 9. The last row of these tables shows the combined systematic uncertainty from each source taking into account the correlations between channels.

The ECAL effects are related to the uncertainty in the global energy scale and the nonlinearity of the response. The global scale is known at the level of 0.25%, through the calibration with Bhabha events. Global variations have been applied to each ECAL module and the effect is propagated to the fitted parameters. The nonlinearity of the response is related to the wire

Table 4: Results of the fit of the calibration curves for each of the decay topologies obtained with the SCOT program and a first order radiator, for μ_{τ} (top) and for d_{τ} (bottom). The slope a, the offset b and the χ^2 of the linear fit are given for every case. The number of degrees of freedom is three for these linear fits.

Channel		$\operatorname{Re}\mu_{\tau}$	$\operatorname{Im}\mu_{ au}$			
	$a[10^{-2}]$	$b[10^{-4}]$	χ^2	$a[10^{-2}]$	$b[10^{-4}]$	χ^2
π-π	76.2 ± 5.9	14.1 ± 3.8	3.35	92.0 ± 6.3	-1.7 ± 4.3	0.39
π - ρ	93.3 ± 2.9	12.3 ± 1.7	2.28	68.2 ± 3.6	0.1 ± 2.2	5.92
π - $\pi 2\pi^0$	104.7 ± 5.3	10.2 ± 3.2	0.09	82.8 ± 6.7	0.5 ± 4.1	1.63
π - 3π	108.9 ± 5.4	5.4 ± 3.2	0.26	77.3 ± 6.8	-0.4 ± 4.2	2.28
ρ-ρ	99.1 ± 3.1	9.3 ± 1.8	3.64	60.4 ± 3.9	-1.1 ± 2.3	0.84
ρ - $\pi 2\pi^0$	99.0 ± 3.9	0.1 ± 2.3	0.44	69.8 ± 5.0	0.8 ± 3.0	4.45
ρ - 3π	89.7 ± 3.8	0.3 ± 2.2	3.55	60.0 ± 4.9	0.9 ± 2.8	4.14
$\pi 2\pi^0 - \pi 2\pi^0$	96.9 ± 9.9	-3.1 ± 5.7	1.72	60 ± 14	-6.1 ± 7.9	0.28
$\pi 2\pi^0$ - 3π	89.5 ± 6.6	-0.3 ± 3.9	1.75	73.4 ± 8.9	-1.3 ± 5.3	1.10
3π - 3π	102.0 ± 9.6	-9.6 ± 5.7	2.00	55.0 ± 12.0	-4.0 ± 7.3	1.10
Channel		$\operatorname{Re} d_{\tau}$			$\operatorname{Im} d_{\tau}$	
	$a[10^{-2}]$	$b[10^{-4}]$	χ^2	$a[10^{-2}]$	$b[10^{-4}]$	χ^2
π - π	76.2 ± 4.1	-1.6 ± 2.6	0.25	51.3 ± 5.1	5.7 ± 3.1	0.26
π - ρ	109.4 ± 2.9	1.2 ± 1.8	5.82	90.5 ± 3.6	4.1 ± 2.3	4.31
$\frac{\pi - \rho}{\pi - \pi 2\pi^0}$	106.9 ± 5.4	1.3 ± 3.3	5.33	91.4 ± 7.0	4.3 ± 4.4	1.17
π - 3π	113.5 ± 5.3	6.9 ± 3.3	1.27	101.9 ± 7.0	2.2 ± 4.2	4.20
ρ-ρ	113.5 ± 5.3 109.1 ± 3.2	6.9 ± 3.3 -3.3 ± 1.9	1.27 1.83	101.9 ± 7.0 80.6 ± 4.1	2.2 ± 4.2 0.6 ± 2.4	4.20 2.14
$\rho - \rho$ $\rho - \pi 2\pi^0$						
$ \begin{array}{c c} \rho - \rho \\ \rho - \pi 2\pi^0 \\ \rho - 3\pi \end{array} $	109.1 ± 3.2	-3.3 ± 1.9	1.83	80.6 ± 4.1	0.6 ± 2.4	2.14
$\rho - \rho$ $\rho - \pi 2\pi^0$	$109.1 \pm 3.2 \\ 102.7 \pm 4.0$	-3.3 ± 1.9 -1.1 ± 2.3	1.83 1.46	80.6 ± 4.1 70.4 ± 5.2	0.6 ± 2.4 3.0 ± 3.1	2.14 3.08
$ \begin{array}{c c} \rho - \rho \\ \rho - \pi 2\pi^0 \\ \rho - 3\pi \end{array} $	109.1 ± 3.2 102.7 ± 4.0 96.4 ± 3.9	-3.3 ± 1.9 -1.1 ± 2.3 1.3 ± 2.3	1.83 1.46 3.76	80.6 ± 4.1 70.4 ± 5.2 60.5 ± 5.0	0.6 ± 2.4 3.0 ± 3.1 3.3 ± 2.9	2.14 3.08 1.63

Table 5: Global differences in the central values of the four anomalous weak dipole moments when using offsets from the KORALZ or SCOT programs.

Parameter	Shift
${ m Re}\mu_{ au}[10^{-3}]$	-0.45 ± 0.21
$\text{Im}\mu_{ au}[10^{-3}]$	-0.43 ± 0.42
${ m Re}d_{ au}[10^{-3}]$	0.05 ± 0.19
${ m Im}d_{ au}[10^{-3}]$	0.81 ± 0.38

Table 6: Systematic uncertainties on $\text{Re}\,\mu_{\tau}$ for the different channels. The last row gives the combined systematic uncertainty from each source taking into account the correlations between channels. The total systematic and statistical errors are shown in the last two columns. The values are expressed in units of $[10^{-4}]$. The sources of uncertainty are explained in the text.

	ECAL	TPC	Align.	$ au \mathrm{BF}$	Wpar	MC st.	a_1 dyn.	Fake γ	$\sigma_{ m sys}$	$\sigma_{ m stat}$
π - π	4.53	0.84	0.58	1.55	0.11	14.30	0.	2.88	15.39	24.70
π - ρ	2.90	0.48	0.04	0.25	0.12	4.64	0.	0.23	5.51	9.35
π - $\pi 2\pi^0$	2.77	2.98	0.12	1.12	0.06	7.52	0.45	0.54	8.65	14.81
π - 3π	0.63	12.23	6.95	0.43	0.14	7.39	1.23	0.85	15.98	16.58
ρ-ρ	2.63	1.23	0.28	0.37	0.11	4.43	0.	0.64	5.36	8.45
ρ - $\pi 2\pi^0$	3.20	0.53	0.42	0.61	0.06	5.53	1.88	1.54	6.90	11.67
ρ - 3π	1.55	1.38	1.94	0.60	0.08	5.87	0.61	1.60	6.77	11.37
$\pi 2\pi^{0}$ - $\pi 2\pi^{0}$	10.24	1.72	0.86	1.49	0.14	13.56	11.37	2.03	20.69	22.75
$\pi 2\pi^0$ - 3π	4.50	3.04	2.38	1.62	0.03	10.07	2.91	1.31	12.22	20.31
3π - 3π	1.65	7.82	7.62	0.89	0.24	13.17	4.69	4.61	18.43	25.55
Combined	0.72	0.92	0.43	0.17	0.08	2.19	0.43	0.18	2.60	4.20

Table 7: Systematic uncertainties on Im μ_{τ} for the different channels. The last row gives the combined systematic uncertainty from each source taking into account the correlations between channels. The total systematic and statistical errors are shown in the last two columns. The values are expressed in units of [10⁻⁴]. The sources of uncertainty are explained in the text.

	ECAL	TPC	Align.	$ au \mathrm{BF}$	Wpar	MC st.	a_1 dyn.	Fake γ	$\sigma_{ m sys}$	$\sigma_{ m stat}$
π - π	1.60	0.86	0.42	0.43	0.09	13.29	0.	0.97	13.46	25.06
π - ρ	0.86	0.38	1.52	0.39	0.05	8.11	0.	2.44	8.66	16.60
π - $\pi 2\pi^0$	27.55	3.40	3.03	1.58	0.39	14.92	8.75	3.24	33.05	29.65
π - 3π	11.23	9.64	9.98	0.61	0.27	15.72	8.94	0.	25.42	32.96
ρ-ρ	3.29	0.13	0.85	0.64	0.09	10.21	0.	1.09	10.84	18.09
ρ - $\pi 2\pi^0$	32.05	2.98	1.13	0.56	0.06	12.51	2.01	8.19	35.57	25.10
ρ - 3π	9.60	1.51	0.57	1.43	0.08	12.70	2.04	10.85	19.40	21.85
$\pi 2\pi^0 - \pi 2\pi^0$	100.21	2.20	6.70	5.49	0.57	35.31	7.17	10.17	107.35	62.38
$\pi 2\pi^0$ - 3π	17.50	11.90	5.75	1.14	0.22	17.61	12.21	15.62	34.43	37.88
3π - 3π	5.38	5.70	1.66	0.99	0.31	34.50	10.76	17.05	40.77	64.46
Combined	4.27	0.17	0.30	0.23	0.05	4.18	1.12	0.76	6.10	8.00

saturation constants of ECAL, which are different in the barrel and endcaps. These saturation constants have been fluctuated within their nominal errors while keeping the measured energy fixed at $M_{\rm Z}/2$.

The TPC systematic errors are related to the momentum measurement: (i) an effect due to the magnetic field acting similarly on positive and negative charged tracks, and (ii) a sagitta effect affecting oppositely positive and negative tracks. These two effects are calibrated with dimuon events and the corresponding corrections are applied to the τ data. The systematic errors are then estimated by varying the corrections within their errors for each year.

The systematic errors in the column labeled "Align." are due to a possible azimuthal tilt between the different parts of the detector.

Variations in the τ branching fractions are considered in the τ BF column. This systematic uncertainty was determined from its effect on the calibration curves (Section 4.5).

The experimental errors on the weak parameters $\sin^2 \theta_W$ and M_Z are propagated to the fitted values. Other weak parameters have negligible effect on the measurements. These effects are summarised in the column labeled "Wpar".

The finite Monte Carlo statistics also causes systematic uncertainties. The most relevant statistical uncertainty is for the KORALZ offsets. The statistical error of the offsets and slopes obtained with SCOT and the first order radiator (Table 4) are also taken into account. Finally, the statistical error in the calculation of the efficiency matrix is also considered. These effects are shown under the column "MC st.".

Table 8: Systematic uncertainties on Re d_{τ} for the different channels. The last row gives the combined systematic uncertainty from each source taking into account the correlations between channels. The total systematic and statistical errors are shown in the last two columns. The values are expressed in units of [10⁻⁴]. The sources of uncertainty are explained in the text.

	ECAL	TPC	Align.	$ au \mathrm{BF}$	Wpar	MC st.	a_1 dyn.	Fake γ	$\sigma_{ m sys}$	$\sigma_{ m stat}$
π - π	1.27	0.58	0.09	0.77	0.12	8.33	0.	0.16	8.48	15.61
π - ρ	0.18	0.40	0.61	0.35	0.04	3.91	0.	4.51	6.03	7.94
π - $\pi 2\pi^0$	8.38	1.73	1.58	1.78	0.09	7.68	3.36	3.21	12.63	15.34
π - 3π	1.36	0.57	0.02	0.27	0.02	7.22	2.71	1.00	7.92	15.05
ρ-ρ	0.53	0.35	0.49	0.38	0.04	4.18	0.	0.17	4.28	8.04
ρ - $\pi 2\pi^0$	1.45	1.68	0.63	0.79	0.08	5.39	0.79	2.63	6.52	10.89
ρ - 3π	5.37	1.68	0.79	0.45	0.	5.56	3.00	2.26	8.80	10.89
$\pi 2\pi^0 - \pi 2\pi^0$	8.75	2.00	1.10	1.71	0.07	13.35	8.18	9.44	20.47	29.74
$\pi 2\pi^0$ - 3π	5.26	12.07	10.96	2.56	0.05	10.39	4.88	3.75	21.11	21.65
3π - 3π	1.91	4.75	4.70	1.64	0.12	14.06	5.34	2.25	16.80	29.39
Combined	0.41	0.29	0.26	0.17	0.02	1.94	0.90	0.50	2.30	3.90

The a_1 decay dynamics are not well described theoretically. The impact of this was evaluated in the past [22] by implementing several models in the analysis [23]. The implementation of those models is much more difficult in the present analysis. The uncertainty is estimated by means of three models: the Kühn & Santamaria (KS) model [24] (used in the fitting formula), the Feindt

Table 9: Systematic uncertainties on $\operatorname{Im} d_{\tau}$ for the different channels. The last row gives the combined systematic uncertainty from each source taking into account the correlations between channels. The total systematic and statistical errors are shown in the last two columns. The values are expressed in units of $[10^{-4}]$. The sources of uncertainty are explained in the text.

	ECAL	TPC	Align.	$ au \mathrm{BF}$	Wpar	MC st.	a_1 dyn.	Fake γ	$\sigma_{ m sys}$	$\sigma_{ m stat}$
π - π	1.02	0.59	0.65	1.25	0.06	14.95	0.	5.01	15.87	26.10
π - ρ	2.48	0.74	0.41	0.16	0.08	6.90	0.	0.94	7.44	13.63
π - $\pi 2\pi^0$	51.04	6.50	2.73	1.14	0.81	15.60	8.59	5.29	54.79	29.55
π - 3π	3.47	3.38	5.14	0.79	0.14	11.90	4.30	8.03	16.59	23.50
ρ-ρ	2.91	0.60	0.55	0.63	0.04	8.54	0.	0.26	9.09	15.07
ρ - $\pi 2\pi^0$	17.69	0.44	0.29	1.20	0.08	12.46	6.52	2.54	22.78	24.64
ρ - 3π	6.09	9.99	5.87	0.36	0.07	12.40	1.04	5.91	19.01	23.31
$\pi 2\pi^{0}$ - $\pi 2\pi^{0}$	9.86	10.57	17.41	3.38	1.15	28.17	40.10	14.34	55.96	72.95
$\pi 2\pi^0$ - 3π	8.12	7.21	3.72	4.21	0.11	19.32	1.73	6.86	23.93	41.51
3π - 3π	4.46	12.78	8.80	0.67	0.29	30.10	7.80	4.19	35.30	59.22
Combined	5.74	1.80	0.70	0.32	0.04	3.80	0.79	0.43	7.20	7.20

model [25] and the Isgur, Morningstar and Reader (simplified) model [26]. The effects of the Feindt and IMR models on W and h^3 are calculated. The corresponding ratios with the W and the h^3 of the KS model are then used to scale the error.

Another source of systematic error is due to fake photons generated by hadron interactions in the ECAL or by electromagnetic fluctuations. This quantity of photon candidates is underestimated in the Monte Carlo simulation compared to the data. This deficit was originally observed in a substantial disagreement between the data and the Monte Carlo simulation for the W distribution in the $\pi 2\pi^0$ channel. This discrepancy has notably decreased after weighting the events of the Monte Carlo simulation according to the number of fake photons. This weighting was optimised for other τ analyses [9]. Figure 1 compares the W distributions for the data and the Monte Carlo after the approximate weighting. In the end, the effect of fake photons is taken into account by removing fake photons in the simulation and using the difference in the fitted parameters as systematic uncertainty.

The total systematic error and the statistical error for each channel and parameter are shown in the last two columns of the tables.

6 Results and conclusions

The final individual measurements of the four anomalous weak dipole moments are obtained applying the offsets and slopes described in Section 4.5. The results for the different decay topologies are presented in Figs. 4 and 5, including both the systematic and the statistical errors. All these measurements are consistent with the SM prediction. Figure 6 shows the relative weights of the different decay channels for the four measured anomalous weak dipole moments.

The final combined results on the four anomalous weak dipole moments are listed in Table 10,

showing the statistical, systematic and total errors. The statistical correlations are given in Table 11. The final 95% CL upper limits derived from these measurements are presented in Table 12.

Table 10: Final results on the real and imaginary terms of the anomalous weak dipole moments.

Parameter	Fitted value	$\sigma_{ m stat}$	$\sigma_{ m sys}$	σ
$\mathrm{Re}\mu_{ au}[10^{-3}]$	-0.33	0.42	0.26	0.49
$\operatorname{Im} \mu_{\tau} [10^{-3}]$	-0.99	0.80	0.61	1.01
$\mathrm{Re}d_{\tau}[10^{-3}]([10^{-18}\mathrm{ecm}])$	-0.11 (-0.59)	0.39(2.14)	0.23 (1.26)	0.45(2.49)
Im $d_{\tau} [10^{-3}] ([10^{-18} \text{e cm}])$	-0.08 (-0.45)	0.72(4.00)	0.72(4.01)	1.02(5.67)

Table 11: Statistical correlations between the fitted parameters. The individual correlations are presented in the off-diagonal elements.

	$\operatorname{Re}\mu_{\tau}$	$\operatorname{Im} \mu_{\tau}$	$\operatorname{Re} d_{ au}$	$\operatorname{Im} d_{ au}$
$\operatorname{Re}\mu_{\tau}$	1.0	0.006	0.028	0.062
$\operatorname{Im}\mu_{ au}$		1.0	-0.055	0.034
$\operatorname{Re} d_{\tau}$			1.0	-0.003
$\operatorname{Im} d_{ au}$				1.0

Table 12: Upper limits derived from this measurement of the anomalous weak dipole moments (95% CL).

Parameter	Limit
$ { m Re}\mu_{ au} [10^{-3}]$	1.14
$ \text{Im}\mu_{ au} [10^{-3}]$	2.65
$ \operatorname{Re} d_{\tau} [10^{-3}] ([10^{-18} e \text{ cm}])$	0.91(5.01)
$ \operatorname{Im} d_{\tau} [10^{-3}] ([10^{-18} e cm])$	$2.01\ (11.15)$

These results supersede the previous ALEPH measurement of Re d_{τ} [3]; the measurement of Re μ_{τ} , Im μ_{τ} and Im d_{τ} , presented in this paper gives the most stringent limits on these quantities to date.

Acknowledgments

We wish to thank our colleagues from the accelerator divisions for the successful operation of LEP. We are indebted to the engineers and technicians in all our institutions for their contribution to the good performance of ALEPH. Those of us from non-member states thank CERN for its hospitality.

References

- [1] J. Bernabéu, G.A. González-Springberg, M. Tung and J. Vidal, Nucl. Phys. **B436** (1995) 474.
- [2] W. Bernreuther, U. Löw, J.P. Ma and O. Nachtmann, Z. Phys. C43 (1989) 117.
- [3] ALEPH Collaboration, Search for CP violation in $Z \to \tau^+\tau^-$, Phys. Lett. **B 297** (1992) 459; Search for CP violation in the decay $Z \to \tau^+\tau^-$, Phys. Lett. **B 346** (1995) 371.
- [4] OPAL Collaboration, Test of CP-invariance in e⁺e⁻ → Z⁰ → τ⁺τ⁻ and a limit on the weak dipole moment of the tau lepton, Phys. Lett. B 281 (1992) 405; A test of CP-invariance in Z⁰ → τ⁺τ⁻ using optimal observables, Z. Phys. C 66 (1995) 31; Search for CP violation in Z⁰ → τ⁺τ⁻ and an upper limit on the weak dipole moment of the tau lepton, Z. Phys. C 74 (1997) 403.
- [5] L3 Collaboration, Measurement of the weak dipole moments of the τ lepton, Phys. Lett. **B426** (1998) 207.
- [6] ALEPH Collaboration, Measurement of τ branching ratios, Z.Phys. C54 (1992) 211.
- [7] ALEPH Collaboration, Tau leptonic branching ratios, Z.Phys. C70 (1996) 561.
- [8] ALEPH Collaboration, Tau hadronic branching ratios, Z.Phys. C70 (1996) 579.
- [9] ALEPH Collaboration, Measurement of the tau polarisation at LEP I, Eur. Phys. J. C 20 (2001) 401.
- [10] U. Stiegler, Z.Phys. C58 (1993) 601.
- [11] The ALEPH Collaboration, Measurement of the Z resonance parameters at LEP, Eur. Phys. J. C 14 (2000) 1.
- [12] ALEPH Collaboration, Measurement of the transverse spin correlations in the decay $Z \rightarrow \tau^+\tau^-$, Phys. Lett. **B405** (1997) 191.
- [13] F. Sánchez, Phys. Lett. **B412** (1997) 137.
- [14] S. Jadach, J.H. Kühn and Z. Was, Comput. Phys. Commun. 64 (1991) 275;
 S. Jadach, J.H. Kühn, Z. Was and R. Decker, Comput. Phys. Commun. 76 (1993) 361.
- [15] J. Bernabéu, A. Pich and N. Rius, Phys. Lett. **B257** (1991) 219;
 R. Alemany et al., Nucl. Phys. **B379** (1992) 3.
- [16] S. Jadach and Z. Was, Acta Physica Polonica **B15** (1984) 1151.
- [17] ALEPH Collaboration, ALEPH: A Detector for Electron-Positron Annihilations at LEP, Nucl. Inst. and Meth. A 294 (1990) 121.
- [18] ALEPH Collaboration, Performance of the ALEPH detector at LEP, Nucl. Inst. and Meth. A 360 (1995) 481.

- [19] U. Stiegler, Comput. Phys. Commun. **81** (1994) 221.
- [20] G. Bonneau and F. Martin, Nucl. Phys. **B27** (1971) 381; R. Miquel, *Radiative corrections to the process* $e^+e^- \rightarrow \nu\nu\gamma$, Ph.D. thesis, Universitat Autònoma de Barcelona (1989).
- [21] S. Jadach, Z. Was and B.F.L. Ward, Comput. Phys. Commun. 66 (1991) 276.
- [22] ALEPH Collaboration, Improved τ polarization measurement, Z.Phys. C69 (1996) 183.
- [23] L. Duflot, Nouvelle méthode de mesure de la polarisation du τ . Application au canal $\tau \to a_1 \nu_{\tau}$ dans l'experience ALEPH, Ph.D. thesis, Université de Paris-Sud, Centre d'Orsay (1993).
- [24] J.H. Kühn and A. Santamaria, τ decays to pions, Munich preprint MPIPAE/PTh 17/90.
- [25] M. Feindt, Z. Phys. **C48** (1990) 681.
- [26] N. Isgur et al., Phys. Rev. **D39** (1989) 1357.

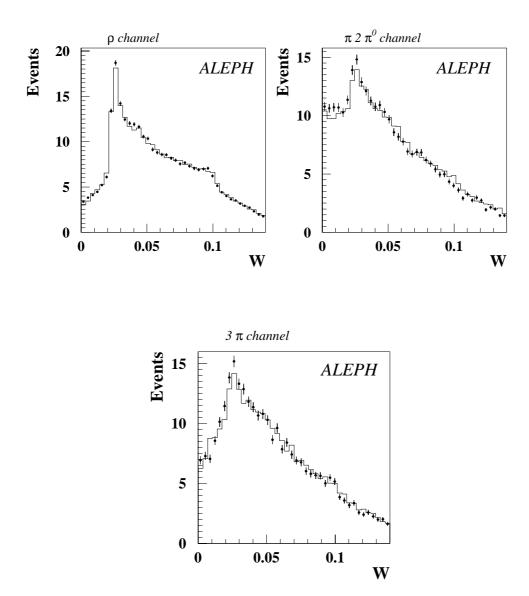


Figure 1: The W observable for the ρ , $\pi 2\pi^0$ and 3π decays. The points are the data and the histogram is the simulation. Both distributions are normalised to unit area in each plot. Only the statistical errors are included.

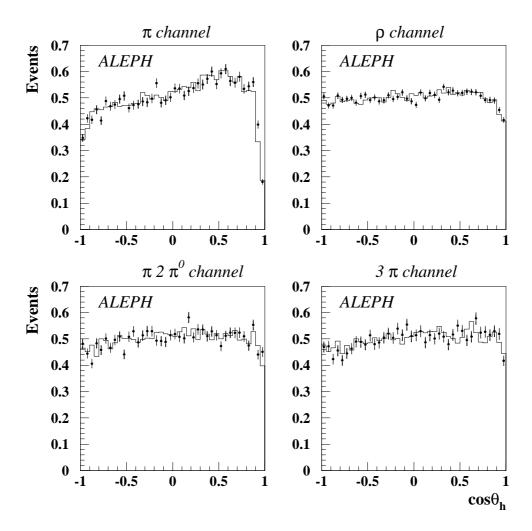


Figure 2: The $\cos \theta_h$ observable for the four decay topologies. The points are the data and the histogram is the simulation. Both distributions are normalised to unit area in each plot. Only the statistical errors are included.

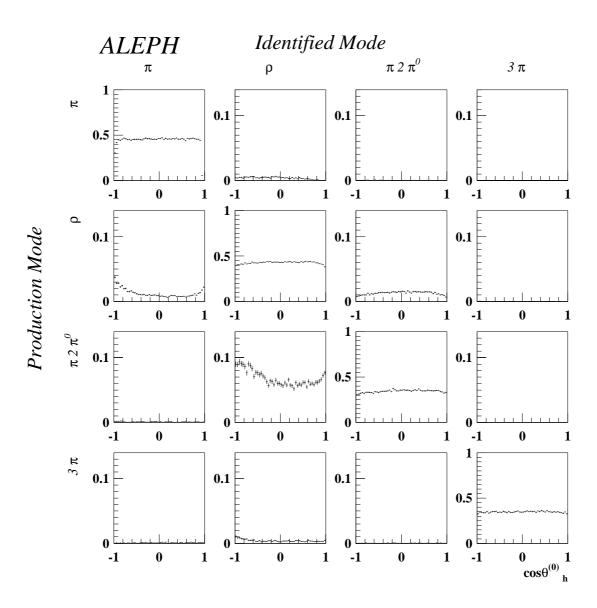


Figure 3: Efficiency function $\epsilon_{ij}(\cos\theta_h^{(0)})$ in the barrel region.

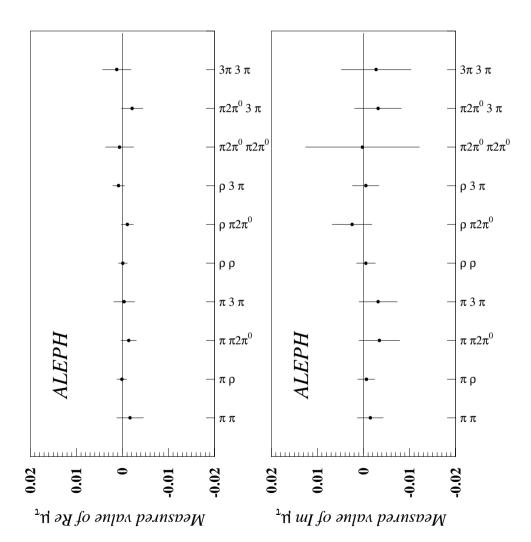


Figure 4: Results on μ_{τ} for the various decay modes, including both the statistical and the systematic uncertainties. The results on Re μ_{τ} are shown at the top, and on Im μ_{τ} at the bottom.

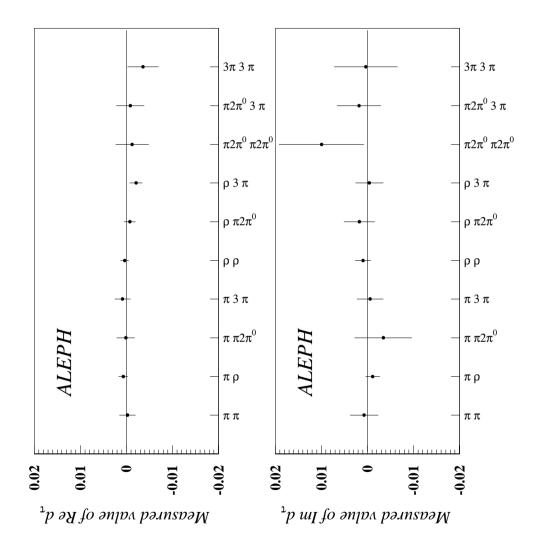


Figure 5: Results on d_{τ} for the various decay modes, including both the statistical and the systematic uncertainties. The results on $\text{Re}\,d_{\tau}$ are shown at the top, and on $\text{Im}\,d_{\tau}$ at the bottom. The anomalous weak electric dipole moment is assumed dimensionless in these figures.

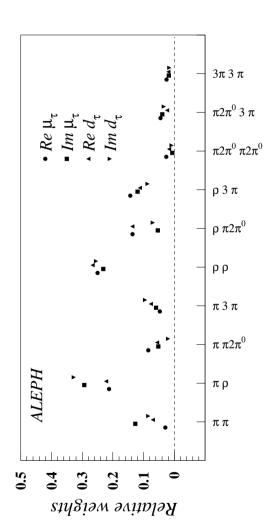


Figure 6: Relative weights of the different decay topologies for the four measured anomalous weak dipole moments, normalised to the total weight.