

## Measurement of the $b \to \tau^- \overline{\nu} \_ \tau X$ branching ratio

D. Buskulic, D. Decamp, C. Goy, J P. Lees, M N. Minard, B. Mours, R. Alemany, F. Ariztizabal, P. Comas, J M. Crespo, et al.

#### ▶ To cite this version:

D. Buskulic, D. Decamp, C. Goy, J P. Lees, M N. Minard, et al.. Measurement of the  $b \to \tau^- \overline{\nu}_- \tau X$  branching ratio. Physics Letters B, 1993, 298, pp.479-491. in2p3-00004558

# HAL~Id:~in 2p 3-00004558 https://in 2p 3.hal.science/in 2p 3-00004558v 1

Submitted on 31 Mar 2000

HAL is a multi-disciplinary open access archive for the deposit and dissemination of scientific research documents, whether they are published or not. The documents may come from teaching and research institutions in France or abroad, or from public or private research centers. L'archive ouverte pluridisciplinaire **HAL**, est destinée au dépôt et à la diffusion de documents scientifiques de niveau recherche, publiés ou non, émanant des établissements d'enseignement et de recherche français ou étrangers, des laboratoires publics ou privés.

#### EUROPEAN ORGANIZATION FOR NUCLEAR RESEARCH

CERN-PPE/92-184 26<sup>th</sup> October, 1992

## Measurement of the $b \rightarrow \tau^- \overline{\nu}_{\tau} X$ Branching Ratio

The ALEPH Collaboration\*

#### Abstract

Using a missing energy tag, evidence is presented for the decay  $b \to \tau^- \bar{\nu}_\tau X$ , and its branching ratio is measured to be  $4.08 \pm 0.76 \pm 0.62\%$ .

(Submitted to Physics Letters B.)

<sup>\*</sup> See following pages for the author list.

#### The ALEPH Collaboration

- D. Buskulic, D. Decamp, C. Goy, J.-P. Lees, M.-N. Minard, B. Mours

  Laboratoire de Physique des Particules (LAPP), IN<sup>2</sup>P<sup>3</sup>-CNRS, 74019 Annecy-le-Vieux Cedex, France
- R. Alemany, F. Ariztizabal, P. Comas, J.M. Crespo, M. Delfino, E. Fernandez, V. Gaitan, Ll. Garrido, T. Mattison, A. Pacheco, A. Pascual
  - Institut de Fisica d'Altes Energies, Universitat Autonoma de Barcelona, 08193 Bellaterra (Barcelona), Spain<sup>7</sup>
- D. Creanza, M. de Palma, A. Farilla, G. Iaselli, G. Maggi, M. Maggi, S. Natali, S. Nuzzo, M. Quattromini, A. Ranieri, G. Raso, F. Romano, F. Ruggieri, G. Selvaggi, L. Silvestris, P. Tempesta, G. Zito INFN Sezione di Bari e Dipartimento di Fisica dell' Università, 70126 Bari, Italy
- H. Hu,<sup>20</sup> D. Huang, X. Huang, J. Lin, J. Lou, C. Qiao,<sup>20</sup> T. Wang, Y. Xie, D. Xu, R. Xu, J. Zhang, W. Zhao Institute of High-Energy Physics, Academia Sinica, Beijing, The People's Republic of China<sup>8</sup>
- L.A.T. Bauerdick,<sup>24</sup> E. Blucher, G. Bonvicini, F. Bossi, J. Boudreau, D. Casper, H. Drevermann, R.W. Forty, G. Ganis, C. Gay, R. Hagelberg, J. Harvey, S. Haywood, J. Hilgart, R. Jacobsen, B. Jost, J. Knobloch, E. Lançon, I. Lehraus, T. Lohse,<sup>32</sup> A. Lusiani, M. Martinez, P. Mato, H. Meinhard, A. Minten, R. Miquel, H.-G. Moser, P. Palazzi, J.A. Perlas, J.-F. Pusztaszeri,<sup>30</sup> F. Ranjard, G. Redlinger,<sup>25</sup> L. Rolandi, J. Rothberg,<sup>2</sup> T. Ruan,<sup>20,27</sup> M. Saich, D. Schlatter, M. Schmelling, F. Sefkow, W. Tejessy, H. Wachsmuth, W. Wiedenmann, T. Wildish, W. Witzeling, J. Wotschack
  - European Laboratory for Particle Physics (CERN), 1211 Geneva 23, Switzerland
- Z. Ajaltouni, F. Badaud, M. Bardadin-Otwinowska, A.M. Bencheikh, R. El Fellous, A. Falvard, P. Gay, C. Guicheney, P. Henrard, J. Jousset, B. Michel, J-C. Montret, D. Pallin, P. Perret, B. Pietrzyk, J. Proriol, F. Prulhière, G. Stimpfl
  - Laboratoire de Physique Corpusculaire, Université Blaise Pascal, IN<sup>2</sup> P<sup>3</sup>-CNRS, Clermont-Ferrand, 63177 Aubière, France
- T. Fearnley, J.D. Hansen, J.R. Hansen, P.H. Hansen, R. Møllerud, B.S. Nilsson Niels Bohr Institute, 2100 Copenhagen, Denmark<sup>9</sup>
- I. Efthymiopoulos, A. Kyriakis, E. Simopoulou, A. Vayaki, K. Zachariadou Nuclear Research Center Demokritos (NRCD), Athens, Greece
- J. Badier, A. Blondel, G. Bonneaud, J.C. Brient, G. Fouque, S. Orteu, A. Rosowsky, A. Rougé, M. Rumpf, R. Tanaka, M. Verderi, H. Videau
  Laboratoire de Physique Nucléaire et des Hautes Energies, Ecole Polytechnique, IN<sup>2</sup>P<sup>3</sup>-CNRS, 91128
  Palaiseau Cedex, France
- D.J. Candlin, M.I. Parsons, E. Veitch Department of Physics, University of Edinburgh, Edinburgh EH9 3JZ, United Kingdom<sup>10</sup>
- L. Moneta, G. Parrini

  Dipartimento di Fisica, Università di Firenze, INFN Sezione di Firenze, 50125 Firenze, Italy
- M. Corden, C. Georgiopoulos, M. Ikeda, J. Lannutti, D. Levinthal, <sup>15</sup> M. Mermikides<sup>†</sup>, L. Sawyer, S. Wasserbaech Supercomputer Computations Research Institute and Dept. of Physics, Florida State University, Tallahassee, FL 32306, USA <sup>12,13,14</sup>
- A. Antonelli, R. Baldini, G. Bencivenni, G. Bologna, P. Campana, G. Capon, F. Cerutti, V. Chiarella, B. D'Ettorre-Piazzoli, G. Felici, P. Laurelli, G. Mannocchi, F. Murtas, G.P. Murtas, L. Passalacqua, M. Pepe-Altarelli, P. Picchi<sup>4</sup>
  - Laboratori Nazionali dell'INFN (LNF-INFN), 00044 Frascati, Italy

- B. Altoon, O. Boyle, P. Colrain, I. ten Have, J.G. Lynch, W. Maitland, W.T. Morton, C. Raine, J.M. Scarr, K. Smith, A.S. Thompson, R.M. Turnbull
  - Department of Physics and Astronomy, University of Glasgow, Glasgow G12 8QQ, United Kingdom<sup>10</sup>
- B. Brandl, O. Braun, C. Geweniger, P. Hanke, V. Hepp, E.E. Kluge, Y. Maumary, A. Putzer, B. Rensch, A. Stahl, K. Tittel, M. Wunsch
  - Institut für Hochenergiephysik, Universität Heidelberg, 6900 Heidelberg, Fed. Rep. of Germany<sup>16</sup>
- A.T. Belk, R. Beuselinck, D.M. Binnie, W. Cameron, M. Cattaneo, D.J. Colling, P.J. Dornan, S. Dugeay, A.M. Greene, J.F. Hassard, N.M. Lieske, J. Nash, S.J. Patton, D.G. Payne, M.J. Phillips, J.K. Sedgbeer, I.R. Tomalin, A.G. Wright
  - Department of Physics, Imperial College, London SW7 2BZ, United Kingdom<sup>10</sup>
- E. Kneringer, D. Kuhn, G. Rudolph

Italy

- Institut für Experimentalphysik, Universität Innsbruck, 6020 Innsbruck, Austria<sup>18</sup>
- C.K. Bowdery, T.J. Brodbeck, A.J. Finch, F. Foster, G. Hughes, D. Jackson, N.R. Keemer, M. Nuttall, A. Patel, T. Sloan, S.W. Snow, E.P. Whelan
  - Department of Physics, University of Lancaster, Lancaster LA1 4YB, United Kingdom<sup>10</sup>
- K. Kleinknecht, J. Raab, B. Renk, H.-G. Sander, H. Schmidt, F. Steeg, S.M. Walther, B. Wolf Institut für Physik, Universität Mainz, 6500 Mainz, Fed. Rep. of Germany<sup>16</sup>
- J-J. Aubert, C. Benchouk, A. Bonissent, J. Carr, P. Coyle, J. Drinkard, F. Etienne, S. Papalexiou, P. Payre, Z. Qian, L. Roos, D. Rousseau, P. Schwemling, M. Talby
  - Centre de Physique des Particules, Faculté des Sciences de Luminy, IN<sup>2</sup>P<sup>3</sup>-CNRS, 13288 Marseille, France
- S. Adlung, C. Bauer, W. Blum, D. Brown, P. Cattaneo, G. Cowan, B. Dehning, H. Dietl, F. Dydak, 3
- M. Fernandez-Bosman, M. Frank, A.W. Halley, J. Lauber, G. Lütjens, G. Lutz, W. Männer, R. Richter,
- H. Rotscheidt, J. Schröder, A.S. Schwarz, R. Settles, H. Seywerd, U. Stierlin, U. Stiegler, R. St. Denis, M. Takashima, J. Thomas, G. Wolf
  - Max-Planck-Institut für Physik, Werner-Heisenberg-Institut, 8000 München, Fed. Rep. of Germany<sup>16</sup>
- J. Boucrot, O. Callot, A. Cordier, M. Davier, J.-F. Grivaz, Ph. Heusse, D.E. Jaffe, P. Janot, D.W. Kim, F. Le Diberder, J. Lefrançois, A.-M. Lutz, M.-H. Schune, J.-J. Veillet, I. Videau, Z. Zhang, Laboratoire de l'Accélérateur Linéaire, Université de Paris-Sud, IN<sup>2</sup>P<sup>3</sup>-CNRS, 91405 Orsay Cedex, France
- D. Abbaneo, S.R. Amendolia, G. Bagliesi, G. Batignani, L. Bosisio, U. Bottigli, C. Bozzi, C. Bradaschia,
- M. Carpinelli, M.A. Ciocci, R. Dell'Orso, I. Ferrante, F. Fidecaro, L. Foà, E. Focardi, F. Forti, A. Giassi, M.A. Giorgi, F. Ligabue, E.B. Mannelli, P.S. Marrocchesi, A. Messineo, F. Palla, G. Rizzo, G. Sanguinetti,
- P. Spagnolo, J. Steinberger, R. Tenchini, G. Tonelli, G. Triggiani, C. Vannini, A. Venturi, P.G. Verdini, J. Walsh Dipartimento di Fisica dell'Università, INFN Sezione di Pisa, e Scuola Normale Superiore, 56010 Pisa,
- J.M. Carter, M.G. Green, P.V. March, Ll.M. Mir, T. Medcalf, I.S. Quazi, J.A. Strong, L.R. West Department of Physics, Royal Holloway & Bedford New College, University of London, Surrey TW20 OEX, United Kingdom<sup>10</sup>
- D.R. Botterill, R.W. Clifft, T.R. Edgecock, M. Edwards, S.M. Fisher, T.J. Jones, P.R. Norton, D.P. Salmon, J.C. Thompson
  - $Particle\ Physics\ Dept.,\ Rutherford\ Appleton\ Laboratory,\ Chilton,\ Didcot,\ Oxon\ OX11\ OQX,\ United\ Kingdom^{10}$

- B. Bloch-Devaux, P. Colas, H. Duarte, W. Kozanecki, M.C. Lemaire, E. Locci, S. Loucatos, E. Monnier, P. Perez, F. Perrier, J. Rander, J.-F. Renardy, A. Roussarie, J.-P. Schuller, J. Schwindling, D. Si Mohand, B. Vallage

  Service de Physique des Particules, DAPNIA, CE-Saclay, 91191 Gif-sur-Yvette Cedex, France<sup>17</sup>
- R.P. Johnson, A.M. Litke, G. Taylor, J. Wear Institute for Particle Physics, University of California at Santa Cruz, Santa Cruz, CA 95064, USA<sup>29</sup>
- J.G. Ashman, W. Babbage, C.N. Booth, C. Buttar, R.E. Carney, S. Cartwright, F. Combley, F. Hatfield, P. Reeves, L.F. Thompson<sup>1</sup>

Department of Physics, University of Sheffield, Sheffield S3 7RH, United Kingdom<sup>10</sup>

- E. Barberio, A. Böhrer, S. Brandt, C. Grupen, F. Rivera, U. Schäfer Fachbereich Physik, Universität Siegen, 5900 Siegen, Fed. Rep. of Germany<sup>16</sup>
- G. Giannini, B. Gobbo, F. Ragusa<sup>22</sup>

  Dipartimento di Fisica, Università di Trieste e INFN Sezione di Trieste, 34127 Trieste, Italy
- L. Bellantoni, W. Chen, D. Cinabro,<sup>28</sup> J.S. Conway, D.F. Cowen,<sup>21</sup> Z. Feng, D.P.S. Ferguson, Y.S. Gao, J. Grahl,
  J.L. Harton, R.C. Jared,<sup>6</sup> B.W. LeClaire, C. Lishka, Y.B. Pan, J.R. Pater, Y. Saadi, V. Sharma, M. Schmitt,
  Z.H. Shi, A.M. Walsh, F.V. Weber, M.H. Whitney, Sau Lan Wu, X. Wu, G. Zobernig
  Department of Physics, University of Wisconsin, Madison, WI 53706, USA<sup>11</sup>

 $<sup>^{\</sup>dagger}$ Deceased.

<sup>&</sup>lt;sup>1</sup>Now at CERN, PPE Division, 1211 Geneva 23, Switzerland.

<sup>&</sup>lt;sup>2</sup>Permanent address: University of Washington, Seattle, WA 98195, USA.

<sup>&</sup>lt;sup>3</sup>Now at SSCL, Dallas, TX, U.S.A.

<sup>&</sup>lt;sup>4</sup>Also Istituto di Fisica Generale, Università di Torino, Torino, Italy.

<sup>&</sup>lt;sup>5</sup>Also Istituto di Cosmo-Geofisica del C.N.R., Torino, Italy.

 $<sup>^6\</sup>mathrm{Permanent}$  address: LBL, Berkeley, CA 94720, USA.

<sup>&</sup>lt;sup>7</sup>Supported by CICYT, Spain.

<sup>&</sup>lt;sup>8</sup>Supported by the National Science Foundation of China.

<sup>&</sup>lt;sup>9</sup>Supported by the Danish Natural Science Research Council.

<sup>&</sup>lt;sup>10</sup>Supported by the UK Science and Engineering Research Council.

<sup>&</sup>lt;sup>11</sup>Supported by the US Department of Energy, contract DE-AC02-76ER00881.

<sup>&</sup>lt;sup>12</sup>Supported by the US Department of Energy, contract DE-FG05-87ER40319.

<sup>&</sup>lt;sup>13</sup>Supported by the NSF, contract PHY-8451274.

<sup>&</sup>lt;sup>14</sup>Supported by the US Department of Energy, contract DE-FC0S-85ER250000.

<sup>&</sup>lt;sup>15</sup>Supported by SLOAN fellowship, contract BR 2703.

<sup>&</sup>lt;sup>16</sup>Supported by the Bundesministerium für Forschung und Technologie, Fed. Rep. of Germany.

<sup>&</sup>lt;sup>17</sup>Supported by the Direction des Sciences de la Matière, C.E.A.

<sup>&</sup>lt;sup>18</sup>Supported by Fonds zur Förderung der wissenschaftlichen Forschung, Austria.

<sup>&</sup>lt;sup>19</sup>Supported by the Korean Science and Engineering Foundation and Ministry of Education.

<sup>&</sup>lt;sup>20</sup>Supported by the World Laboratory.

<sup>&</sup>lt;sup>21</sup> Now at California Institute of Technology, Pasadena, CA 91125, USA.

<sup>&</sup>lt;sup>22</sup>Now at Dipartimento di Fisica, Università di Milano, Milano, Italy.

<sup>&</sup>lt;sup>23</sup>Also at CERN, PPE Division, 1211 Geneva 23, Switzerland.

<sup>&</sup>lt;sup>24</sup>Now at DESY, Hamburg, Germany.

<sup>&</sup>lt;sup>25</sup>Now at TRIUMF, Vancouver, B.C., Canada.

<sup>&</sup>lt;sup>26</sup> Also at Università di Napoli, Dipartimento di Scienze Fisiche, Napoli, Italy.

<sup>&</sup>lt;sup>27</sup>On leave of absence from IHEP, Beijing, The People's Republic of China.

<sup>&</sup>lt;sup>28</sup>Now at Harvard University, Cambridge, MA 02138, U.S.A.

<sup>&</sup>lt;sup>29</sup>Supported by the US Department of Energy, grant DE-FG03-92ER40689.

<sup>&</sup>lt;sup>30</sup>Visitor from University of Wisconsin, Madison, WI 53706, USA.

<sup>&</sup>lt;sup>31</sup> Now at Università di Pavia, Pavia, Italy.

<sup>&</sup>lt;sup>32</sup>Now at Max-Planck-Institut f. Kernphysik, Heidelberg, Germany.

#### 1 Introduction

The Standard Model prediction for the  $b \to \tau^- \bar{\nu}_\tau X$  branching ratio is  $2.83 \pm 0.31\%$  [1], where the error is due to uncertainty in the form factors of the decay. It is thus one of the larger, as yet undetected decay modes of the b hadron. Furthermore, under certain conditions, two Higgs doublet models can predict  $b \to \tau^- \bar{\nu}_\tau X$  branching ratios of 10-20% [2].

The presence of the two  $\nu_{\tau}$  in the decay chain  $b \to \tau^- \bar{\nu}_{\tau} X$ ,  $\tau^- \to \nu_{\tau} X'$  makes it difficult to reconstruct. The analysis presented here therefore identifies the decay using the large missing energy associated with the two  $\nu_{\tau}$ .

#### 2 The ALEPH Detector

A detailed description of the ALEPH detector can be found in [3]. A time-projection chamber (TPC) lying between radii of 31 and 180 cm measures up to 21 three-dimensional points for each track. It also provides dE/dx information, with a resolution of up to 4.4%, for particle identification. Inside the TPC is a drift chamber (ITC) which provides up to eight more hits per track, and inside this a two layer silicon vertex detector (VDET) with a resolution of 12  $\mu$ m in both  $r\phi$  and z. Together, these detectors give a momentum resolution of  $\sigma_p/p^2 = 6.6 \times 10^{-4} \; (\text{GeV/c})^{-1}$ . Outside the TPC is an  $e/\gamma$  calorimeter (ECAL), and beyond this, a superconducting solenoid providing a 1.5 T magnetic field. A 120 cm thick, 23 layer hadron calorimeter (HCAL) surrounds the solenoid, followed by two double layers of muon (streamer) chambers.

## 3 Analysis Method

Hadronic events were selected using charged tracks as in [4]. To eliminate residual  $Z^0 \to \tau^+\tau^-$ , two-photon and beam-gas events (present at the 0.2% level) which would otherwise have significantly biased the analysis, events were required to have at least seven charged tracks coming from the primary vertex and a missing energy of less than 50 GeV. These two cuts reject only 0.3% of hadronic events. A total of 169000 events were selected from the 1991 data, all with  $\sqrt{s} = 91.2$  GeV. The analysis also used 380000 Monte Carlo events, which were generated using JETSET 7.2 (parton shower) [5], with b and c quark fragmentation according to the parameterization of Peterson  $et\ al.\ [6]$ , and processed through a full simulation of the ALEPH detector.

The analysis proceeded as follows:

- 1) Events were required to have  $|\cos \theta| < 0.7$ , where  $\theta$  is the angle between the thrust axis and the beam axis, and also to have a thrust of at least 0.85. The 55% of events passing these cuts were well contained in the detector.
- 2) Each event was divided into two hemispheres separated by the plane perpendicular to the thrust axis.

The visible energy,  $E_{vis}$ , in each hemisphere was obtained as in [7], by adding the total energy of the charged tracks,  $E_{charged}$ , of photons identified in the ECAL,  $E_{photon}$ , and of neutral hadrons,  $E_{neut}$ . The latter is the sum of all energy clusters in the calorimeters, after subtracting contributions from identified photons and muons, and contributions consistent with coming from charged tracks.

The missing energy,  $E_{miss}$ , in each hemisphere was then approximated by  $E_{miss} = E_{beam} - E_{vis}$ , where  $E_{beam}$  is one half of the centre-of-mass energy. This assumes that the true (visible plus invisible) energy in each hemisphere is  $E_{beam}$ : an assumption which, according to the Monte Carlo, is accurate to within 5 GeV for 99% of events having thrust greater than 0.85.

3) To reject background associated with  $\nu_e$  and  $\nu_\mu$  (in particular from  $b, \bar{c} \to e^-/\mu^- \mathrm{X}$  decays), hemispheres were used only if no  $e^\pm$  or  $\mu^\pm$  were identified amongst the tracks passing within 2.5 cm of the primary vertex in the  $r\phi$  projection and 7 cm of it in z. This cut rejected 53.2% of hemispheres in the data and 53.5% in the Monte Carlo.

To achieve a high veto efficiency for this background, the cuts used for the lepton identification were extremely loose:

i) Muon identification was attempted down to momenta of 1 GeV. Particles were assumed to be  $\mu^{\pm}$  if they satisfied either:

$$N_{fire} \ge 0.4 N_{exp}$$
 and  $N_{10} \ge 3$ ,

or: 
$$N_{\mu} \geq 2$$
 and  $X_{mult} \leq 2$ ,

where  $N_{fire}$  is the number of planes in the HCAL which fired within a road around the track and  $N_{exp}$  is the number which a  $\mu^{\pm}$  of that momentum would be expected to cross;  $N_{10}$  and  $N_3$  are the number of planes which fired within the road in the last ten and the last three layers of the HCAL respectively;  $N_{\mu}$  is the number of fired planes in the muon chambers and  $X_{mult}$  is the average hit multiplicity per layer in the HCAL, again both within the road around the track [8].

For particles with momenta of greater than 7 GeV, the requirement  $N_{10} \geq 3$  was replaced by the requirement that  $N_{10} \geq 5$ , and either  $N_3 \geq 1$  or  $N_{\mu} \geq 1$ .

ii) Particles were assumed to be  $e^{\pm}$  if their dE/dx satisfied  $\chi_e^2 < 9$  and  $\chi_e^2 - \chi_\pi^2 < -7$ , where  $\chi_e$  ( $\chi_\pi$ ) is the difference between the measured dE/dx and that expected for an  $e^{\pm}$  ( $\pi^{\pm}$ ), divided by the estimated error on this difference. No explicit momentum cut was employed.

Particles with momenta in excess of 1 GeV and  $\chi_e^2 < 9$  were also identified as  $e^{\pm}$  if their longitudinal and transverse estimators in the ECAL,  $R_L$  and  $R_T$ , satisfied  $|R_L| < 3$  and  $R_T > -3$ . The estimator  $R_T$  is based on a comparison of the measured track momentum with the energy deposited in the four ECAL towers closest to the extrapolated track, while  $R_L$  compares the measured longitudinal shower profile with that expected for an electron. For true  $e^{\pm}$ , both  $R_L$  and  $R_T$  have a roughly Gaussian distribution of unit width, centred at zero [8].

Hemispheres in which the only identified leptons are  $e^{\pm}$  from gamma

conversions need not be eliminated. Conversions were recognized by searching for pairs of oppositely charged tracks, both identified as  $e^{\pm}$ , and neither passing within 0.2 cm of the primary vertex in the  $r\phi$  projection. At their point of closest approach in this projection, the two tracks were additionally required to have a separation of less than 2 cm and an invariant mass of less than 20 MeV. Furthermore, this point was required to lie near one of the detector walls. This procedure flagged 28% of the  $e^{\pm}$  from conversions, whilst incorrectly flagging only 1% of the  $e^{\pm}$  from other sources.

4) Hemispheres in which the measured missing energy is large as a result of the finite detector resolution are another major source of background. As this problem is equally as likely to occur in light quark and  $c\bar{c}$  events, as in  $b\bar{b}$  events, this background can be reduced by a factor of roughly five by selecting  $b\bar{b}$  events. This selection makes use of the relatively long b lifetime and the precision of the VDET. It proceeds as follows:

The tracks in each event are clustered into jets using the JADE algorithm [9]. The distance, D, of closest approach of each track to the primary vertex (in three dimensions) is calculated. D is given a positive sign if the vector joining the primary vertex to the point at which the track passes closest to the axis of its corresponding jet, makes an angle of less than 90° to the jet direction, or a negative sign otherwise. Detector resolution smears the D of tracks from the primary vertex according to a roughly Gaussian probability distribution  $\rho(D)$ , centred at D=0. As tracks from the decay of long-lived particles such as bhadrons nearly always have positive D, the region D<0 is dominated by tracks from the primary vertex and hence can be used to measure the distribution  $\rho(D)$ . Knowing  $\rho(D)$ , a confidence level  $\alpha_i = \int_{D_i}^{\infty} \rho(x) dx$  is calculated for each track, i, in an event, that it comes from the primary vertex. The confidence level  $\alpha^{event}$  of an event containing N tracks is then defined as the probability that N tracks coming from the primary vertex could yield a value of  $\prod_{i=1}^{N} \alpha_i$  less than the measured one. The confidence level of an event-hemisphere  $\alpha^{hemi}$  is similarly defined.

The  $b\bar{b}$  events are tagged by requiring  $\alpha^{event} < 0.005$ . The Monte Carlo indicates that this yields  $b\bar{b}$  events with an efficiency of 77% and a purity of 81%. The performance on the data is somewhat worse and is discussed in Section 4.3.

#### 4 Corrections to the Monte Carlo

The measurement of the  $b \to \tau^- \bar{\nu}_\tau X$  branching ratio relies on a comparison of the  $E_{miss}$  spectrum in the data with that in the Monte Carlo. The missing energy resolution,  $e^{\pm}/\mu^{\pm}$  identification efficiency and performance of the  $b\bar{b}$  tag can however be measured using the data itself and then used to correct the simulation. This procedure is described in this Section. The associated systematics are discussed in Section 5.1.

#### 4.1 The Missing Energy Resolution

To study the resolution, it is desirable to minimise the effect of semileptonic decays which otherwise distort the positive tail of the  $E_{miss}$  spectrum. This was achieved

by studying event-hemispheres selected virtually as in Section 3, but tagging light quark rather than  $b\bar{b}$  events. This tag required  $\alpha^{event} > 0.5$  and yielded light quark/ $c\bar{c}/b\bar{b}$  events in the ratio 89:10:1 respectively.

The resultant data and Monte Carlo  $E_{miss}$  spectra are compared in Fig. 1a. They are in rather poor agreement. The purpose of this subsection will be to seek corrections to map the Monte Carlo spectrum onto the data one.

As a first step, the hemispheres were binned in a three-dimensional grid according to the fractional contributions to  $E_{vis}$  of the charged, photon and neutral hadronic energy components. The shape of the  $E_{miss}$  spectrum for the data in a given bin of this grid can only differ significantly from the corresponding Monte Carlo spectrum if the detector simulation is inaccurate. The largest discrepancies were found in hemispheres having a large proportion of neutral hadronic energy  $E_{neut}$ . This is thought to be caused by the Monte Carlo overestimating the number of nuclear interactions in the ALEPH magnet. Sensitivity to this poorly understood effect was reduced by only using hemispheres satisfying  $E_{neut} < 7 \text{ GeV}$  in the analysis. 69.5% of hemispheres passed this cut in the data and 68.8% in the Monte Carlo.

Most of the discrepancy remaining after this cut was removed by scaling  $E_{charged}$ ,  $E_{photon}$  and  $E_{neut}$  in the Monte Carlo hemispheres by factors of  $f_{charged}$ ,  $f_{photon}$  and  $f_{neut}$  respectively. These parameters were obtained by minimising  $\chi^2 = \sum_i (\Delta_i/\sigma_{\Delta i})^2$ , where the sum extends over all the occupied bins in the grid,  $\Delta_i$  is the difference between the mean values of  $E_{miss}$  in data and Monte Carlo in the  $i^{th}$  bin, and  $\sigma_{\Delta i}$  is the error on this difference. The results of this fit are given in Table 1. The large deviation of  $f_{neut}$  from unity confirms the problems with the neutral hadronic energy simulation.

After this recalibration, agreement between data and Monte Carlo was good, except in the region  $E_{miss} > 10$  GeV, where the data was a factor of 1.2 higher than the Monte Carlo. For Monte Carlo hemispheres not containing semi-leptonic decays, this was corrected for simply by weighting the hemispheres in this region by the factor of 1.2. No corresponding correction was applied to hemispheres containing semi-leptonic decays: since the  $E_{miss}$  spectrum of these hemispheres is dominated by the semileptonic decay rather than detector resolution, problems in the tail of the resolution function have negligible effect on them.

The agreement between data and Monte Carlo after applying these corrections and the  $E_{neut} < 7$  GeV cut is shown in Fig. 1b.

According to the Monte Carlo, the  $E_{miss}$  resolution is slightly better in  $b\bar{b}$  than in light quark events, which suggests that the above corrections might not be appropriate for  $b\bar{b}$  tagged events. Indeed, for hemispheres selected as above but using the  $b\bar{b}$  rather than the light quark tag, the central peak of the  $E_{miss}$  spectrum is positioned at a value of  $E_{miss}$  which is  $0.18 \pm 0.04$  GeV higher in the data than in the (recalibrated) Monte Carlo. Semileptonic b and c decays have a significant effect on the tails of these spectra, but not on the position of the central peak. This discrepancy therefore indicates that a further correction to the Monte Carlo resolution function is needed for  $b\bar{b}$  tagged hemispheres. The  $E_{vis}$  of such

hemispheres was therefore scaled by an additional factor  $f_{extra} = 0.996 \pm 0.001$ .

When estimating the systematic errors on the  $b \to \tau^- \bar{\nu}_{\tau} X$  branching ratio, allowance will be made for the possibility that the weights applied to the Monte Carlo in the region  $E_{miss} > 10$  GeV are incorrect, and for the possibility that the factor  $f_{extra}$  is spurious (results from distortions caused by semileptonic decays).

## 4.2 The $e^{\pm}/\mu^{\pm}$ Identification Efficiency

The histograms in Figs. 2a,b show the efficiencies with which the  $e^{\pm}/\mu^{\pm}$  from  $b, \bar{c} \to e^{-}/\mu^{-}$ X decays are identified, as estimated using the Monte Carlo truth information.

For  $e^{\pm}$  the efficiency was also estimated by selecting gamma conversions as in Section 3, but requiring only one track to be identified as an  $e^{\pm}$ , and then noting the probability of the other track being identified. Corrections were applied to compensate for the estimated 2.5% of these tracks which were not really  $e^{\pm}$  and for the fact that  $e^{\pm}$  in gamma conversions tend to have fewer dE/dx samples, as the two tracks are so close together. The resulting estimates of the  $e^{\pm}$  identification efficiency in both data and Monte Carlo have been superimposed over Fig. 2a. For the Monte Carlo, this estimate is in good agreement with that given by the Monte Carlo truth for  $b, \bar{c} \to e^{-}X$  decays. Small differences are visible between the data and the Monte Carlo however.

The identification efficiency for  $\mu^{\pm}$  with momenta of over 3 GeV should be similar to that for  $\mu^{\pm}$  in  $Z^0 \to \mu^+\mu^-$  events, as such  $\mu^{\pm}$  are expected to pass through the entire HCAL. At lower momenta, the efficiency can be estimated from two-photon  $\to \mu^+\mu^-$  events. In both cases, events with the correct topology were selected in which one of the two particles was positively identified as a  $\mu^{\pm}$ . The  $\mu^{\pm}$  identification efficiency was then obtained from the other track. It has been superimposed over Fig. 2b. Non- $\mu^{\pm}$  background was negligible amongst the  $\mu^{\pm}$  candidates in  $Z^0 \to \mu^+\mu^-$  and below 1% in the two-photon  $\to \mu^+\mu^-$  events.

The  $\mu^{\pm}$  identification efficiency estimated using Monte Carlo two-photon events is lower than that given by the Monte Carlo truth for  $b, \bar{c} \to \mu^{-}X$  decays. This is because in hadronic events, a second particle will sometimes enter the same region of the HCAL as the  $\mu^{\pm}$  and then fire layers of the HCAL which the  $\mu^{\pm}$  failed to. Nonetheless a comparison of the  $\mu^{\pm}$  identification efficiencies in data and Monte Carlo remains meaningful and reveals significant discrepancies in the momentum range 1-3 GeV. Below 1 GeV, the  $\mu^{\pm}$  identification efficiency is zero. This fact causes about 50% of the  $b, \bar{c} \to e^{-}/\mu^{-}X$  background in Fig. 3.

The effect of these discrepancies on the measured branching ratio is corrected for by weighting Monte Carlo hemispheres according to the number and momenta of any  $e^{\pm}/\mu^{\pm}$  they contain from  $b, \bar{c} \to e^{-}/\mu^{-} X$  decays.  $(e^{\pm}/\mu^{\pm}$  from other sources will be discussed in Section 5.1.5).

## 4.3 The Performance of $bar{b}$ Tag

The performance of the bb tag on the data was estimated from the fraction of events passing a single hemisphere tag (requiring one hemisphere to satisfy  $\alpha^{hemi} < \text{cut}$ )

and the fraction passing a double hemisphere tag (requiring both hemispheres to pass this cut). Assuming that for a given event flavour there is no correlation between the two hemispheres, these fractions are directly related to the hemisphere tagging efficiencies for  $b\bar{b}$  and  $c\bar{c}$  events. The single (double) hemisphere tagging efficiency for light quark events is equal to the cut value (cut value squared) as a result of the definition of  $\alpha^{hemi}$ . The performance of the event tag can then be approximately related to that of the double hemisphere tag (to which it is slightly superior).

The tagging efficiencies of  $b\bar{b}$  and  $c\bar{c}$  events are found to be lower in the data than in the Monte Carlo by factors of  $0.79 \pm 0.10$  and  $0.82 \pm 0.09$  respectively. The errors on these numbers allow for the approximation just mentioned.

This discrepancy between data and Monte Carlo arises primarily because of an inaccurate simulation of multiple scattering in the VDET. It is corrected for by weighting the Monte Carlo  $b\bar{b}$  and  $c\bar{c}$  events by these factors.

#### 5 Results

Fig. 3 shows the  $E_{miss}$  distribution for the (recalibrated) Monte Carlo and real data after applying all the cuts of Section 3. The histogram for the Monte Carlo has been subdivided into the contributions coming from: (i)  $b \to \tau^- \bar{\nu}_\tau X$  decays, (ii)  $b, \bar{c} \to e^-/\mu^- X$  decays in which the  $e^{\pm}/\mu^{\pm}$  were not identified, and (iii) "residual background" caused by poor energy measurement. Table 2 summarizes the number of entries in Fig. 3 from each of these sources. As in all the figures in this paper, the contribution from  $b \to \tau^- \bar{\nu}_\tau X$  decays in the Monte Carlo has been scaled by the ratio of the measured branching ratio (given below) to that assumed in the Monte Carlo (2.78%).

To reduce sensitivity to systematic effects (such as the fraction of hemispheres with  $E_{neut} > 7$  GeV), the Monte Carlo histogram was normalized to have the same number of entries as the data, before calculating the  $b \to \tau^- \bar{\nu}_\tau X$  branching ratio. The branching ratio was then obtained from a comparison of the number of hemispheres in the signal region,  $E_{miss} > E_{cut}$ , of the Monte Carlo and data histograms.

In Table 3, the resultant values of the  $b \to \tau^- \bar{\nu}_\tau X$  branching ratio are given for three different values of  $E_{cut}$ . (These results exclude contributions from cascade decays such as  $b \to D_s^- X$ ,  $D_s^- \to \tau^- \bar{\nu}$ ). The systematic errors given in this table are obtained in Section 5.1. As the result obtained using  $E_{cut} = 12$  GeV has the smallest total error, it will be taken as the best estimate of the branching ratio:

B.R.
$$(b \to \tau^- \bar{\nu}_{\tau} X) = 4.08 \pm 0.76 \pm 0.62\%$$
.

#### 5.1 Systematic Effects and Corrections

This subsection examines the systematic errors on the branching ratio. The results given here were obtained using  $E_{cut} = 12$  GeV and are summarized in Table 4. Using larger values of  $E_{cut}$  reduces sensitivity to the residual background, but

increases statistical errors and sensitivity to the b fragmentation function (as a smaller fraction of the semileptonic decay spectrum is being sampled).

#### 5.1.1 Uncertainty in the Residual Background

Following the discussion of Section 4.1, the effect of uncertainties in the residual background will be estimated by:

- (i) Removing the weights applied to the residual background spectrum in the region  $E_{miss} > 10$  GeV. This produces an absolute change in the measured  $b \to \tau^- \bar{\nu}_\tau X$  branching ratio of  $0.42 \pm 0.05\%^1$ .
- (ii) Omitting the scale factor  $f_{extra}$  which was applied to  $E_{vis}$ , which gives an absolute change in the measured branching ratio of  $0.27 \pm 0.07\%$ .

In view of Section 4.1, it is likely that the poor simulation of  $E_{neut}$  will dominate uncertainties in the residual background. A check was therefore made by repeating the analysis without the cut  $E_{neut} < 7$  GeV. This yields an absolute change in the measured branching ratio of  $-0.57 \pm 0.31\%$ .

A further check was made to see if the results were unduly sensitive to the choice of recalibration procedure in Section 4.1. Scaling the  $E_{vis}$  when recalibrating the Monte Carlo, rather than scaling the individual contributions to it  $(E_{charged}, E_{photon} \text{ and } E_{neut})$ , yields a branching ratio of 4.00  $\pm$  0.74%, which is statistically consistent with that in Table 3.

#### 5.1.2 Uncertainty in Neutrino Energy Spectrum

The missing energy spectrum of hemispheres containing semileptonic b decays depends primarily upon  $\langle x_B \rangle = \langle E_B \rangle / E_{beam}$  of the primary b hadrons. This quantity has been measured to be  $0.70 \pm 0.01 \pm 0.02$  [10]. Changing  $\langle x_B \rangle$  by  $\pm 0.022$  (by adjusting  $\epsilon_B$  in the Peterson fragmentation function) produces an absolute change in the measured branching ratio of  $\mp 0.14 \pm 0.08\%$ .

An independent check that the simulation of the  $b, \bar{c} \to e^-/\mu^- X$  missing energy spectrum is correct, was obtained by taking  $b\bar{b}$  tagged hemispheres and requiring the presence of an  $e^{\pm}/\mu^{\pm}$ . The resultant  $E_{miss}$  spectrum is shown in Fig. 4. Its tail is dominated by  $b, \bar{c} \to e^-/\mu^- X$  decays. Data and Monte Carlo are in good agreement.

#### 5.1.3 Uncertainty in $b \rightarrow e^{-}/\mu^{-}X$ Branching Ratio

The  $b \to e^-/\mu^- X$  branching ratio is measured to be  $11.0 \pm 0.4 \pm 0.4\%$  [10]. Changing this branching ratio by  $\pm 0.57\%$  produces an absolute change in the measured  $b \to \tau^- \bar{\nu}_\tau X$  branching ratio of  $\mp 0.13 \pm 0.02\%$ .

The agreement between Monte Carlo and data in Fig. 4 provides a check that the assumed  $b \to e^-/\mu^- X$  branching ratio is reasonable.

<sup>&</sup>lt;sup>1</sup> The error given on this number is the statistical error on the change in the measured branching ratio, taking into account correlations between the two measurements. This is also the case for the similar results given elsewhere in this subsection and in Table 4.

## 5.1.4 $e^{\pm}/\mu^{\pm}$ Identification Efficiencies

The systematic error arising from the uncertainty in the  $e^{\pm}/\mu^{\pm}$  identification efficiencies was taken as one half of the change in the branching ratio resulting from the corrections of Section 4.2. This implies an absolute uncertainty in the  $b \to \tau^- \bar{\nu}_{\tau} X$  branching ratio of  $\pm 0.07 \pm 0.02\%$  arising from  $\mu^{\pm}$  identification and  $\pm 0.03 \pm 0.02\%$  from  $e^{\pm}$  identification.

As the simulation of the  $\mu^{\pm}$  identification efficiency is poorest at low momenta, an independent check was made by repeating the analysis without attempting  $\mu^{\pm}$  identification below 3 GeV. This produces an absolute change in the measured branching ratio of  $0.26 \pm 0.48\%$ . A similar test for  $e^{\pm}$  changed the result by  $-0.05 \pm 0.57\%$ .

A final check was made by selecting  $b\bar{b}$  tagged hemispheres satisfying  $E_{miss} > 16$  GeV and plotting the momentum of the highest momentum identified lepton (which frequently comes from  $b, \bar{c} \to e^-/\mu^- X$ ). This is shown in Figs. 5a,b for the case where this lepton is an  $e^{\pm}/\mu^{\pm}$  respectively. The discrepancies present between Monte Carlo and data are small.

## 5.1.5 $e^{\pm}/\mu^{\pm}$ from other Sources

The Monte Carlo indicates that the probability of a hemisphere being rejected because it contains  $e^{\pm}/\mu^{\pm}$  from  $\pi^{\pm}$  or  $K^{\pm}$  decays, gamma conversions or hadron misidentification, decreases by 2% as  $E_{miss}$  rises from -30 to +30 GeV. If this dependence is different in the data, this will lead to a systematic error on the branching ratio.

The small dependence on  $E_{miss}$  in the Monte Carlo suggests that this is unlikely to be an important effect. The dependence arises because hemispheres with little visible energy tend to have little charged energy and thus fewer tracks which could be identified  $e^{\pm}/\mu^{\pm}$ .

The effect was studied using hemispheres selected with a light quark event tag ( $\alpha^{event} > 0.5$ ) to reduce interference from semileptonic decays. The probability of hemispheres containing  $e^{\pm}/\mu^{\pm}$  was plotted versus  $E_{charged}$ , and was seen to rise from zero to 51%, as  $E_{charged}$  changed from zero to  $E_{beam}$ . (Looking at  $E_{charged}$  has the twin advantage that the probability shows a much larger dependence on it than on  $E_{miss}$ , and that residual hemispheres containing semileptonic decays will not cluster in any one part of the spectrum). The ratio of this plot in data to Monte Carlo could be well parameterized by  $\kappa(1 + \lambda E_{charged})$ , where  $\kappa = 1.02 \pm 0.02$  and  $\lambda = -0.0008 \pm 0.0007$ .

Weighting Monte Carlo hemispheres by a factor  $(1\pm0.0015E_{charged})$  produces an absolute change in the measured branching ratio of  $\pm0.15\pm0.03\%$ .

## 5.1.6 $b\bar{b}$ Selection Efficiencies

Varying the performance of the  $b\bar{b}$  tag in the Monte Carlo in accordance with the errors given in Section 4.3 yields an absolute change in the measured branching ratio of  $\pm 0.05 \pm 0.01\%$ .

The correction factors of Section 4.3 are appropriate for an 'average'  $b\bar{b}$  event. That they might not be correct for bb events containing semileptonic decays is suggested by the fact that the tag gives a slightly worse performance on such events. (The Monte Carlo predicts that the bb tagging efficiency is 1% lower than average for bb events containing semileptonic decays). This was investigated by correcting the resolution function,  $\rho(D)$ , on the distance of closest approach of tracks to the primary vertex (Section 3), to make it the same in the Monte Carlo as in the data. The bb tagging efficiencies predicted by the Monte Carlo with and without this correction were in the ratio 0.849, thus accounting for a large proportion of the discrepancy seen in Section 4.3. For bb events containing semileptonic decays, this ratio took the value 0.846, showing that the correction factors of Section 4.3 are indeed correct for such events. For bb events which not only contained a semileptonic decay, but also contributed to the signal region of Fig. 3, this same ratio took a value  $0.83 \pm 0.04$ . Assuming that the difference between this number and 0.849 is real, implies an absolute systematic error on the measured branching ratio of  $\pm 0.16 \pm 0.28\%$ .

As a check, the  $b \to \tau^- \bar{\nu}_\tau X$  analysis was repeated but with the  $b\bar{b}$  tag being applied only to the hemisphere opposite to that in which  $E_{miss}$  was measured, rather than to the entire event. This ensured that the tagging efficiency was uncorrelated with the characteristics of the hemisphere being studied. It yielded a branching ratio of  $2.88 \pm 0.91\%$  (differing by  $-1.20 \pm 0.65\%$  from that in Table 3).

#### 5.1.7 Other Sources of $\tau^{\pm}$

 $D_s^- \to \tau^- \bar{\nu}$  decays are expected to be the only other significant source of  $\tau^{\pm}$ . This process is predicted to have a branching ratio of  $3^{+4}_{-2}\%$  [11], which according to the Monte Carlo, implies that in the region  $E_{miss} > 12$  GeV of Fig. 3, there are six entries corresponding to  $D_s^- \to \tau^- \bar{\nu}$  decays. Changing the branching ratio of  $D_s^- \to \tau^- \bar{\nu}$  by  $\pm 3\%$  alters the measured  $b \to \tau^- \bar{\nu}_{\tau} X$  branching ratio by  $\pm 0.21 \pm 0.10\%$ .

#### 5.1.8 Detector Problems

The number of entries in the positive tail of the  $E_{miss}$  spectrum in Fig. 1b is sensitive to the detector resolution and detector inefficiencies. The data were checked for unexpected detector failures by studying the number of such entries as a function of time and as a function of the direction of the missing energy vector. No fluctuations inconsistent with Poisson statistics were seen in these plots. Any systematics arising from this source are in any case already included in those of Section 5.1.1.

#### 6 Conclusions

The  $b \to \tau^- \bar{\nu}_{\tau} X$  branching ratio has been measured to be  $4.08 \pm 0.76 \pm 0.62\%$ .

This result is compatible with the standard model prediction of  $2.83 \pm 0.31\%$ , and rules out the more exotic predictions of [2].

#### Acknowledgements

We are indebted to our colleagues in the accelerator divisions for the good performance of the LEP storage ring. We thank also the engineers and technicians of all our institutions for their support in constructing ALEPH. Those of us from non-member countries thank CERN for its hospitality.

#### References

- [1] P. Heiliger, L.M. Sehgal, Phys. Lett. **B229** (1989) 409
- [2] B. Grzadkowski, W.-S. Hou, Phys. Lett. **B283** (1992) 427
- [3] D. Decamp et al., ALEPH Collab., Nucl. Instr. and Meth. B294 (1990) 121
  G. Batignani et al., "Recent Results and Running Experience of the new ALEPH Vertex Detector", 1991 IEEE Nuclear Science Symposium, Santa Fe, U.S.A.
- [4] D. Decamp et al., ALEPH Collab., Phys. Lett **B231** (1989) 519, Section 3.1
- [5] T. Sjörstrand and M. Bengtsson, Comp. Phys. Com. 43 (1987) 367JETSET 7.2 User's Manual
- [6] C. Peterson et al., Phys. Rev. **D27** (1983) 105
- [7] D. Decamp et al., ALEPH Collab., Phys. Lett. **B246** (1990) 306, Section 2.1
- [8] D. Decamp et al., ALEPH Collab., Phys. Lett. **B244** (1990) 551, Sections 4 and 5
- [9] W. Bartel *et al.*, JADE Collab., Z. Phys. **C33** (1986) 23. The parameter  $y_{cut}$  in the algorithm was set to 0.02.
- [10] "Heavy Flavour Physics with Leptons", ALEPH Collab., XXVI<sup>th</sup> International Conference on High Energy Physics, Dallas (1992)
- [11] G. Martinelli et al., Nucl. Phys. **B376** (1992) 172

Table 1: Recalibration parameters needed for Monte Carlo.

	Value
$f_{charged}$	$0.999 \pm 0.002$
$f_{photon}$	$0.998 \pm 0.003$
$f_{neut}$	$0.900 \pm 0.020$

Table 2: Number of entries in Fig. 3. The Monte Carlo numbers are scaled so as correspond to a  $b \to \tau^- \bar{\nu}_\tau X$  branching ratio of 4.08%. They have also been normalised to have the same total number of entries as the data.

Bin	Data	Monte Carlo			
(GeV)		$b \to \tau^- \bar{\nu}_{\tau} X$	$b, \bar{c} \rightarrow e^-/\mu^- X$	Residual Background	Total
$-30 < E_{miss} < 8$	6840	107	288	6456	6851
$8 < E_{miss} < 12$	407	63	71	263	397
$12 < E_{miss} < 16$	146	53	32	56	141
$16 < E_{miss} < 20$	54	33	20	12	65
$20 < E_{miss} < 30$	55	30	20	0	50

Table 3: Results for the  $b \to \tau^- \bar{\nu}_\tau X$  branching ratio.

$E_{cut}$ (GeV)	$b \to \tau^- \bar{\nu}_\tau X$ Branching Ratio
12	$4.08 \pm 0.76 \pm 0.62 \%$
16	$3.76 \pm 0.91 \pm 0.46 \%$
20	$4.91 \pm 1.44 \pm 0.68~\%$

Table 4: Systematic errors obtained when  $E_{cut}=12~{
m GeV}$ 

Systematic Effect	Absolute Change in $b \to \tau^- \bar{\nu}_\tau X$ Branching Ratio	
Uncertainty in residual background for $E_{miss} > 10 \text{ GeV}$	$\pm\ 0.42 \pm 0.05\%$	
Uncertainty in residual background: $f_{extra}$	$\pm~0.27\pm0.07\%$	
$\pm 0.022$ change in $\langle x_B \rangle$	$\mp 0.14 \pm 0.08\%$	
$\pm 0.57\%$ change in $b \to e^-/\mu^- X$ branching ratio	$\mp 0.13 \pm 0.02\%$	
Uncertainty in $\mu^{\pm}$ identification efficiency	$\pm~0.07\pm0.02\%$	
Uncertainty in $e^{\pm}$ identification efficiency	$\pm~0.03\pm0.02\%$	
Uncertainty in $e^{\pm}/\mu^{\pm}$ from other sources	$\pm~0.15\pm0.03\%$	
Uncertainty in $bar{b}$ tag efficiency	$\pm 0.05 \pm 0.01\%$	
Same again for events with semileptonic decay	$\pm 0.16 \pm 0.28\%$	
$\pm 3\%$ change in $D_s^-  o  au^- ar{ u}$ branching ratio	$\mp 0.21 \pm 0.10\%$	
Total Systematic Error	$\pm 0.62\%$	

## **Figure Captions**

Fig. 1:  $E_{miss}$  spectrum (a) prior to and (b) after the corrections of Section 4.1 (including the  $E_{neut} < 7$  GeV cut), for hemispheres selected using the light quark event tag and  $e^{\pm}/\mu^{\pm}$  rejection cut.

Figs. 2a,b: Comparison of  $e^{\pm}/\mu^{\pm}$  identification efficiencies in Monte Carlo with those in the data.

Fig. 3:  $E_{miss}$  spectrum after application of all the cuts of Section 3.

Fig. 4:  $E_{miss}$  spectrum of  $b\bar{b}$  tagged hemispheres in which the presence of  $e^{\pm}/\mu^{\pm}$  is required.

Figs. 5a,b: Momentum spectrum of highest momentum lepton if it is an  $e^{\pm}/\mu^{\pm}$  respectively. Only  $b\bar{b}$  tagged hemispheres with  $E_{miss} > 16$  GeV have been used.

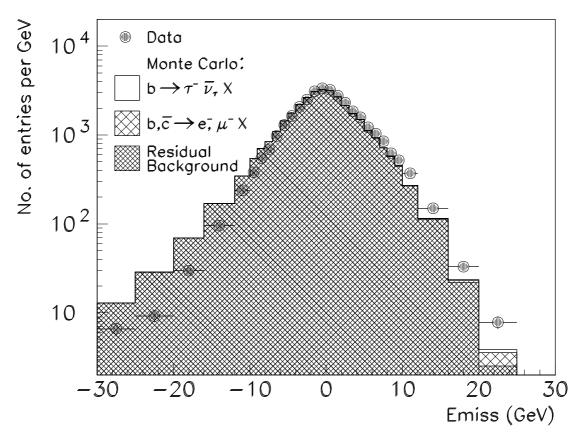


Fig. 1a : Emiss before recalibration Using light quark tag and  $\mathbf{e}^{\ddagger}, \mu^{\ddagger}$  rejection

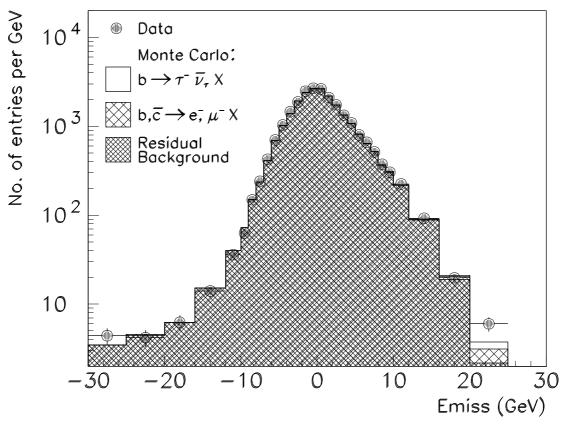


Fig. 1b : Emiss after recalibration Using light quark tag and  $e^{\dagger}$ ,  $\mu^{\dagger}$  rejection and Eneut < 7 GeV cut

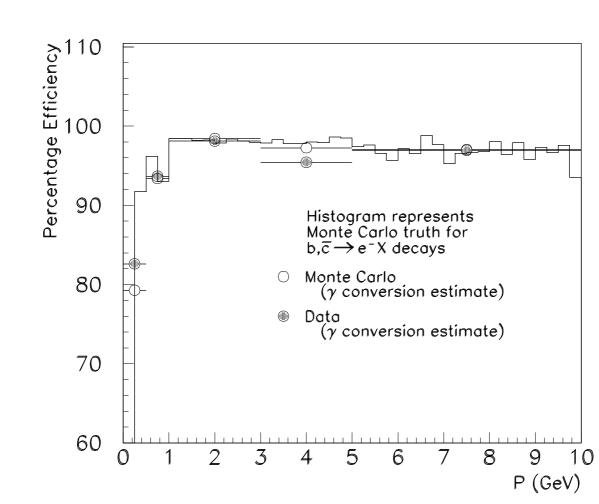


Fig. 2a: e<sup>±</sup> identification efficiency

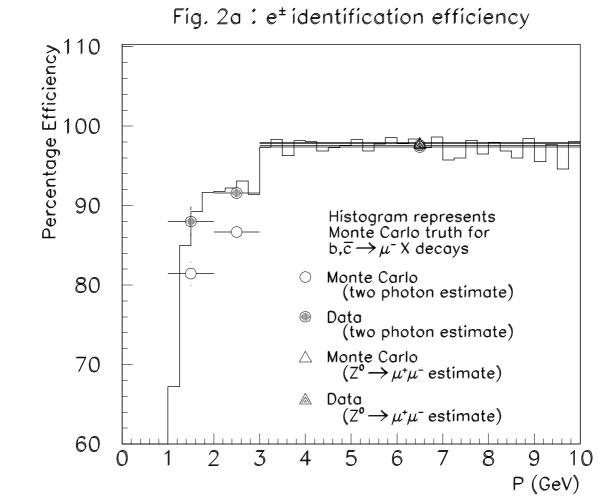


Fig. 2b:  $\mu^{\pm}$  identification efficiency

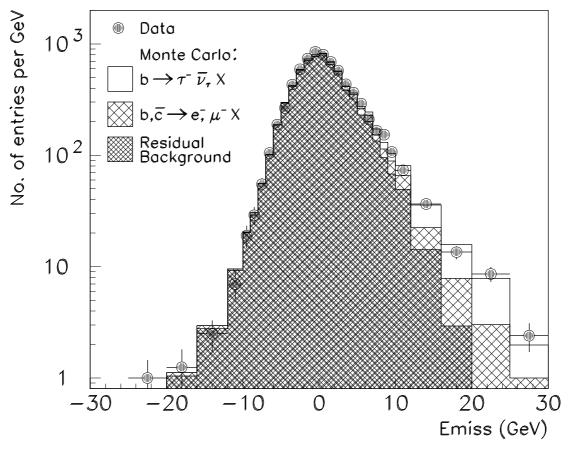


Fig. 3: Emiss after all the cuts of Section 3

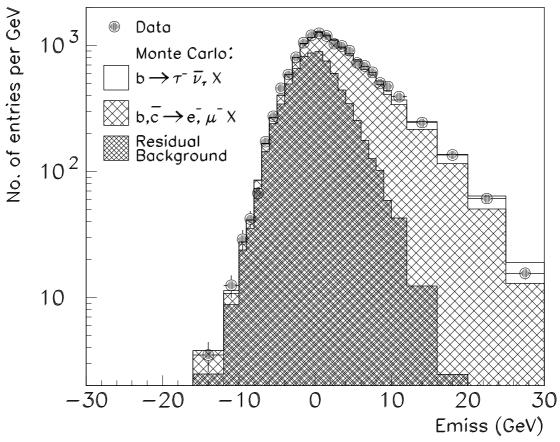


Fig. 4: Emiss using  $b\bar{b}$  tag and requiring presence of  $e^{t}$ ,  $\mu^{t}$ 

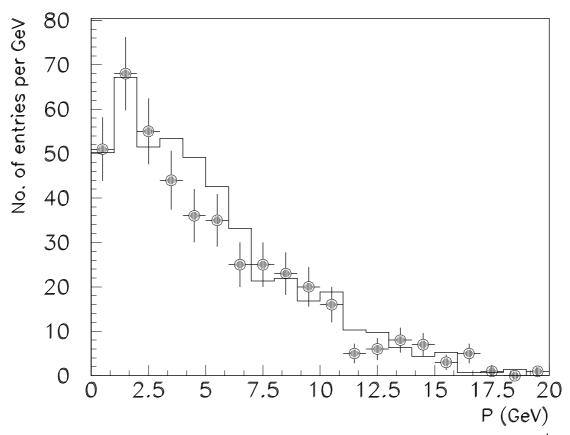


Fig 5a: P of highest momentum lepton if e<sup>±</sup> bb tagged hemisheres with Emiss > 16 GeV

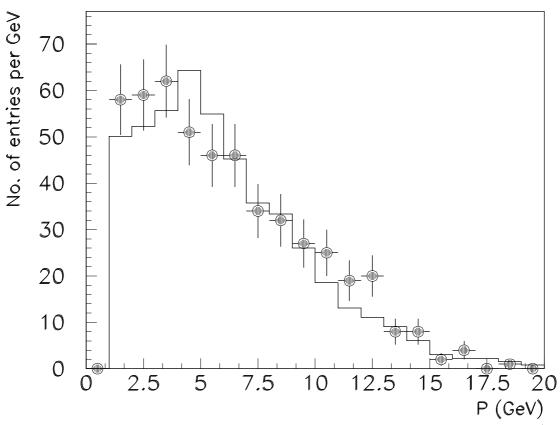


Fig 5b: P of highest momentum lepton if  $\mu^{\pm}$  bb tagged hemispheres with Emiss > 16 GeV