

Two-dimensional analysis of the Bose-Einstein correlations in e^+e^- annihilation at the \mathbb{Z}^0 peak

P. Abreu, W. Adam, T. Adye, P. Adzic, Z. Albrecht, T. Alderweireld, G D. Alekseev, R. Alemany, T. Allmendinger, P P. Allport, et al.

▶ To cite this version:

P. Abreu, W. Adam, T. Adye, P. Adzic, Z. Albrecht, et al.. Two-dimensional analysis of the Bose-Einstein correlations in e^+e^- annihilation at the Z^0 peak. Physics Letters B, 2000, 471, pp.460-470. 10.1016/S0370-2693(99)01391-X. in 2p3-00003905

HAL Id: in2p3-00003905 https://in2p3.hal.science/in2p3-00003905v1

Submitted on 26 Jan 2000

HAL is a multi-disciplinary open access archive for the deposit and dissemination of scientific research documents, whether they are published or not. The documents may come from teaching and research institutions in France or abroad, or from public or private research centers.

L'archive ouverte pluridisciplinaire **HAL**, est destinée au dépôt et à la diffusion de documents scientifiques de niveau recherche, publiés ou non, émanant des établissements d'enseignement et de recherche français ou étrangers, des laboratoires publics ou privés.

EUROPEAN ORGANIZATION FOR NUCLEAR RESEARCH

CERN-EP/99-160

12 November 1999

Two-dimensional Analysis of the Bose-Einstein Correlations in e^+e^- Annihilation at the Z^0 peak

DELPHI Collaboration

Abstract

The study of the directional dependence of two-particle correlations in the hadronic decays of the Z^0 boson is performed using the data collected by the DELPHI experiment in the 1992–1995 running periods. The comparison between the transverse, R_{\perp} , and longitudinal, R_{\parallel} , correlation radii confirms the string model prediction that the transverse correlation length is smaller than the longitudinal one, with the measured values of $R_{\perp} = 0.53 \pm 0.08 \,\mathrm{fm}$ and $R_{\parallel} = 0.85 \pm 0.08 \,\mathrm{fm}$, for selected $Z^0 \to q\bar{q}$ events.

(Submitted to Physics Letters B)

P.Abreu²², W.Adam⁵², T.Adye³⁸, P.Adzic¹², Z.Albrecht¹⁸, T.Alderweireld², G.D.Alekseev¹⁷, R.Alemany⁵¹, T.Allmendinger¹⁸, P.P.Allport²³, S.Almehed²⁵, U.Amaldi^{9,29}, N.Amapane⁴⁷, S.Amato⁴⁹, E.G.Anassontzis³, P.Andersson⁴⁶, A.Andreazza⁹, S.Andringa²², P.Antilogus²⁶, W-D.Apel¹⁸, Y.Arnoud⁹, B.Åsman⁴⁶, J-E.Augustin²⁶, A.Augustinus⁹, P.Baillon⁹, P.Bambade²⁰, F.Barao²², G.Barbiellini⁴⁸, R.Barbier²⁶, D.Y.Bardin¹⁷, G.Barker¹⁸, A.Baroncelli⁴⁰, M.Battaglia¹⁶, M.Baubillier²⁴, K-H.Becks⁵⁴, M.Begalli⁶, A.Behrmann⁵⁴, P.Beilliere⁸, Yu.Belokopytov⁹, K.Belous⁴⁴, N.C.Benekos³³, A.C.Benvenuti⁵, C.Berat¹⁵, M.Berggren²⁴, D.Bertrand², M.Besancon⁴¹, M.Bigi⁴⁷, M.S.Bilenky¹⁷, M-A.Bizouard²⁰, D.Bloch¹⁰, H.M.Blom³², M.Bonesini²⁹, M.Boonekamp⁴¹, P.S.L.Booth²³, A.W.Borgland⁴, G.Borisov²⁰, C.Bosio⁴³, O.Botner⁵⁰, E.Boudinov³², B.Bouquet²⁰, C.Bourdarios²⁰, T.J.V.Bowcock²³, I.Boyko¹⁷, I.Bozovic¹², M.Bozzo¹⁴, M.Bracko⁴⁵, P.Branchini⁴⁰, R.A.Brenner⁵⁰, P.Bruckman⁹, J-M.Brunet⁸, L.Bugge³⁴ $T. Buran^{34}, \quad B. Buschbeck^{52}, \quad P. Buschmann^{54}, \quad S. Cabrera^{51}, \quad M. Caccia^{28}, \quad M. Calvi^{29}, \quad T. Camporesi^{9}, \quad V. Canale^{39}$ $F. Carena^9, \quad L. Carroll^{23}, \quad C. Caso^{14}, \quad M. V. Castillo \ Gimenez^{51}, \quad A. Cattai^9, \quad F. R. Cavallo^5, \quad V. Chabaud^9, \quad M. Chapkin^{44}, \quad A. Cattai^9, \quad A.$ $Ph. Charpentier^9, \quad P. Checchia^{37}, \quad G.A. Chelkov^{17}, \quad R. Chierici^{47}, \quad P. Chliapnikov^{9,44}, \quad P. Chochula^7, \quad V. Chorowicz^{26}, \quad P. Chierici^{47}, \quad P. Chierici^{47}, \quad P. Chierici^{47}, \quad P. Chierici^{47}, \quad P. Chochula^{47}, \quad$ J.Chudoba³¹, K.Cieslik¹⁹, P.Collins⁹, R.Contri¹⁴, E.Cortina⁵¹, G.Cosme²⁰, F.Cossutti⁹, H.B.Crawley¹, D.Crennell³⁸, S.Crepe¹⁵, G.Crosetti¹⁴, J.Cuevas Maestro³⁵, S.Czellar¹⁶, M.Davenport⁹, W.Da Silva²⁴, G.Della Ricca⁴⁸, P.Delpierre²⁷, N.Demaria⁹, A.De Angelis⁴⁸, W.De Boer¹⁸, C.De Clercq², B.De Lotto⁴⁸, A.De Min³⁷, L.De Paula⁴⁹, H.Dijkstra⁹, L.Di Ciaccio^{9,39}, J.Dolbeau⁸, K.Doroba⁵³, M.Dracos¹⁰, J.Drees⁵⁴, M.Dris³³, A.Duperrin²⁶, J-D.Durand⁹, G.Eigen⁴, T.Ekelof⁵⁰, G.Ekspong⁴⁶, M.Ellert⁵⁰, M.Elsing⁹, J-P.Engel¹⁰, M.Espirito Santo⁹, G.Fanourakis¹², D.Fassouliotis¹², J.Fayot²⁴, M.Feindt¹⁸, A.Ferrer⁵¹, E.Ferrer-Ribas²⁰, F.Ferro¹⁴, S.Fichet²⁴, A.Firestone¹, U.Flagmeyer⁵⁴, H.Foeth⁹, E.Fokitis³³, F.Fontanelli¹⁴, B.Franek³⁸, A.G.Frodesen⁴, R.Fruhwirth⁵², F.Fulda-Quenzer²⁰, J.Fuster⁵¹, A.Galloni²³, D.Gamba⁴⁷, S.Gamblin²⁰, M.Gandelman⁴⁹, C.Garcia⁵¹, C.Gaspar⁹, M.Gaspar⁴⁹, U.Gasparini³⁷, Ph.Gavillet⁹, E.N.Gazis³³, D.Gele¹⁰, T.Geralis¹², N.Ghodbane²⁶, I.Gil⁵¹, F.Glege⁵⁴, R.Gokieli^{9,53}, B.Golob^{9,45}, G.Gomez-Ceballos⁴², P.Goncalves²², I.Gonzalez Caballero⁴², G.Gopal³⁸, L.Gorn¹, Yu.Gouz⁴⁴, V.Gracco¹⁴, J.Grahl¹, E.Graziani⁴⁰, P.Gris⁴¹, G.Grosdidier²⁰, K.Grzelak⁵³, J.Guy³⁸, C.Haag¹⁸, F.Hahn⁹, S.Hahn⁵⁴, S.Haider⁹, A.Hallgren⁵⁰, K.Hamacher⁵⁴, J.Hansen³⁴, F.J.Harris³⁶, V.Hedberg^{9,25}, S.Heising¹⁸, J.J.Hernandez⁵¹, P.Herquet², H.Herr⁹, T.L.Hessing³⁶, $J.-M. Heuser^{54}, \ E. Higon^{51}, \ S-O. Holmgren^{46}, \ P.J. Holt^{36}, \ S. Hoorelbeke^2, \ M. Houlden^{23}, \ J. Hrubec^{52}, \ M. Huber^{18}, \ K. Huet^2, \ Houlden^{24}, \ Houlden^{25}, \ Houlden$ G.J.Hughes²³, K.Hultqvist^{9,46}, J.N.Jackson²³, R.Jacobsson⁹, P.Jalocha¹⁹, R.Janik⁷, Ch.Jarlskog²⁵, G.Jarlskog²⁵, P.Jarry⁴¹, B.Jean-Marie²⁰, D.Jeans³⁶, E.K.Johansson⁴⁶, P.Jonsson²⁶, C.Joram⁹, P.Juillot¹⁰, L.Jungermann¹⁸, F.Kapusta²⁴, K.Karafasoulis¹², S.Katsanevas²⁶, E.C.Katsoufis³³, R.Keranen¹⁸, G.Kernel⁴⁵, B.P.Kersevan⁴⁵, B.A.Khomenko¹⁷, N.N.Khovanski¹⁷, A.Kiiskinen¹⁶, B.King²³, A.Kinvig²³, N.J.Kjaer⁹, O.Klapp⁵⁴, H.Klein⁹, P.Kluit³², P.Kokkinias¹², V.Kostioukhine⁴⁴, C.Kourkoumelis³, O.Kouznetsov¹⁷, M.Krammer⁵², E.Kriznic⁴⁵, Z.Krumstein¹⁷, P.Kubinec⁷, J.Kurowska⁵³, K.Kurvinen¹⁶, J.W.Lamsa¹, D.W.Lane¹, V.Lapin⁴⁴, J-P.Laugier⁴¹, R.Lauhakangas¹⁶, G.Leder⁵², F.Ledroit¹⁵, V.Lefebure², L.Leinonen⁴⁶, A.Leisos¹², R.Leitner³¹, J.Lemonne², G.Lenzen⁵⁴, V.Lepeltier²⁰, $T.Lesiak^{19},\ M.Lethuillier^{41},\ J.Libby^{36},\ W.Liebig^{54},\ D.Liko^9,\ A.Lipniacka^{9,46},\ I.Lippi^{37},\ B.Loerstad^{25},\ J.G.Loken^{36},$ $J.H.Lopes^{49},\ J.M.Lopez^{42},\ R.Lopez-Fernandez^{15},\ D.Loukas^{12},\ P.Lutz^{41},\ L.Lyons^{36},\ J.MacNaughton^{52},\ J.R.Mahon^{6},$ $A.Maio^{22}, \quad A.Malek^{54}, \quad T.G.M.Malmgren^{46}, \quad S.Maltezos^{33}, \quad V.Malychev^{17}, \quad F.Mandl^{52}, \quad J.Marco^{42}, \quad R.Marco^{42}, \quad A.Malek^{54}, \quad$ B.Marechal⁴⁹, M.Margoni³⁷, J-C.Marin⁹, C.Mariotti⁹, A.Markou¹², C.Martinez-Rivero²⁰, F.Martinez-Vidal⁵¹, S.Marti i Garcia⁹, J.Masik¹³, N.Mastroyiannopoulos¹², F.Matorras⁴², C.Matteuzzi²⁹, G.Matthiae³⁹, F.Mazzucato³⁷, M.Mazzucato³⁷, M.Mc Cubbin²³, R.Mc Kay¹, R.Mc Nulty²³, G.Mc Pherson²³, C.Meroni²⁸, W.T.Meyer¹, E.Migliore⁹, $L. Mirabito^{26}, \quad W. A. Mitaroff^{52}, \quad U. Mjoernmark^{25}, \quad T. Moa^{46}, \quad M. Moch^{18}, \quad R. Moeller^{30}, \quad K. Moenig^{9,11}, \quad M. R. Monge^{14}, \quad M. Morgen, \quad M. Moeller^{30}, \quad M. Moeller^{30$ D.Moraes⁴⁹, X.Moreau²⁴, P.Morettini¹⁴, G.Morton³⁶, U.Mueller⁵⁴, K.Muenich⁵⁴, M.Mulders³², C.Mulet-Marquis¹⁵, R.Muresan²⁵, W.J.Murray³⁸, B.Muryn¹⁹, G.Myatt³⁶, T.Myklebust³⁴, F.Naraghi¹⁵, M.Nassiakou¹², F.L.Navarria⁵, S.Navas⁵¹, K.Nawrocki⁵³, P.Negri²⁹, N.Neufeld⁹, R.Nicolaidou⁴¹, B.S.Nielsen³⁰, P.Niezurawski⁵³, M.Nikolenko^{10,17} V.Nomokonov¹⁶, A.Nygren²⁵, V.Obraztsov⁴⁴, A.G.Olshevski¹⁷, A.Onofre²², R.Orava¹⁶, G.Orazi¹⁰, K.Osterberg¹⁶, A.Ouraou⁴¹, M.Paganoni²⁹, S.Paiano⁵, R.Pain²⁴, R.Paiva²², J.Palacios³⁶, H.Palka¹⁹, Th.D.Papadopoulou^{9,33}, L.Pape⁹, C.Parkes⁹, F.Parodi¹⁴, U.Parzefall²³, A.Passeri⁴⁰, O.Passon⁵⁴, T.Pavel²⁵, M.Pegoraro³⁷, L.Peralta²², M.Pernicka⁵², A.Perrotta⁵, C.Petridou⁴⁸, A.Petrolini¹⁴, H.T.Phillips³⁸, F.Pierre⁴¹, M.Pimenta²², E.Piotto²⁸, T.Podobnik⁴⁵, M.E.Pol⁶, G.Polok¹⁹, P.Poropat⁴⁸, V.Pozdniakov¹⁷, P.Privitera³⁹, N.Pukhaeva¹⁷, A.Pullia²⁹, D.Radojicic³⁶, S.Ragazzi²⁹, H.Rahmani³³, J.Rames¹³, P.N.Ratoff²¹, A.L.Read³⁴, P.Rebecchi⁹, N.G.Redaelli²⁹, M.Regler⁵², J.Rehn¹⁸, D.Reid³², R.Reinhardt⁵⁴, P.B.Renton³⁶, L.K.Resvanis³, F.Richard²⁰, J.Ridky¹³, G.Rinaudo⁴⁷, I.Ripp-Baudot¹⁰, O.Rohne³⁴, A.Romero⁴⁷, P.Ronchese³⁷, E.I.Rosenberg¹, P.Rosinsky⁷, P.Roudeau²⁰, T.Rovelli⁵, Ch.Royon⁴¹, V.Ruhlmann-Kleider⁴¹, A.Ruiz⁴², H.Saarikko¹⁶, Y.Sacquin⁴¹, A.Sadovsky¹⁷, G.Sajot¹⁵, J.Salt⁵¹, D.Sampsonidis¹², M.Sannino¹⁴, Ph.Schwerling²⁴, B.Schwering⁵⁴, U.Schwickerath¹⁸, F.Scuri⁴⁸, P.Seager²¹, Y.Sedykh¹⁷, A.M.Segar³⁶, N.Seibert¹⁸, R.Sekulin³⁸, R.C.Shellard⁶, M.Siebel⁵⁴, L.Simard⁴¹, F.Simonetto³⁷, A.N.Sisakian¹⁷, G.Smadja²⁶, O.Smirnova²⁵, $G.R.Smith^{38}, \quad A.Sokolov^{44}, \quad O.Solovianov^{44}, \quad A.Sopczak^{18}, \quad R.Sosnowski^{53}, \quad T.Spassov^{22}, \quad E.Spiriti^{40}, \quad S.Squarcia^{14}, \quad A.Sopczak^{18}, \quad A.Sokolov^{44}, \quad A.Sokolov^{44}, \quad A.Sokolov^{44}, \quad A.Sopczak^{18}, \quad A.Sokolov^{44}, \quad A.So$ C.Stanescu⁴⁰, S.Stanic⁴⁵, M.Stanitzki¹⁸, K.Stevenson³⁶, A.Stocchi²⁰, J.Strauss⁵², R.Strub¹⁰, B.Stugu⁴, M.Szczekowski⁵³, M.Szeptycka⁵³, T.Tabarelli²⁹, A.Taffard²³, F.Tegenfeldt⁵⁰, F.Terranova²⁹, J.Thomas³⁶, $J. Timmer mans ^{32}, \quad N. Tinti ^{5}, \quad L.G. T katchev ^{17}, \quad M. Tobin ^{23}, \quad S. Todorova ^{9}, \quad A. Tomaradze ^{2}, \quad B. Tome ^{22}, \quad A. Tonazzo ^{9}, \quad A.$ L.Tortora⁴⁰, P.Tortosa⁵¹, G.Transtromer²⁵, D.Treille⁹, G.Tristram⁸, M.Trochimczuk⁵³, C.Troncon²⁸, M-L.Turluer⁴¹, I.A.Tyapkin¹⁷, P.Tyapkin²⁵, S.Tzamarias¹², O.Ullaland⁹, V.Uvarov⁴⁴, G.Valenti^{9,5}, E.Vallazza⁴⁸, C.Vander Velde², P.Van Dam³², W.Van den Boeck², W.K.Van Doninck², J.Van Eldik^{9,32}, A.Van Lysebetten², N.van Remortel², I.Van Vulpen³², G.Vegni²⁸, L.Ventura³⁷, W.Venus^{38,9}, F.Verbeure², P.Verdier²⁶, M.Verlato³⁷, L.S.Vertogradov¹⁷, V.Verzi²⁸, D.Vilanova⁴¹, L.Vitale⁴⁸, E.Vlasov⁴⁴, A.S.Vodopyanov¹⁷, G.Voulgaris³, V.Vrba¹³, H.Wahlen⁵⁴, C.Walck⁴⁶, A.J.Washbrook²³, C.Weiser⁹, D.Wicke⁵⁴, J.H.Wickens², G.R.Wilkinson³⁶, M.Winter¹⁰, M.Witek¹⁹, G.Wolf⁹, J.Yi¹, O.Yushchenko⁴⁴, A.Zaitsev⁴⁴, A.Zaitsev⁴⁴, P.Zalewski⁵³, D.Zavrtanik⁴⁵, E.Zevgolatakos¹², N.I.Zimin^{17,25}, A.Zintchenko¹⁷, Ph.Zoller¹⁰, G.C.Zucchelli⁴⁶, G.Zumerle³⁷

```
<sup>1</sup>Department of Physics and Astronomy, Iowa State University, Ames IA 50011-3160, USA
<sup>2</sup>Physics Department, Univ. Instelling Antwerpen, Universiteitsplein 1, B-2610 Antwerpen, Belgium
 and IIHE, ULB-VUB, Pleinlaan 2, B-1050 Brussels, Belgium
 and Faculté des Sciences, Univ. de l'Etat Mons, Av. Maistriau 19, B-7000 Mons, Belgium
<sup>3</sup> Physics Laboratory, University of Athens, Solonos Str. 104, GR-10680 Athens, Greece
 <sup>4</sup>Department of Physics, University of Bergen, Allégaten 55, NO-5007 Bergen, Norway
 <sup>5</sup>Dipartimento di Fisica, Università di Bologna and INFN, Via Irnerio 46, IT-40126 Bologna, Italy
<sup>6</sup>Centro Brasileiro de Pesquisas Físicas, rua Xavier Sigaud 150, BR-22290 Rio de Janeiro, Brazil
 and Depto. de Física, Pont. Univ. Católica, C.P. 38071 BR-22453 Rio de Janeiro, Brazil
 and Inst. de Física, Univ. Estadual do Rio de Janeiro, rua São Francisco Xavier 524, Rio de Janeiro, Brazil
<sup>7</sup>Comenius University, Faculty of Mathematics and Physics, Mlynska Dolina, SK-84215 Bratislava, Slovakia
 <sup>8</sup>Collège de France, Lab. de Physique Corpusculaire, IN2P3-CNRS, FR-75231 Paris Cedex 05, France
<sup>9</sup>CERN, CH-1211 Geneva 23, Switzerland
<sup>10</sup>Institut de Recherches Subatomiques, IN2P3 - CNRS/ULP - BP20, FR-67037 Strasbourg Cedex, France
^{11}\,\mathrm{Now} at DESY-Zeuthen, Platanenallee 6, D-15735 Zeuthen, Germany
<sup>12</sup>Institute of Nuclear Physics, N.C.S.R. Demokritos, P.O. Box 60228, GR-15310 Athens, Greece
<sup>13</sup>FZU, Inst. of Phys. of the C.A.S. High Energy Physics Division, Na Slovance 2, CZ-180 40, Praha 8, Czech Republic
<sup>14</sup>Dipartimento di Fisica, Università di Genova and INFN, Via Dodecaneso 33, IT-16146 Genova, Italy
<sup>15</sup>Institut des Sciences Nucléaires, IN2P3-CNRS, Université de Grenoble 1, FR-38026 Grenoble Cedex, France
^{16}\,\mathrm{Helsinki}Institute of Physics, HIP, P.O. Box 9, FI-00014 Helsinki, Finland
<sup>17</sup> Joint Institute for Nuclear Research, Dubna, Head Post Office, P.O. Box 79, RU-101 000 Moscow, Russian Federation
<sup>18</sup>Institut für Experimentelle Kernphysik, Universität Karlsruhe, Postfach 6980, DE-76128 Karlsruhe, Germany
<sup>19</sup>Institute of Nuclear Physics and University of Mining and Metalurgy, Ul. Kawiory 26a, PL-30055 Krakow, Poland
<sup>20</sup> Université de Paris-Sud, Lab. de l'Accélérateur Linéaire, IN2P3-CNRS, Bât. 200, FR-91405 Orsay Cedex, France
^{21}\mathrm{School} of Physics and Chemistry, University of Lancaster, Lancaster LA1 4YB, UK
<sup>22</sup>LIP, IST, FCUL - Av. Elias Garcia, 14-1°, PT-1000 Lisboa Codex, Portugal
<sup>23</sup> Department of Physics, University of Liverpool, P.O. Box 147, Liverpool L69 3BX, UK
<sup>24</sup>LPNHE, IN2P3-CNRS, Univ. Paris VI et VII, Tour 33 (RdC), 4 place Jussieu, FR-75252 Paris Cedex 05, France
<sup>25</sup>Department of Physics, University of Lund, Sölvegatan 14, SE-223 63 Lund, Sweden
<sup>26</sup> Université Claude Bernard de Lyon, IPNL, IN2P3-CNRS, FR-69622 Villeurbanne Cedex, France
<sup>27</sup>Univ. d'Aix - Marseille II - CPP, IN2P3-CNRS, FR-13288 Marseille Cedex 09, France
<sup>28</sup> Dipartimento di Fisica, Università di Milano and INFN-MILANO, Via Celoria 16, IT-20133 Milan, Italy
<sup>29</sup>Dipartimento di Fisica, Univ. di Milano-Bicocca and INFN-MILANO, Piazza delle Scienze 2, IT-20126 Milan, Italy
<sup>30</sup>Niels Bohr Institute, Blegdamsvej 17, DK-2100 Copenhagen Ø, Denmark
<sup>31</sup>IPNP of MFF, Charles Univ., Areal MFF, V Holesovickach 2, CZ-180 00, Praha 8, Czech Republic
^{32}\,\mathrm{NIKHEF},\ \mathrm{Postbus}\ 41882,\ \mathrm{NL-1009}\ \mathrm{DB}\ \mathrm{Amsterdam},\ \mathrm{The}\ \mathrm{Netherlands}
<sup>33</sup> National Technical University, Physics Department, Zografou Campus, GR-15773 Athens, Greece
^{34}\mathrm{Physics} Department, University of Oslo, Blindern, NO-1000 Oslo3, Norway
<sup>35</sup>Dpto. Fisica, Univ. Oviedo, Avda. Calvo Sotelo s/n, ES-33007 Oviedo, Spain
<sup>36</sup>Department of Physics, University of Oxford, Keble Road, Oxford OX1 3RH, UK
<sup>37</sup>Dipartimento di Fisica, Università di Padova and INFN, Via Marzolo 8, IT-35131 Padua, Italy
<sup>38</sup>Rutherford Appleton Laboratory, Chilton, Didcot OX11 OQX, UK
<sup>39</sup>Dipartimento di Fisica, Università di Roma II and INFN, Tor Vergata, IT-00173 Rome, Italy
<sup>40</sup>Dipartimento di Fisica, Università di Roma III and INFN, Via della Vasca Navale 84, IT-00146 Rome, Italy
<sup>41</sup>DAPNIA/Service de Physique des Particules, CEA-Saclay, FR-91191 Gif-sur-Yvette Cedex, France
<sup>42</sup>Instituto de Fisica de Cantabria (CSIC-UC), Avda. los Castros s/n, ES-39006 Santander, Spain
<sup>43</sup>Dipartimento di Fisica, Università degli Studi di Roma La Sapienza, Piazzale Aldo Moro 2, IT-00185 Rome, Italy
<sup>44</sup>Inst. for High Energy Physics, Serpukov P.O. Box 35, Protvino, (Moscow Region), Russian Federation
<sup>45</sup>J. Stefan Institute, Jamova 39, SI-1000 Ljubljana, Slovenia and Laboratory for Astroparticle Physics,
 Nova Gorica Polytechnic, Kostanjeviska 16a, SI-5000 Nova Gorica, Slovenia,
 and Department of Physics, University of Ljubljana, SI-1000 Ljubljana, Slovenia
^{46}\mathrm{Fysikum},\,\mathrm{Stockholm} University, Box 6730, SE-113 85 Stockholm, Sweden
<sup>47</sup>Dipartimento di Fisica Sperimentale, Università di Torino and INFN, Via P. Giuria 1, IT-10125 Turin, Italy
<sup>48</sup>Dipartimento di Fisica, Università di Trieste and INFN, Via A. Valerio 2, IT-34127 Trieste, Italy
 and Istituto di Fisica, Università di Udine, IT-33100 Udine, Italy
<sup>49</sup>Univ. Federal do Rio de Janeiro, C.P. 68528 Cidade Univ., Ilha do Fundão BR-21945-970 Rio de Janeiro, Brazil
<sup>50</sup>Department of Radiation Sciences, University of Uppsala, P.O. Box 535, SE-751 21 Uppsala, Sweden
<sup>51</sup>IFIC, Valencia-CSIC, and D.F.A.M.N., U. de Valencia, Avda. Dr. Moliner 50, ES-46100 Burjassot (Valencia), Spain
```

⁵²Institut für Hochenergiephysik, Österr. Akad. d. Wissensch., Nikolsdorfergasse 18, AT-1050 Vienna, Austria

⁵³Inst. Nuclear Studies and University of Warsaw, Ul. Hoza 69, PL-00681 Warsaw, Poland
⁵⁴Fachbereich Physik, University of Wuppertal, Postfach 100 127, DE-42097 Wuppertal, Germany

1 Introduction

Detailed studies of the two-particle Bose-Einstein correlations (BEC) in Z^0 hadronic decays in e^+e^- annihilation allow the determination of the shape of the source of bosons, which gives the possibility to analyse the spatial and temporal characteristics of the hadronisation region. These studies are of considerable interest mainly due to the recent predictions of possible influence of BEC on the measured value of the W boson mass in e^+e^- annihilation [1,2]. Estimates of the strength of this effect have been made using the Monte Carlo particle generator JETSET [3], involving a simple algorithm for the two-particle BEC simulation which uses a correlation function in terms of the invariant four-momentum difference of identical partons, Q. This algorithm is known to reproduce well basic features of BEC in experimental data, like the shape of the correlation function in terms of Q [4] and the shift of the ρ^0 mass [5], but it does not describe other related effects, like the higher order correlations [6], neither it reproduces its own input parameters in a wide range [7]. More detailed tests are necessary in order to establish the extent of applicability of the mentioned algorithm and the reliability of its predictions.

In the two-jet hadronic decays $Z^0 \to q\bar{q}$, the comparison between the transverse and longitudinal radii of the BEC (with respect to the initial parton direction of motion) can test the string model prediction [8] that the transverse correlation length is considerably smaller than the longitudinal one.

Until recently, studies of the identical-boson correlations in e^+e^- annihilation process at LEP energies have concentrated on the shape of the two-particle correlation function in terms of Q [4]. At lower energies, several collaborations have studied Bose-Einstein correlations using two-dimensional distributions of components of Q [9]. Multidimensional analyses of the BEC are now being made by the LEP experiments as well. Studies performed by the L3 [10] experiment and preliminary results by DELPHI [11] and OPAL [12] at LEP1 energies indicate that the transverse size of the boson source in e^+e^- annihilation is smaller than the longitudinal one.

Here, the two-dimensional analysis of BEC in Z^0 hadronic decays is presented, using DELPHI data collected in the 1992–1995 running periods. Two-particle correlations are studied in terms of different components of the four-momentum difference. Results are compared to those obtained from the analysis of events generated by JETSET.

2 Correlation function definition

The correlation function, C_2 , of two identical bosons is defined as [13]

$$C_2(p_1, p_2) = \frac{P(p_1, p_2)}{P(p_1)P(p_2)},$$
 (1)

where p_1 and p_2 are the four-momenta of the two particles, $P(p_1, p_2)$ is the two-particle probability density and $P(p_1)$ and $P(p_2)$ represent single-particle probability densities. The invariant four-momentum difference Q is defined as

$$Q = \sqrt{(E_1 - E_2)^2 - (\vec{p_1} - \vec{p_2})^2} , \qquad (2)$$

where $\vec{p_1}$ and $\vec{p_2}$ are the momenta of the two particles, and E_1 , E_2 are their energies. As long as bosons, which are subject to BEC, have similar momenta, one would expect to observe an enhanced production of pairs with low values of Q as compared to the non-correlated case.

The most commonly used [13] parametrization of C_2 is:

$$C_2(Q) = n(1 + \lambda e^{-R^2 Q^2}) , (3)$$

where the parameter λ is interpreted as the strength of the correlation, and R as the size of the source of bosons, or the correlation radius. n is the overall normalisation.

In expression (3), R corresponds to an average over the spatial and temporal source dimensions. To probe the actual shape of a boson source, Bose-Einstein correlations must be studied in terms of the various components of the three-momentum difference $\vec{Q} = \vec{p_1} - \vec{p_2}$ in a chosen coordinate system.

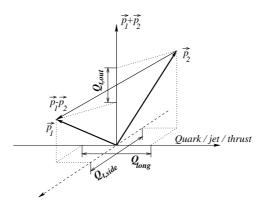


Figure 1: The Longitudinal Centre-of-Mass System is defined, for each pair of particles, as the system in which the sum of the two particles' momenta is perpendicular to a selected reference axis. The reference axis has to be a physical axis of the process.

For this purpose, the Longitudinal Centre-of-Mass System [8,14] (LCMS) is often used. The LCMS is defined for each pair of particles as the system in which the sum of the two particles' momenta is perpendicular to a selected reference axis (see Fig. 1). The reference axis has to be a physical axis of the process: for example, in e^+e^- annihilation it can be the direction of a primary parton, or of the corresponding jet. In this analysis, the thrust axis was chosen as the reference (see Section 4). In such a system, \vec{Q} is decomposed into the following components: Q_{long} , parallel to the thrust axis; $Q_{t,out}$, collinear with the sum of the two particles' momenta, and the complementary $Q_{t,side}$, perpendicular to both Q_{long} and $Q_{t,out}$. This system is convenient for calculations and interpretations. The projection of the momentum sum of the two particles is non-zero only in the "t, out" direction. The spatial dimensions of the source effect all components of Q. However the energy difference and hence the temporal dimension of the source, couples only to the $Q_{t,out}$ component. If the string model is considered, the longitudinal direction of the LCMS has to be aligned with the direction of motion of the initial partons, so that the system itself will be the local rest frame of a string.

By analogy with Eq.(3), the three-dimensional correlation function in LCMS can be parametrized as:

$$C_2(Q_{t,out}, Q_{t,side}, Q_{long}) = n(1 + \lambda e^{-Q_{t,out}^2 R_{t,out}^2 - Q_{t,side}^2 R_{t,side}^2 - Q_{long}^2 R_{long}^2}) . \tag{4}$$

In this analysis, the two-dimensional projection of the LCMS is used, with longitudinal component $Q_{\parallel} \equiv Q_{long}$ and perpendicular component $Q_{\perp} = \sqrt{Q_{t,out}^2 + Q_{t,side}^2}$. The parametrization of C_2 in the two-dimensional case is chosen here as:

$$C_2(Q_{\perp}, Q_{\parallel}) = n(1 + \lambda e^{-Q_{\perp}^2 R_{\perp}^2 - Q_{\parallel}^2 R_{\parallel}^2}).$$
 (5)

3 Data selection

Data collected by the DELPHI detector [15] in 1992–1995 at centre-of-mass energies around $\sqrt{s} = 91.2$ GeV were used.

Only charged particles in hadronic events were considered in the analysis [15]. The tracks were taken into account if their impact parameter was below 1 cm in the transverse plane and below 5 cm along the beam axis (to reduce contributions from long-living resonance decays), the measured track length was above 50 cm, the momentum p was in the range of 0.1 GeV/c < p <50 GeV/c and the polar angle between 25° and 155°. All particles were assumed to be pions.

Hadronic events were selected by requiring that: (a) they contained at least 5 charged particles with momentum above 0.2 GeV/c; (b) the total energy of all charged particles exceeded 15 GeV; (c) each hemisphere with respect to the sphericity axis contained a total energy of charged particles larger than 3 GeV; (d) the polar angle of the sphericity axis was between 40° and 140°, so that the events are well contained inside the TPC.

In this analysis two-jet events were selected in order to compare the result with the theoretical prediction [8]. These events are also convenient because the procedures of preparing the reference sample (see Section 4) and the definition of LCMS are easier to apply and to understand in this case. Since the thrust axis of the two-jet events is well aligned with the direction of motion of the initial partons, its direction can be selected as the physical axis of the hadronization process, and the possible influence of hard gluon radiation can be neglected. The two-jet event selection was done using the LUCLUS [3] clustering algorithm (with parameter $d_{join} = 8 \text{ GeV}/c$), requiring that the thrust value be more than 0.95, and, that the jet acollinearity shall not exceed 5°. A total of about 810 000 events satisfied these criteria.

To purify the reference sample and to reduce the background, additional selection criteria were applied for each pair of particles. To stay away from the two-particle phase-space limits, where kinematic correlations are significant, a pair of tracks was selected for the analysis, if both particles had momenta below 5 GeV/c. To exclude the partially overlapping tracks which can be poorly reconstructed, the angle between tracks was required to exceed 2° . To reduce the correlations caused by the local transverse momentum compensation, pairs were rejected if the angle between tracks in a plane, transverse to the thrust axis, was more than 120° . In addition, to reduce the contribution from resonance decays and to eliminate the region where the Coulomb correction is substantial, pairs were rejected if their Q was less than 0.06 GeV.

4 Correlation function measurement

The measurement of the correlation function (1) in the two-dimensional LCMS requires accumulation of the double-differential distributions $d^2N^{\pm\pm}/dQ_{\perp}\,dQ_{\parallel}$, where $N^{\pm\pm}$ is the number of like-sign pairs. All the data were corrected for detector effects. Events generated with the JETSET 7.3 PS model with DELPHI tuning [16] were used to estimate the acceptance corrections and to account for effects arising from the limited detector resolution. The selected events were passed through the DELSIM [17] detector simulation and the same selection criteria were used as for real data. Correction coefficients $c(Q_{\perp},Q_{\parallel})$ were calculated as the ratios of distributions at the generation level (JETSET only) to

those at the reconstruction level (JETSET+DELSIM):

$$c(Q_{\perp}, Q_{\parallel}) = \frac{\left(\frac{d^2 N^{\pm \pm}}{dQ_{\perp} dQ_{\parallel}}\right)_{gen}}{\left(\frac{d^2 N^{\pm \pm}}{dQ_{\perp} dQ_{\parallel}}\right)_{rec}}, \tag{6}$$

where indices "gen" and "rec" refer to the generation and reconstruction level respectively. The two-particle correlation function definition in Eq.(1) requires the knowledge of the product of the single-particle probability densities, $P(p_1)P(p_2)$. Due to the phase space limitations, it is difficult to construct this product. Therefore it is often replaced by $P_0(p_1, p_2)$, which is equal to $P(p_1)P(p_2)$ in a hypothetical case of no correlations. Technically this means that one has to construct an artificial reference sample of particles which are not subject to Bose-Einstein correlations, but obey the same kinematics as a regular event. Several techniques for obtaining a reference sample can be considered, like using the unlike-sign particle combinations, Monte Carlo simulated events without the BEC effect, or the event-mixing technique. It has been established [9] that the latter is the most reliable method. To construct the mixed reference sample, all events are rotated to a new coordinate system, which has the z axis along the thrust axis. The sample is then obtained by combining a particle from one event randomly with a like-charge particle from another.

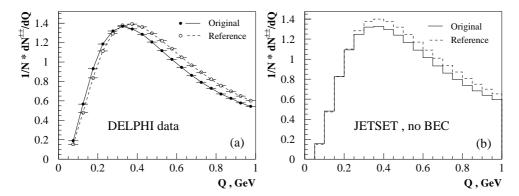


Figure 2: Comparison of the original Q distributions of like-charge particle pairs, and the reference ones obtained by the mixing procedure: (a) in DELPHI data (data points are connected with lines for clarity) and (b) in JETSET generated events without BEC. All distributions are normalized by the total number of selected events, N.

The mixed reference sample is prepared using the same set of hadronic events as for the real data. Within the applied selection criteria, the mixed sample does not contain BEC and satisfies most of the basic requirements for the reference sample [9]. It has no additional dynamical correlations, like those coming from the K^0 and ρ^0 decays in the case of unlike-charge reference sample. Since only two-jet events are used, and the detector corrections are applied, the mixed sample contains the correlation due to the jet structure of events. Correlations due to energy-momentum conservation are also included, since the pairs close to the phase-space limits are removed (see Section 3). However, the mixing procedure does not conserve energy and momentum in general, affects the normalisation, and destroys not only the Bose-Einstein correlation but some other kinds of correlations, like those coming from the local transverse momentum compensation. Figure 2 shows the effect of the mixing on the original Q distributions in detector-corrected DELPHI data, which contain physical BEC, and JETSET generated events without BEC simulation. Enhancement with respect to the reference distribution in the region of Q < 0.25 GeV is

readily seen in data, manifesting the presence of BEC. In the case of the BEC-free Monte Carlo events (Figure 2(b)), no such enhancement can be observed, with the original and the reference distributions being identical at small Q values. This illustrates the reliability of the mixing technique.

From Figure 2(b) one can see the unwanted feature of the mixing procedure at Q > 0.25 GeV: the reference sample distribution deviates from the original one. This difference however is not essential for the analysis, since the region of genuine two-particle BEC lies below that value [4]. To correct for this effect, the measured two-particle correlation function $C_2(Q)$ is calculated as the double-ratio:

$$C_2(Q_\perp, Q_\parallel) = \frac{r_{data}(Q_\perp, Q_\parallel)}{r_{noBE}(Q_\perp, Q_\parallel)} , \qquad (7)$$

where

$$r_{data}(Q_{\perp}, Q_{\parallel}) = \frac{\left(\frac{d^2 N^{\pm \pm}}{dQ_{\perp} dQ_{\parallel}}\right)_{data}}{\left(\frac{d^2 N^{\pm \pm}}{dQ_{\perp} dQ_{\parallel}}\right)_{data,mix}} \quad \text{and} \quad r_{noBE}(Q_{\perp}, Q_{\parallel}) = \frac{\left(\frac{d^2 N^{\pm \pm}}{dQ_{\perp} dQ_{\parallel}}\right)_{noBE}}{\left(\frac{d^2 N^{\pm \pm}}{dQ_{\perp} dQ_{\parallel}}\right)_{noBE,mix}} . \tag{8}$$

Here $(d^2N^{\pm\pm}/dQ_{\perp} dQ_{\parallel})_{data}$ is the Q-distribution of the pion pairs with the same charge in real data, while the subscript "data, mix" denotes the same quantity but for pairs from the reference sample. The indices "noBE" and "noBE, mix" refer to analogous quantities in absence of BEC obtained from the JETSET sample without BEC.

The reference sample $(d^2N^{\pm\pm}/dQ)_{data,mix}$ is corrected for the detector effects using a correction coefficient similar to (6):

$$c_{mix}(Q_{\perp}, Q_{\parallel}) = \frac{\left(\frac{d^2 N^{\pm \pm}}{dQ_{\perp} dQ_{\parallel}}\right)_{gen, mix}}{\left(\frac{d^2 N^{\pm \pm}}{dQ_{\perp} dQ_{\parallel}}\right)_{rec, mix}}, \tag{9}$$

where "mix" denotes the mixed samples. The final, corrected, correlation function is then evaluated from Eq. (7) as:

$$C_2(Q_{\perp}, Q_{\parallel}) = \frac{r_{data}(Q_{\perp}, Q_{\parallel})}{r_{noBE}(Q_{\perp}, Q_{\parallel})} \frac{c(Q_{\perp}, Q_{\parallel})}{c_{mix}(Q_{\perp}, Q_{\parallel})} . \tag{10}$$

5 Results and discussion

The correlation function (10) as measured from the DELPHI data is shown in Fig. 3. BEC manifest themselves as the enhancement of $C_2(Q_{\perp}, Q_{\parallel})$ at low values of the Q components.

The quantitative evaluation of the two-dimensional correlation function parameters was made by fitting the parametrization (5) to the measured correlation function $C_2(Q_\perp,Q_\parallel)$. The fit has been performed in the enhancement region of $|Q_\parallel| < 0.8 \text{ GeV}$ and $0 \text{ GeV} < Q_\perp < 0.6 \text{ GeV}$. Variation of the fit parameters as a function of the selected fit region contributes to the systematic uncertainty of the analysis. To estimate this contribution, the maximal value of $|Q_\parallel|$ was varied in the range from 0.6 GeV to 1.1 GeV, and the one of Q_\perp – from 0.6 GeV to 1 GeV. Other sources of systematic uncertainties were evaluated varying the selection criteria. The biggest uncertainty comes from varying the minimal thrust value requirement in the range between 0.93 and 0.97. The total systematic error was evaluated by adding all the contributions in quadrature.

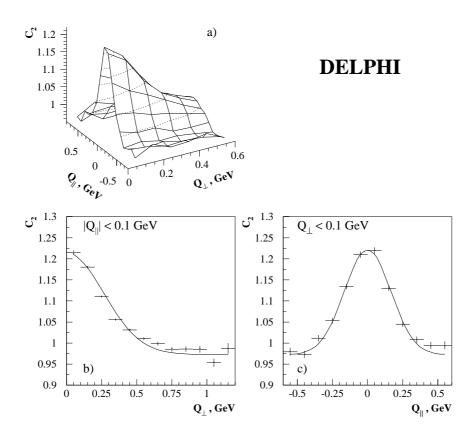


Figure 3: Two-dimensional correlation function, $C_2(Q_{\parallel}, Q_{\perp})$ (a), as measured by DELPHI in hadronic decays of Z^0 . Its transverse (b) and longitudinal (c) slices at the peak are shown together with the fit to the Eq.(5).

The following values for the correlation radius components were obtained:

$$R_{\perp} = 0.53 \pm 0.02 \pm 0.07 \text{ fm} ,$$

 $R_{\parallel} = 0.85 \pm 0.02 \pm 0.07 \text{ fm} ,$ (11)

where the first error is statistical, and the second is the systematic uncertainty. The correlation strength is found to be $\lambda=0.261\pm0.007\pm0.010$, and it is slightly correlated (about 30%) with the radii. The χ^2 of the fit is 96 for 92 degrees of freedom. The ratio of the transverse and longitudinal radii from Eq.(11) is $R_{\perp}/R_{\parallel}=0.62\pm0.10$. This ratio can be obtained as the result of a direct fit, using R_{\perp}/R_{\parallel} as a parameter, and R_{\parallel} as the complementary one. The correlation between the radii proves to be small (around 10%), and the fit leads to the value of R_{\parallel} identical with that of (11), and for the ratio

$$R_{\perp}/R_{\parallel} = 0.62 \pm 0.02 \pm 0.05$$
 (12)

The values obtained are in qualitative agreement with the theoretical prediction of [8], according to which the longitudinal correlation length in $Z^0 \to q\bar{q}$ hadronic decay has to be larger than the transverse one, if the string fragmentation model is used.

In the JETSET generator, BEC is simulated by changing the final state particle momenta so that the Gaussian distribution of Eq.(3) is reproduced [3]. The procedure is

performed in terms of Q, not resolving it into components, hence R_{\perp} and R_{\parallel} ought to be similar in the JETSET generated events. Indeed, the two-dimensional fit to the correlation function evaluated from the JETSET generated decays of Z^0 gives a ratio of R_{\perp}/R_{\parallel} between 0.9 and 1.1, depending on the generator tuning. This is very different from the ratio of (12) and reflects the fact that the BEC implementation in JETSET is not appropriate for the multidimensional description of the correlation.

An elongation of the pion source was also observed by the L3 [10] and OPAL [12] collaborations at LEP1. L3 collaboration used all the hadronic events in the analysis, without applying additional selection criteria neither for two-jet events, nor for pairs of tracks. The contribution from the correlations between particles produced in gluon jets and possibly between the two strings is expected to lead to a more spherical source shape and to a bigger value of the ratio of the radii, close to unity. The ratio measured by L3 $R_{t,side}/R_{long} = 0.81 \pm 0.02^{+0.03}_{-0.19}$ is bigger then the R_{\perp}/R_{\parallel} reported in this work, which confirms these expectations. The OPAL Collaboration used the unlike-charge reference sample in their analysis of two-jet events, obtaining the ratio of radii $R_{\perp}/R_{\parallel} = 0.77 \pm 0.02 \pm 0.07$.

The measurement of the shape of the BEC presented here makes use of the LCMS system to obtain a clear interpretation of the observed difference between transverse and longitudinal correlation radii. Together with analogous measurements done by other LEP experiments, it represents an improvement in BEC studies compared to previous studies at lower energies [9], which used the laboratory system. While, the TASSO and MARK-II collaborations, barely hinted at the possibility of the pion source in the process $e^+e^- \to hadrons$ being elliptical, this new result provides clear evidence for the elongation of the source. The results have implications for the modelling of hadronic final states performed by event generators.

6 Summary

Two-dimensional analysis of the Bose-Einstein effect using the 1992–1995 DELPHI data confirms the prediction that the longitudinal correlation length, R_{\parallel} , in $Z^0 \to q\bar{q}$ decay is bigger than the transverse one, R_{\perp} , if the bosons produced in the string fragmentation are subject to Bose-Einstein correlations during the hadronization process. The measured values are:

$$R_{\perp} = 0.53 \pm 0.08 \ \mathrm{fm}$$
 , $\, \mathrm{R}_{\parallel} = 0.85 \pm 0.08 \ \mathrm{fm}$.

The measured ratio of the radii components is $R_{\perp}/R_{\parallel} = 0.62 \pm 0.06$, which is consistent with qualitative predictions [8]. These results cannot be reproduced by the JETSET generator because this generator includes only a simplified algorithm for the BEC simulation, which does not distinguish between the directional components of the correlation radius.

Acknowledgements

We are greatly indebted to our technical collaborators, to the members of the CERN-SL Division for the excellent performance of the LEP collider, and to the funding agencies for their support in building and operating the DELPHI detector.

We acknowledge in particular the support of

Austrian Federal Ministry of Science and Traffics, GZ 616.364/2-III/2a/98,

FNRS-FWO, Belgium,

FINEP, CNPq, CAPES, FUJB and FAPERJ, Brazil,

Czech Ministry of Industry and Trade, GA CR 202/96/0450 and GA AVCR A1010521, Danish Natural Research Council,

Commission of the European Communities (DG XII),

Direction des Sciences de la Matière, CEA, France,

Bundesministerium für Bildung, Wissenschaft, Forschung und Technologie, Germany,

General Secretariat for Research and Technology, Greece,

National Science Foundation (NWO) and Foundation for Research on Matter (FOM), The Netherlands,

Norwegian Research Council,

State Committee for Scientific Research, Poland, 2P03B06015, 2P03B1116 and SPUB/P03/178/98,

JNICT-Junta Nacional de Investigação Científica e Tecnológica, Portugal,

Vedecka grantova agentura MS SR, Slovakia, Nr. 95/5195/134,

Ministry of Science and Technology of the Republic of Slovenia,

CICYT, Spain, AEN96-1661 and AEN96-1681,

The Swedish Natural Science Research Council,

Particle Physics and Astronomy Research Council, UK,

Department of Energy, USA, DE-FG02-94ER40817.

References

- [1] L. Lönnblad and T. Sjöstrand, Phys. Lett. B **351**, 293 (1995).
- [2] V. Kartvelishvili, R. Kvatadze and R. Møller, Phys. Lett. B 408, 331 (1997).
- [3] T. Sjöstrand, Comp. Phys. Comm. 28, 229 (1983);
 T. Sjöstrand, Pythia 5.6 and Jetset 7.3: Physics and Manual, CERN-TH.6488/92 (1992).
- [4] OPAL Coll., P. D. Acton et al., Phys. Lett. B 267, 143 (1991);
 DELPHI Coll., P. Abreu et al., Phys. Lett. B 286, 201 (1992);
 ALEPH Coll., D. Decamp et al., Z. Phys. C 54, 75 (1992);
 L3 Coll., "Measurement of Bose-Einstein Correlations for Both Charged and Neutral Pions from Z Decays at LEP", L3 Note 2272 (1998), submitted to ICHEP XXIX, Vancouver, 1998.
- [5] OPAL Coll., P.D. Acton et al., Z. Phys. C 56, 521 (1992).
- [6] DELPHI Coll., P. Abreu et al., Phys. Lett. B 355, 415 (1995).
- [7] R. Mureşan, O. Smirnova and B. Lörstad, Eur. Phys. J. C 6, 629 (1999).
- [8] B. Andersson and M. Ringnér, Nucl. Phys. B 513, 627 (1998);
 B. Andersson and M. Ringnér, Phys. Lett. B 421, 283 (1998).
- [9] TPC Coll., H. Aihara et al., Phys. Rev. D 31, 996 (1985);
 TASSO Coll., M. Althoff et al., Z. Phys. C 30, 35 (1986);
 Mark II Coll., I. Juricic et al., Phys. Rev. D 39, 1 (1989).
- [10] L3 Coll., M. Acciarri et al., Phys. Lett. B 458, 517 (1999).
- [11] B. Lörstad and O. Smirnova: "Transverse Mass Dependence of Bose-Einstein Correlation Radii in e⁺e⁻ Annihilation at LEP Energies": Proceedings of the 7th International Workshop on Multiparticle Production 'Correlations and Fluctuations', edited by R.C. Hwa et al., World Scientific, Singapore A57 p.42, 1997.
- [12] OPAL Coll., "Transverse and Longitudinal Bose-Einstein Correlations in Hadronic Z⁰ Decays", OPAL Note PN387 (1999), submitted to EPS-HEP 99, Tampere, 1999.
- [13] B. Lörstad, Int. J. Mod. Phys. A4 12, 2861 (1989).
- [14] T. Csörgő and S. Pratt, in "Proceedings of the Budapest Workshop on Relativistic Heavy Ion Physics at Present and Future Accelerators", edited by T. Csörgő et al., CRIP preprint KFKI-1991-28/A, p75, 1991.
- [15] DELPHI Coll., P. Aarnio et al., Nucl. Instrum. Methods A 303, 233 (1991);
 DELPHI Coll., P. Abreu et al., Nucl. Instrum. Methods A 378, 57 (1996).
- [16] DELPHI Coll., P. Abreu et al., Z. Phys. C 73, 11 (1996).
- [17] DELSIM Reference Manual, DELPHI Note 87-98 PROG 100 (1989), unpublished.